

Annual Performance Report 2020

Presentation to the Executive Board

SAVING LIVES **CHANGING** LIVES

Global context defined by COVID-19, conflict and climate change

124M

estimated number of people living in extreme poverty

270M

people acutely food insecure in 79 countries (82% more than in 2019)

In 2020

M08

people forcibly displaced by war, conflict or persecution

23M

people displaced annually due to climaterelated disasters

In 2021

34M people at risk of famine



WFP's response to COVID-19



Sustained ongoing operations



Scaled up assistance



Supported national systems

27,000

Health and humanitarian personnel transported to **68 countries**

500

staff deployed to fill **critical gaps**

16%

increase in **local purchases** from smallholders

8

Humanitarian Response Hubs

established for cargo movement during the pandemic

415

Organizations supported through WFP Common Services

1,510

Passenger flights

100

CSP activities across countries reported progress towards long-term **institutional** capacity outcomes

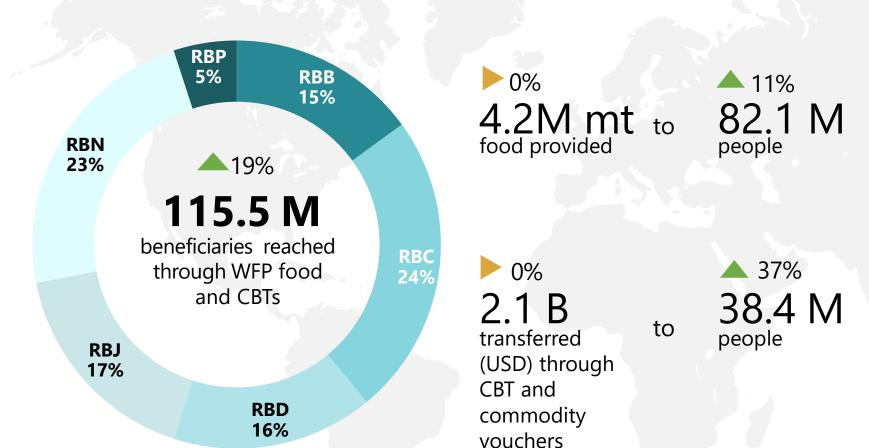
65

countries where governments' social protection schemes were supported

COVID-19

South-South fund established to implement activities with governments to respond to COVID-19

Record number of people assisted





4

- Beneficiaries assisted by food and CBT transfer modalities will not add to 115.5 million reached in total due to some beneficiaries receiving a combination of transfers in 2020
- WFP delivered 4.4M mt to Cooperating Partners (including Lebanon millers, ETCO and Zimbabwe service delivery) with 4.2M mt distributed to tier 1 beneficiaries in 2020

Programme performance by Strategic Objective

STRATEGIC OBJECTIVE		PERFORMANCE RATING		OUTCOME INDICATORS				
		2019	2020	Total indicators	Strong progress	Moderate progress	Weak progress	
1	END HUNGER BY PROTECTING ACCESS TO FOOD			39	33	4	2	
2	IMPROVE NUTRITION			33	30	2	1	
3	ACHIEVE FOOD SECURITY			22	15	3	4	
4	SUPPORT SDG IMPLEMENTATION			10	7	2	1	
5	PARTNER FOR SDG RESULTS			6	5	1	0	

Most-commonly applied indicators reveal important challenges

Food Consumption Score

Consumption-based Coping Strategy Index

Food Consumption Score- Nutrition (Iron)

Food Consumption Score – Nutrition (Vitamin A)

Two of the three food consumption scorenutrition indicators had weak performance in terms of diet quality.

Out of 26 countries that used these indicators, the targets for improving iron and vitamin A intake were not met in eight and nine countries, respectively.

Thus, 80% target was not achieved.

Management Performance

KPI 1: CSP Implementation

96%

Outputs

Under Implementation 96%

Outcomes

Under Implementation

60%

Outputs

Achieved / On-Track 66%

Outcomes

Achieved / On-Track

KPI 2: Emergency Preparedness and Response

88%

Corporate Alert System countries benefitted from advance financing

100%

Training areas met target number of trainings in emergency response

93%

Learning objectives were met across emergency response trainings

KPI 3: Management Performance Standards

The following functional areas met 2020 targets

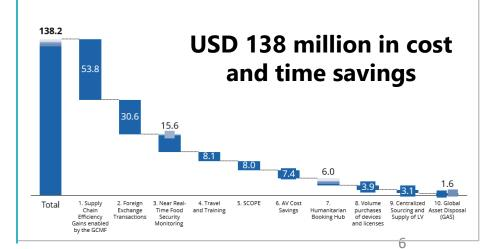
- Management
- Supply chain
- Budget and programming
- Finance
- Administration

- Human resources
- Security
- Information technology
- Donor relations, communications and reporting

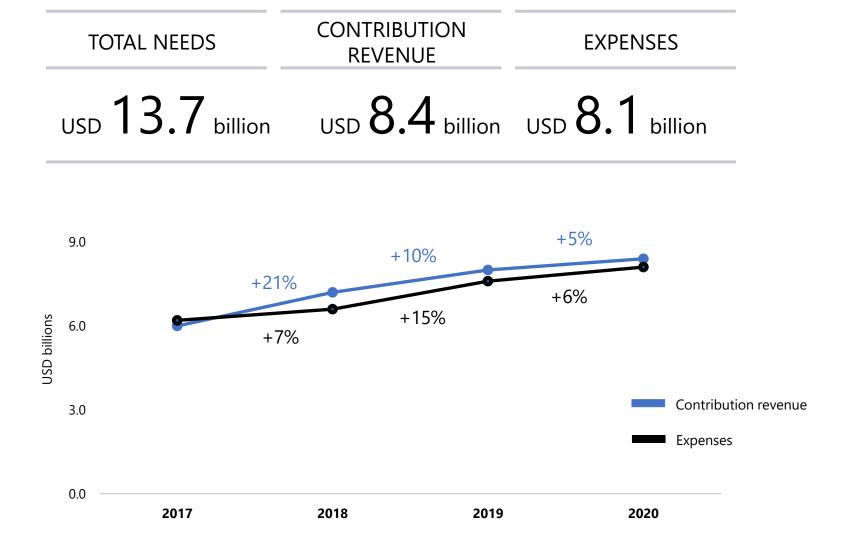
Critical Corporate Initiatives

	Critical Corporate Initiative	Initial Timeframe (years)	Budget approved in MP (2020)	Expenditu res (2020)
\checkmark	Integrated Road Map (COMPLETE)	1	-	0.2
PG BG	Workforce 2020	2	-	2.4
On-going	WFP 2030 Fund	2	-	4.2
ő	Cash and Digital Platform	2	-	8.7
Renewed	Systems Integration and IT-Enabled Efficiencies	1	11.0	6.6
Rei	United Nations reform	2	8.1	4.2
	Programme/partnership support	2	2.5	0.9
New	Private sector strategy	2	13.1	12.6
_	Workplace culture/ethics	2	5.0	1.6
	TOTAL	39.7	41.1	

Top Ten Efficiency Gains in 2020



Needs, contribution revenue, expenses



- Record contributions of USD 8.4 billion compared to USD 8 billion in 2019
- Upsurge reflects donors' confidence in WFP to address needs in challenging conditions
- Contributions came from 104 funding sources (government donors, private sector, United Nations, IFIs etc.) compared to 90 funding sources in 2019

