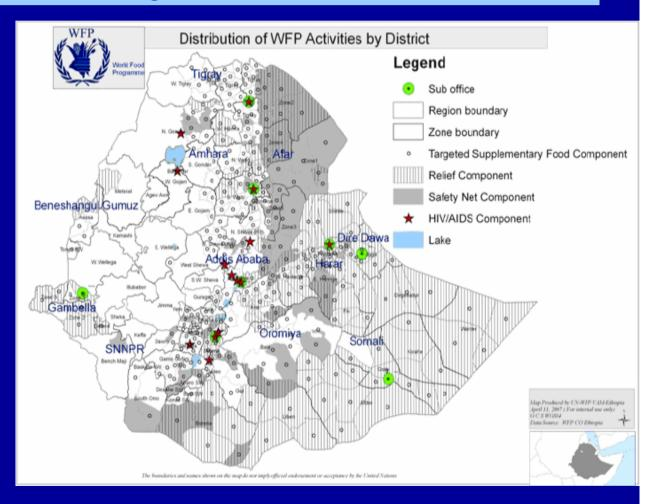
ETHIOPIA PROTRACTED RELIEF AND RECOVERY OPERATION 10665.0 Responding to Humanitarian Crisis and Building Resilience to Food Insecurity

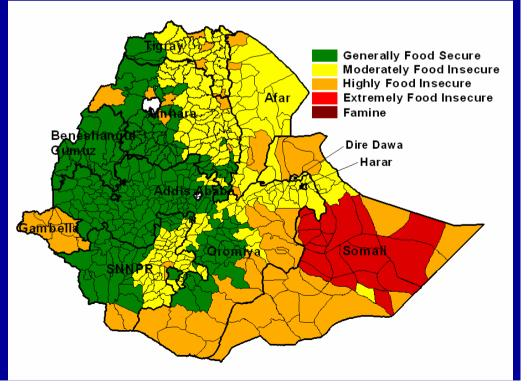
#### **Project overview:**

- avg of 3.7 million beneficiaries p.a.
- 959,300 mt
- US \$561.9 million



### **Background Information**

- population: 77 million 80% rural
- climate change, environmental degradation
- increasing reliance on markets
- population pressure
- low rural investment



### **Background Information**

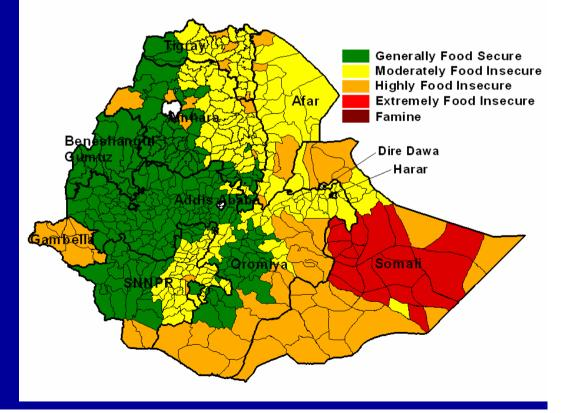
#### •rural poverty: 30 million (47.5% of rural population)

•38% underweight

•10.5% wasted

>1.3 million HIV/AIDS

•UN HDI: 170 out of 177

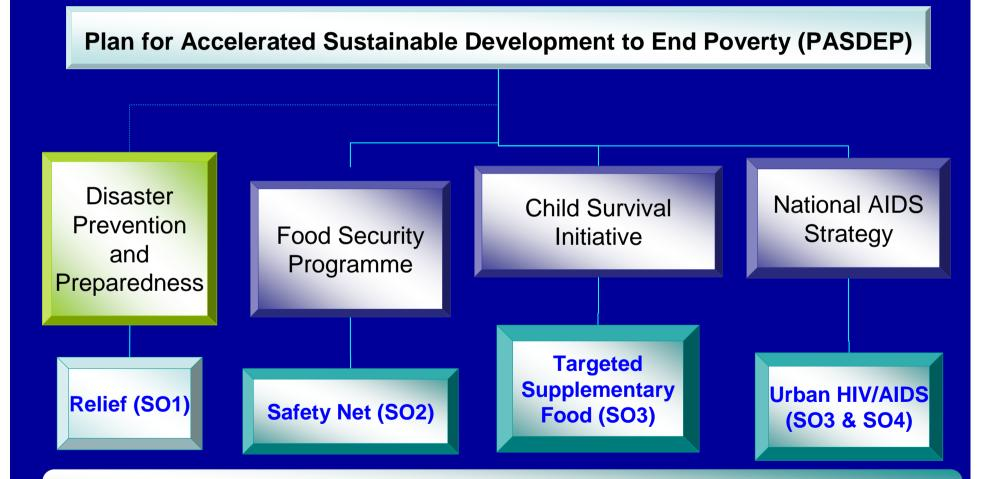


# **PRRO Objectives**

- reduce vulnerability to acute food insecurity
  - major risks and large-scale need
  - strong partnership
  - harmonisation
  - learning cycle, innovation

"One day to not need food aid..."

#### PRRO Objectives & GoE Strategy



Support to Capacity Development through UN Country Team (SO5)

## **Crisis and Resilience**

- Productive Safety Net Programme (PSNP)
  - 7.2 million beneficiaries
  - 6 months food gap and 3 months food ration
  - government procurement of food
  - community assets, protection



# **Crisis and Resilience**

- National Relief Response
  - -7 million vulnerable
  - declining since 2003
  - focus on capacity



# Nutrition and Health Crises

- Targeted Supplementary Food
  - 650,000 beneficiaries p.a.
  - joint programme with UNICEF
  - nutritious food, health and care practices
  - phase out to Health Service Extension
    Programme



# **Nutrition and Health Crises**

#### • Urban HIV/AIDS

- 160,000 beneficiaries p.a.
- complements drugs and therapy
- support to OVCs
- phase out to self-resilience



### **Summary of Resource Implications**

Beneficiaries				
Component	2008	2009	2010	
Safety Nets	2,390,000	2,420,000	2,460,000	
Relief	853,000	792,000	688,000	
TSF	737,000	663,000	597,000	
HIV/AIDS	155,000	164,000	164,000	
Total (excl TSF overlap)	3,796,000	3,734,000	3,634,000	

#### **Summary of Resource Implications**

METRIC TONNES					
Component	PRRO 10362	2008-2010	DIFF %		
Safety Nets	523,000	445,717	-15%		
Relief	652,000	259,203	-60%		
TSF	227,000	178,039	-22%		
HIV/AIDS	37,210	76,368	105%		
Total	1,439,210	959,327	-33%		

# Handover Strategy

- government capacity
- linkages to broader programmes
- partner agreement on phase out
- support to cash-based programming
- procurement and market development