# RESILIENCE AND ADAPTATION IN A CHANGING RISK ENVIRONMENT

World Food Programme Seminar Rome, 23 October, 2012

Robin Mearns
Practice Leader, Social Resilience, World Bank



#### WHY DO WE NEED A CULTURE OF RESILIENCE?

- In the past 30 years, disasters have killed over 2.3 million people
- Low-income countries account for only 9% of disasters but 48% of fatalities
- Drought across the Horn of Africa over 2008-2010 left 13.3 million people short of food
- Flooding in Pakistan in 2010 claimed almost 2,000 lives and caused \$10 bn in damages
- Half of the world's population now lives in cities, with expansion into flood- and storm-prone areas putting the poorest most at risk
- By 2050, the urban population exposed to storms and earthquakes alone could more than double to 1.5 billion



#### RESILIENCE IN WORLD BANK STRATEGIES

- Social Protection & Labor Strategy 2012-2022
- Africa regional strategy: 'Opportunity and Resilience'
- World Development Report 2014: 'Managing Risk'
- Global Facility for Disaster Reduction and Recovery & Sendai Dialogue
- Social Development Strategy: social inclusion, accountability, cohesion and resilience

#### WHAT IS SOCIAL RESILIENCE?

"The ability of societies or groups within society to cope with, recover from and reorganize in the face of shocks and stresses resulting from social, political, economic and environmental causes"

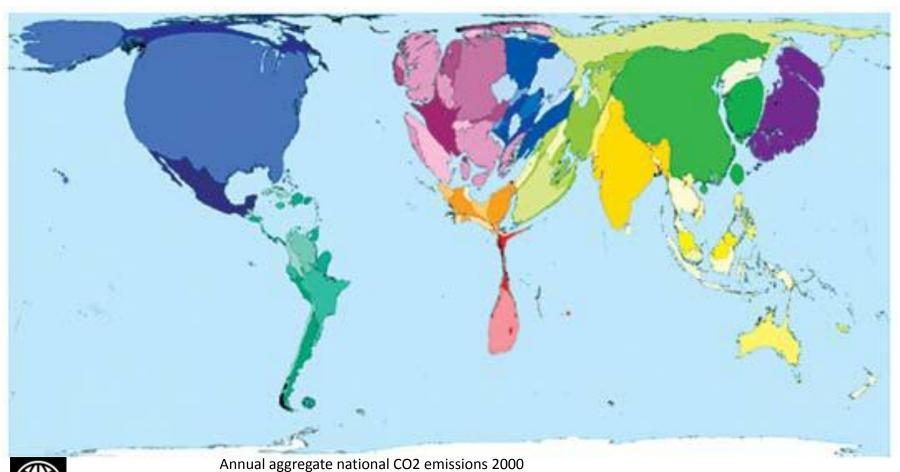


#### RESILIENCE TO WHAT AND FOR WHOM?

- The poor face interlocking vulnerabilities:
  - natural hazards
  - food, fuel and financial crises ('3F')
  - health-related shocks to family breadwinners
  - societal fragility and conflict
  - complex humanitarian emergencies
- Climate change acts as a 'threat multiplier'
- Poor people in developing countries bear the brunt of its impacts while contributing very little to its causes

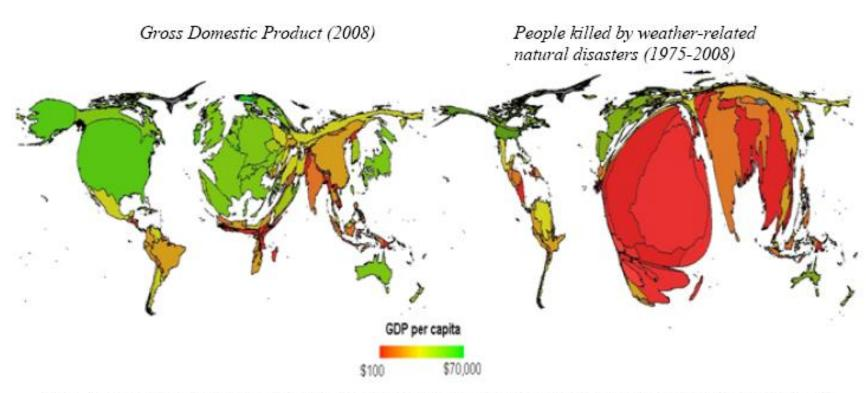


#### THE WORLD ACCORDING TO CARBON EMISSIONS



Annual aggregate national CO2 emissions 2000 Source: SASI Group (University of Sheffield) and Mark Newman (University of Michigan), 2006, cited in Global Humanitarian Forum (2009), *The Anatomy of a Silent Crisis* 

# THE LOWER THE GDP, THE MORE PEOPLE KILLED BY NATURAL DISASTERS

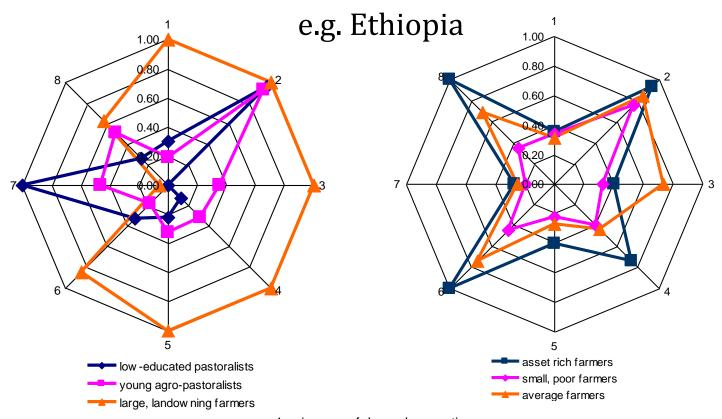


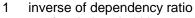
Note: Natural disasters cartogram is based on number deaths from hydrometeorological disasters (floods, droughts, cyclones and extreme temperatures) as recorded in EM-DAT. GDP data are from WDI.

Source: EM-DAT Disaster Database 2008; and World Development Indicators 2008.



#### **VULNERABILITY IS SOCIALLY DIFFERENTIATED**





- % of male headed hh
- 8 % of hh with migrated members
- 4 average years of education
- average acreage per hh
- Acreage cash + oil crops and trees
- 7 Livestock (in Tropical Livestock Units)
- 8 Mean asset score



#### WHAT'S NEW? HOW TO BUILD RESILIENCE?

 Less about doing new things, but doing more things and doing things differently

- Focus on properties of resilience
  - Diversity, less sensitive fall-back options
  - Social and institutional learning



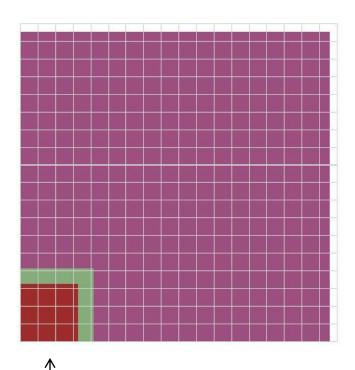
#### SOME ENTRY POINTS FOR ACTION

- Development policy lending, informed by poverty and social impact analysis (PSIA)
  - Mexico, Morocco, Mozambique, Vietnam
- Investment lending across multiple sectors
  - Social protection
  - Community driven development (CDD)
- Carbon finance
- Climate investment funds (esp. PPCR)



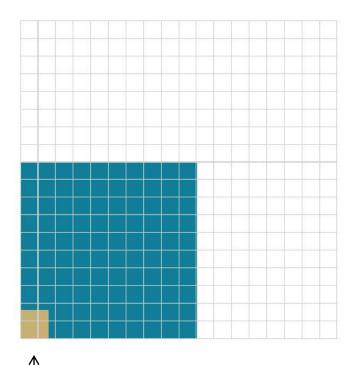
## INVESTING IN CLIMATE RESILIENCE THROUGH COMMUNITY DRIVEN DEVELOPMENT (CDD)

Total WB lending 2001-2011: \$308 b



CDD investment in climate resilience: \$17 b

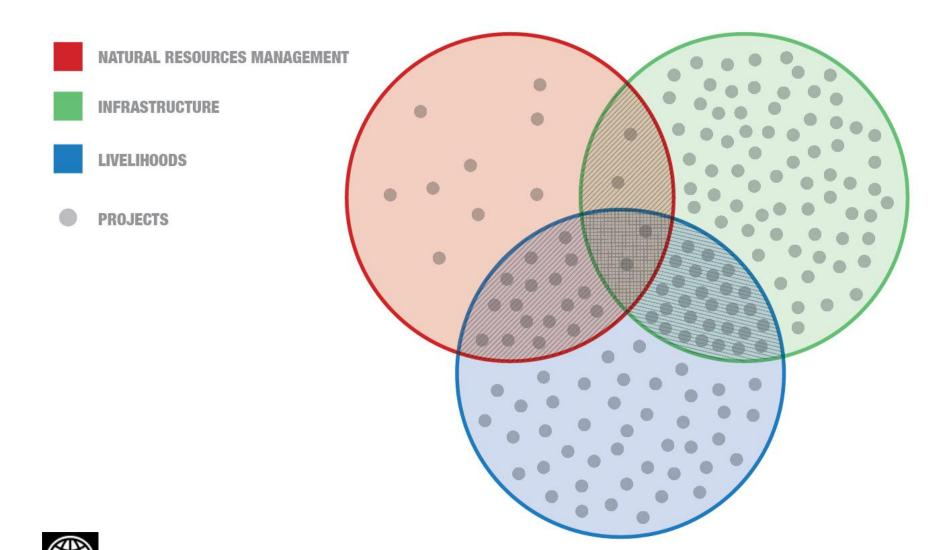
Amount needed <u>annually</u> to adapt to climate change: \$100 b



Total amount mobilized globally to date for CCA financing: \$2.5 b



### ENTRY POINTS FOR CDD AND CLIMATE RESILIENCE



#### **ACTIVITIES ALONG AN "ADAPTATION CONTINUUM"**

(AFTER MCGRAY ET AL)





### **CONCLUDING QUESTIONS**

- Resilience as applied to development is an evolving concept
- Most clearly understood in a DRR context?
- Wider application flows from recognition of the multiple, interlocking risks faced by the most vulnerable
- May deflect from other aspects of 'triple win' in climate-smart agriculture (e.g. carbon)?
- Measurement remains a challenge

