

Executive Board First Regular Session

Rome, 8-11 February 2010

COUNTRY PROGRAMMES

Agenda item 8

For approval on a no-objection basis



Distribution: GENERAL WFP/EB.1/2010/8
23 December 2009
ORIGINAL: ENGLISH

COUNTRY PROGRAMME GUATEMALA 200031 (2010–2014)

This document is printed in a limited number of copies. Executive Board documents are available on WFP's Website (http://www.wfp.org/eb).

NOTE TO THE EXECUTIVE BOARD

This document is submitted to the Executive Board for approval on a no-objection basis.

The Secretariat invites members of the Board who may have questions of a technical nature with regard to this document to contact the WFP staff focal points indicated below, preferably well in advance of the Board's meeting..

Director, Regional Bureau Panama City Mr P. Medrano tel.: 066513-2323

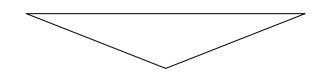
(Latin America and the Caribbean):

Liaison Officer: Ms S. Izzi tel.: 066513-2207

Should you have any questions regarding matters of dispatch of documentation for the Executive Board, please contact Ms I. Carpitella, Administrative Assistant, Conference Servicing Unit (tel.: 066513-2174).



EXECUTIVE SUMMARY



Guatemala ranks 122nd of 182 countries in the 2009 human development index. Its chronic undernutrition/stunting rate of 49 percent among children under 5 is the highest in Latin America and the Caribbean and among the highest in the world; 40 percent of children under 5 suffer from anaemia. Chronic undernutrition rates are 55 percent in rural areas and 69 percent among indigenous populations.

Guatemala faces recurrent natural disasters and has high food prices. Furthermore, the global economic crisis has resulted in reduced remittances, exports and foreign investment. Tourism revenues and access to credit have declined; unemployment and the Government's budget deficit have increased. The combination of these factors is pushing more people into hunger and poverty, in a context of large income disparities and the marginalization of indigenous populations.

The country programme will be implemented in provinces with the highest chronic undernutrition rates which are in the highlands and along the dry corridor: Alta Verapaz, Baja Verapaz, Quiché, El Progreso, Chiquimula, Jalapa, Jutiapa and Totonicapán.

The country programme is in line with: i) the United Nations Development Assistance Framework for 2010–2014, which focuses on food insecurity and chronic undernutrition; ii) government strategies for reducing chronic undernutrition and disaster preparedness; and iii) national agriculture and gender policies. The outcomes of this country programme will contribute to achieving Millennium Development Goals 1, 3, 4 and 7 and Strategic Objectives 3, 4 and 5 of the WFP Strategic Plan (2008–2011).

The aim of the country programme is to reduce chronic undernutrition and food insecurity among the most vulnerable people in targeted provinces. The objectives are to: i) reduce chronic undernutrition among children under 3; ii) rebuild and improve livelihoods for subsistence farmers affected by recurrent shocks by increasing agricultural production; iii) connect smallholder and low-income farmers with potential surpluses with markets to increase incomes and enhance food security; and iv) enhance government capacities to implement food-based assistance programmes, reduce micronutrient deficiencies, improve the nutrition of people living with HIV and enhance emergency preparedness and response.

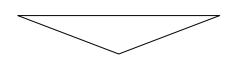
The programme was designed in consultation with government institutions and United Nations agencies; a workshop for all partners reviewed the functional and geographical priorities. The programme will build on partnerships with government institutions, United Nations agencies and other actors.

WFP aims to enhance capacities in the ministries and institutions involved in managing food-based programmes, with a focus on food security and livelihoods analysis, beneficiary targeting and performance monitoring. This will be critical for handing the country programme over to the Government.

This country programme is proposed for US\$19.5 million, based on an estimate of regular contributions and additional resources to be raised by the country office.



DRAFT DECISION*



The Board approves on a no-objection basis Country Programme Guatemala 200031 (2010–2014) (WFP/EB.1/2010/8), for which the food requirement is 21,160 mt, at a total cost to WFP of US\$16.9 million.

* This is a draft decision. For the final decision adopted by the Board, please refer to the Decisions and Recommendations document issued at the end of the session.



SITUATION ANALYSIS

1. Guatemala, ranks 122nd of 182 countries in the human development index and is a lower-middle-income country with a per capita gross domestic product (GDP) of US\$2,576 – but a Gini index of 55 places it among the most inequitable countries in the world. Half of the chronically undernourished children of Central America are in Guatemala^{2,3}. Its chronic undernutrition rate among children under 5 is 49 percent, the highest in Latin America and the Caribbean and among the highest worldwide, and the rate is even higher – 69 percent - in indigenous areas. Guatemala faces significant challenges in meeting Millennium Development Goal (MDG) 1.

- 2. Poverty affects 51 percent of the population; extreme poverty affects 15 percent.⁵ The most vulnerable groups are poor indigenous women, girls and boys living in the highlands and the dry corridor, a semi-arid zone characterized by drought, degraded soils and low yields. The food insecurity risk index⁶ classifies 2,951 of Guatemala's 22,792 communities 932,800 people as extremely or highly food-insecure.
- 3. Hunger and undernutrition have a direct impact on health and cognitive development, consequently affecting productivity, income and asset growth. An analysis by WFP and the Economic Commission for Latin America and the Caribbean (ECLAC) showed that the cost of child undernutrition is equivalent to 11.4 percent of annual GDP.
- 4. Twelve percent of infants are born underweight; 58 percent of children are chronically undernourished by the age of 3.⁴ Undernutrition is related to the marginalization of indigenous groups, gender inequalities, low education, insufficient healthcare services and lack of access to safe water and sanitation. Undernutrition among children and pregnant women has a major impact on mortality and morbidity: maternal mortality is 149/100,000; infant mortality is 39/1,000.⁸ The provinces with the highest chronic undernutrition rates are in the highlands and along the dry corridor: Alta Verapaz, Baja Verapaz, Quiché, El Progreso, Chiquimula, Jalapa and Jutiapa and Totonicapán.
- 5. Micronutrient deficiencies "hidden hunger" affect rural and indigenous populations more severely. The most common micronutrient deficiencies among children under 5 are iron (40 percent), 4 vitamin A (16 percent) 9 and zinc. Among women of child-bearing age

⁹ United Nations. 2003. Status of Food Security and Nutrition of Guatemala. Guatemala City. September.



¹ United Nations. 2009. *Human Development Report*. New York. The Gini index measures the extent to which the distribution of income (or distribution) among individuals or households within a country deviates from a perfectly equal distribution.

² WFP estimates based on United Nations Children's Fund (UNICEF) statistics.

³ The National Statistics Institute (INE). 2002. National Mother and Child Health Survey (ENSMI). Guatemala City. See also: WHO. 2008. *La desnutrición en lactantes y niños pequeños en América Latina y el Caribe: Alcanzando los Objetivos de Desarrollo del Milenio*. Washington, DC. The WHO report states that applying the new growth standards to ENSMI data increases chronic undernutrition in children under 5 to 54.47 percent. No data regarding children under 3 are available.

⁴ UNICEF. 2009. *State of the World's Children*. New York. The highest rates include 54 percent in Afghanistan and Timor-Leste, 53 percent in Burundi and Yemen and 50 percent in Niger.

⁵ National Statistics Institute. 2006. *National Survey of Living Conditions*. Guatemala City.

⁶ Food and Nutrition Secretariat (SESAN), May 2009.

⁷ WFP/ECLAC. 2006. Analysis of the Social and Economic Impact of Child Undernutrition in Latin America: Guatemala. Santiago.

⁸ National Statistics Institute. 2005. (INE). Estimates on the 2001 maternal mortality baseline of the Ministry of Health, Guatemala; and 2002. ENSMI. Guatemala City.

the main deficiencies are folic acid and iron. Iron, zinc and folic acid deficiencies make people more susceptible to disease and premature death, impair physical and mental development and reduce productivity.

- 6. According to the Food and Agriculture Organization of the United Nations (FAO), subsistence agriculture accounts for 59 percent of farmers. Guatemala depends on imports of the staple foods maize and beans: local maize production meets 80 percent of domestic demand; bean production has fallen by 70 percent in recent years as a result of lack of access to agricultural inputs.
- 7. In Guatemala's predominantly agricultural society, ¹⁰ women have significant roles but own only 17 percent of farms. Overall, 31 percent of women over 15 are illiterate; ¹¹ the rate is 59 percent among indigenous women. ¹⁰ Women's productive potential is limited by gender inequalities in access to and control over resources and by discriminatory socio-cultural norms.
- 8. High food prices and the global economic crisis have reduced remittances, exports, foreign investment and access to credit. Tourism revenues have fallen, and the government budget deficit has increased. Rising unemployment is driving more people into hunger and poverty.
- 9. Between July 2006 and July 2009, price increases of 43 percent for maize and 58 percent for beans¹² raised the cost of the food basket and further reduced access to food. A WFP study of the impact of high food prices estimates that extreme poverty could rise by 4.5 percent and poverty by 5.2 percent.¹³ *Human Development Report* projections for 2009 indicate that 850,000 people could fall into poverty as a result of the economic crisis.
- 10. Reduced employment opportunities and low wages compound the impact of increased food prices. The average minimum daily wage has increased by only 10 percent since 2007: it is currently US\$6.50, 14 which covers 56 percent of the basic food basket; the 2002 figure was 65 percent. 9
- 11. Recurrent hurricanes, earthquakes, floods, landslides and droughts damage the livelihoods of largely unprepared populations in vulnerable areas. Traditional coping mechanisms have been overstretched by recent disasters, resulting in high levels of food insecurity and leaving marginalized groups even more vulnerable to disasters.
- 12. In October 2005, tropical storm Stan affected 200,000 people, particularly in poor, isolated and indigenous communities; ECLAC estimated damage at US\$990 million. In October 2008, tropical depression no. 16 affected 150,000 people in four departments. The National Programme for Disaster Prevention and Mitigation (2009–2011) was formulated to strengthen national response capacities.
- 13. The main objective of the Government's agricultural policy is sustained improvement of the livelihoods of rural populations, particularly through productive systems compatible with commercial development. The policy promotes food security through increased production of good quality safe foods and improved productivity and access to markets:

¹⁴ Ministry of Labour and Social Security, Government Agreement 398-2008.



¹⁰ United Nations. 2007. *Human Development Report*. 2007/2008. New York. Agriculture accounts for 33 percent of the economically active population.

¹¹ National Statistics Institute (INE) 2007. National Agriculture Survey. Guatemala City.

¹² Political and Strategic Information Unit, Ministry of Agriculture, July 2009.

¹³ WFP. 2008. "Market Study on Staple Foods". Guatemala City.

these are to be achieved by strengthening organizations in rural and marginal urban areas and providing agricultural inputs, tools and silos for poor farmers.

- 14. The National Strategy to Reduce Chronic Undernutrition (ENRDC) for 2006–2016 is coordinated by the Food Security and Nutrition Secretariat (SESAN) and implemented by the ministries of public health, agriculture and education and the First Lady's Social Work Secretariat. Targeted groups include pregnant and lactating women and children 0-35 months. The strategy involves interventions in basic health services, promotion of breastfeeding, supplementary feeding, food and nutrition education, access to water and sanitation, income-generating activities and community organization.
- 15. Through the Social Cohesion Council, the Government implements social safety net programmes to reduce poverty, hunger and inequality. These include soup kitchens, food packages, weekend schools for street children and the programmes My Family Learns and My Family Progresses. The latter provides conditional cash transfers to poor families in 136 municipalities, subject to attendance at health and nutrition services and/or primary school. In areas where ENRDC is operational, pregnant and lactating women and children aged 6 to 35 months receive supplementary feeding.

PREVIOUS COOPERATION AND LESSONS LEARNED

- 16. The previous country programme (CP) 100920 started in 2003 and was extended to December 2009 to follow the 2005–2009 United Nations Development Assistance Framework (UNDAF) cycle. It focused on food-insecure households living in extreme poverty, particularly indigenous people, through three basic activities:
 - 1. **Food assistance at preschool day-centres**. This complemented government assistance for an annual average of 20,000 pre-school children in day-care centres and 6,000 pregnant and lactating women attending community organizations and health and nutrition training. An International Food Policy Research Institute (IFPRI) study found that children under 7 consumed 20 percent more energy, protein and iron and 50 percent more vitamin A at day-care centres than at home, and that a greater proportion of iron and vitamin A came from animal as opposed to plant sources; the Government has gradually taken over this activity.
 - 2. **School feeding**. This activity contributed to closing gaps in the national school feeding (SF) programme, assisting 162,500 pupils in vulnerable areas. A 2007 Ministry of Education evaluation indicated that WFP's intervention had improved enrolment and promotion rates; a WFP assessment recommended improvements in school menus, implementation of the Essential Package, and enhancement of the monitoring and evaluation (M&E) system. WFP phased out its assistance in 2009 as the Government made its coverage universal.

¹⁷ Facundo, D.A. 2008. Revisión de la Alimentación Escolar y Propuesta de Programa de Nutrición Escolar en Guatemala. Guatemala City.



¹⁵ Ruel, M.T. 2003. The Guatemala Community Day-Care Programme: an Example of Effective Delivery of Food Aid in Urban Areas. Washington DC, IFPRI.

¹⁶ In April 2000, WHO, the United Nations Educational, Scientific and Cultural Organization (UNESCO), UNICEF and WFP agreed on a shared framework to strengthen school health, hygiene and nutrition programmes, which provides the context for school-based health and nutrition services.

3. **Food for work and food for training**. This supported an average of 93,000 displaced people per year and contributed to infrastructure construction, land improvements, reforestation and farming; food for training (FFT) focused on women's literacy.

- 17. Other WFP projects complemented the CP by testing new approaches to combating undernutrition, assisting shock-prone populations and introducing new food procurement and market support approaches.
 - ➤ **Development project (DEV) 104110**¹⁸ helped the Government to formulate a strategy to eradicate child undernutrition. The United Nations Children's Fund (UNICEF), the World Health Organization (WHO), FAO, the United Nations Population Fund (UNFPA) and WFP developed a joint programme to support the strategy.
 - Protracted relief and recovery operation (PRRO) 104570¹⁹ supported ENRDC with the development of Vitacereal[™] a fortified blended food adapted to beneficiaries preferences produced locally and distributed since April 2006. In 2009, 100,000 children aged 6 to 35 months and 45,500 pregnant and lactating women were assisted in areas with more than 60 percent chronic undernutrition. A study by UNICEF, the United States Agency for International Development (USAID) and SESAN showed that Vitacereal[™] was highly accepted and stressed the need to promote behavioural change in feeding practices. ²⁰ In areas where blanket coverage with Vitacereal[™] would not be cost-effective the feasibility of targeted distributions will be considered with a view to reaching more people, possibly using food vouchers.
 - ➤ **DEV** 104210²¹ helped the Government to develop a national plan to address micronutrient deficiencies. A pilot project in 2007 provided children aged 6 to 59 months micronutrient powders (MNPs). Research by WFP, USAID and the Ministry of Health concluded that more than 50 percent coverage could be achieved with MNPs compared with 5 percent coverage with other iron and folic acid supplements. The use of MNPs needs to be expanded to the national level.
 - ▶ PRRO 104440²² helped protect livelihoods and build resilence by strengthening community responses to disasters, focusing on areas identified through VAM surveys as prone to shock. Food for work (FFW) included mitigating the effects of deforestation, water management, community works to prevent floods and landslides, and agricultural diversification. Recent emergencies have shown that additional investment in disaster mitigation and preparedness is needed.
 - ➤ Purchase for Progress started in 2007, targeting 3,700 members of 36 small farmers' organizations. It aims to build links between farmers and markets and encourage group marketing. The poor quality of local maize, lack of negotiation skills and low participation by women were among the first challenges encountered. Grain quantity and quality were improved in collaboration with FAO and the Inter-American Institute for Cooperation on Agriculture through the promotion of best practices and post-harvest management. Training modules emphasize marketing and management skills, community organizations and women's participation in decision-making positions.

¹⁹ December 2005–December 2009.

_



¹⁸ June 2005–December 2009.

²⁰ Estrada, K., Hurtado, E. and Vielman, L. 2007. *Investigación cualitativa sobre las actividades de IEC para la aceptación y uso del alimento complementario Vitacereal*. Guatemala City, SESAN/USAID.

²¹ July 2005–December 2009.

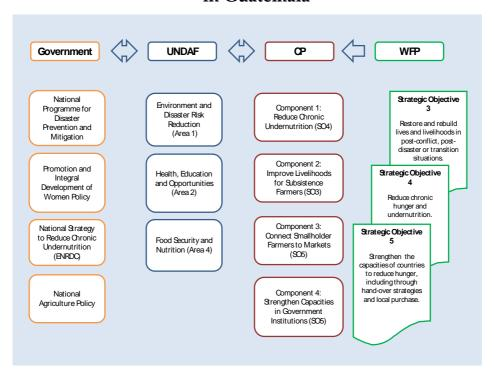
²² June 2007–December 2009.

STRATEGIC FOCUS OF THE COUNTRY PROGRAMME

Objectives

18. The goal of CP 200031 is to improve nutrition and food security of the most vulnerable people in municipalities with the highest chronic undernutrition rates. It follows government policies (see Figure 1) and is in line with the 2010–2014 UNDAF and WFP Strategic Objectives 3, 4 and 5. It adopts a mainstreaming approach to gender in line with WFP policy.²³ It will contribute mainly to MDGs 1, 3, 4 and 7.

Figure 1. Enabling Livelihoods, Nutrition and Food Security in Guatemala



19. CP 200031 has four components:

- 1. Reduce chronic undernutrition. This will provide nutrition and institutional support to reduce chronic undernutrition among children and pregnant and lactating women (Strategic Objective 4).
- 2. Improve the livelihoods of subsistence farmers. This will address farmers affected by recurrent shocks, increasing agricultural production, creating physical and human assets and investing in environmental practices (Strategic Objective 3).
- 3. P4P. This will connect smallholders with potential surpluses to markets with a view to increasing incomes and enhancing food security (Strategic Objective 5).
- 4. Enhance the capacities of government institutions to implement food-based assistance programmes. This will address micronutrient deficiencies, the nutrition of



²³ WFP/EB.1/2009/5-A/Rev.1.

people living with HIV (PLHIV) and emergency preparedness and response (Strategic Objective 5).

20. CP 200031 recognizes that undernutrition may arise from immediate causes such as inadequate dietary intake and disease; and underlying causes including food insecurity, inadequate maternal and childcare, poor water and sanitation and insufficient health services.²⁴ Components 1 and 4 address the immediate causes; components 2 and 3 address underlying causes.

Component 1. Reduce Chronic Undernutrition

- 21. WFP will provide access to fortified blended food for 45,500 children aged 6–35 months and pregnant and lactating women attending health posts and centres in rural areas, conditional on participation in Government-led nutrition, health and hygiene training. This will be supported by a behaviour change communication (BCC) strategy, training of mothers as counsellors to facilitate mother-to-mother support clubs, and home visits.
- 22. The Ministry of Health will be responsible for nutritional surveillance through its Food and Nutrition Security Programme, which is carried out by its own staff and non-governmental organizations (NGOs).
- 23. The joint WFP/UNICEF/WHO/FAO/UNFPA/United Nations Volunteers (UNV) programme will provide technical and logistics assistance for government institutions responsible for programmes addressing chronic undernutrition. WFP will explore the feasibility of delivering fortified blended food through food vouchers and the commercial sector in areas where the Government's conditional cash transfer programme is operational.
- 24. Component 1 will be implemented in Huehuetenango, Chiquimula and Totonicapán provinces with high prevalence of chronic undernutrition as identified in the 2009 height survey among schoolchildren.²⁵
- 25. Under component 1, WFP will distribute 8,200 mt of fortified blended food at a cost of US\$7.5 million. This is based on expected regular resources.

Component 2. Improve Livelihoods of Subsistence Farmers

- 26. Component 2 will rebuild and improve the livelihoods of subsistence farmers affected by recurrent shocks, complementing government work to promote sustainable livelihoods through FFW and FFT. The criteria are: few assets, less than 1 ha of arable land, no irrigation, limited literacy levels, little knowledge of best agricultural practices, little or no access to physical or financial capital, and limited grain production.
- 27. FFT will aim to enhance community organization and meet community needs. A gender-sensitive work plan will be established with schedules compatible with women's needs and child care. FFW will concentrate on improved agricultural techniques for grain production, home gardens, tree nurseries and forestry, prevention of natural resource degradation, terraces, irrigation projects, silos and climate change adaptation.

²⁵ Ministry of Education. 2009. Tercer Censo Nacional de Talla en Escolares. Guatemala City



²⁴ UNICEF. 1998. The State of the World's Children 1998. New York.

28. The Ministry of Agriculture, the Rural Development Programme (PRORURAL) the National Peace Fund (FONAPAZ), municipalities, FAO and local NGOs will provide agricultural inputs, technical assistance and credit.

- 29. Component 2 will be implemented in Baja Verapaz and Quiché, two food-insecure provinces identified by vulnerability analysis and mapping (VAM) and SESAN. In collaboration with the Government, WFP is updating the VAM before the start of the CP. A primary analysis of livelihoods will improve understanding of the characteristics of chronically food-insecure households.
- 30. Under Component 2, WFP will provide 12,960 mt²⁶ of food assistance at a cost of US\$8 million. This is based on estimated additional resources.

Component 3. Purchase for Progress

- 31. Under Component 3, WFP will improve the quantity and quality of maize and bean production by low-income smallholders, reduce post-harvest losses and allow sales of surpluses to markets with a view to improving incomes. Component 3 will include technical assistance, enhancement of marketing capacities, facilitation of access to credit and improvement of the market information system. WFP's partners are the Ministry of Agriculture, PRORURAL, FAO, the International Fund for Agricultural Development (IFAD), the Inter-American Institute for Cooperation on Agriculture (IICA), SESAN, the National Institute for Agricultural Marketing (INDECA) and the National Fund for Land.
- 32. Component 3 will include emphasis on women's role in decision-making, gender-sensitive planning of events²⁷ and building of attitudes to eradicate discrimination and violence. Training will include sessions on self-esteem and gender sensitivity, using materials generated by the Joint Programme on Gender.²⁸
- 33. Expected outcomes include the participation of 3,000 low-income smallholders from 30 farmers' organizations and purchase by WFP of 8,180 mt of maize and 820 mt of beans²⁹ to be distributed under component 2. Farmers' organizations must be legally recognized. Their memberships and boards of directors should aim to have at least 50 percent women. Individual farmers should have 0.5–3.5 ha in areas suitable for maize and bean production. Farmers must be willing to implement innovative technology and assume risks. Component 3 will be implemented in Alta Verapaz, Quiché, El Progreso, Chiquimula, Jalapa, Jutiapa, Zacapa and Totonicapán. It is expected that during the implementation of the CP farmers will gradually progress to operating in a competitive market. There is no beneficiary overlap between components 2 and 3 at the community level.
- 34. It is estimated that at least 3,000 low-income smallholders will be supported at a cost of US\$3 million. This is based on estimated additional resources.



²⁶ A family ration of 2.7 kg/day will be supplied for 80 days per year to 12,000 subsistence farmers in food-insecure municipalities identified by VAM and SESAN.

²⁷ 2009. WFP P4P and Gender Units. Practical Actions to Enhance the Participation of Women in the Purchase for Progress Pilot Programme. Purchase for Progress Occasional Paper. Rome.

²⁸ The Joint Programme on Gender involves the United Nations Development Fund for Women (UNIFEM), UNFPA, FAO, UNDP, UNV, WHO and WFP.

²⁹ Estimated 20 percent of the annual surplus of black beans.

Component 4. Enhance the Capacities of Government Institutions

35. Component 4 will enhance national capacities on gender, SF, emergency preparedness and response, micronutrients and HIV and AIDS.

- 36. The Joint Programme on Gender will enable WFP to contribute to the implementation of the national policy on gender and to the enhancement of the capacities of government institutions. The main government programme partners are the Presidential Secretariat for Women (SEPREM) and the Office of the Advocate for Indigenous Women (DEMI).
- 37. The Government has gradually taken over the SF programme and WFP phased out its food assistance in 2009. WFP will continue to provide technical assistance to improve quality and efficiency, assist implementation of the Essential Package³⁰ and improve M&E.
- 36. WFP will assist the National Committee for Disaster Reduction, the Ministry of Agriculture and SESAN with risk management with a view to reducing the impact of natural disasters on livelihoods. Expected outcomes are improved logistics networks and better management of emergency food assistance, emergency needs assessments and integrated programmes for early response. WFP's partners will be the United Nations Development Programme (UNDP), UNICEF, WHO, UNFPA and FAO, and the NGOs Plan International, Oxfam, Save the Children, Catholic Relief Services, Caritas, the Cooperative for Assistance and Relief Everywhere, World Vision and the Guatemalan Red Cross.
- 37. Work to reduce chronic undernutrition must be accompanied by interventions to reduce hidden hunger. WFP will work with the Government, UNICEF, WHO, the Inter-American Development Bank (IDB), USAID, the Foundation of the Institute of Nutrition for Central America and Panama and the private sector to implement the National Plan for the Eradication of Micronutrient Deficiencies. National policy is that children aged 6-35 months receive VitacerealTM and MNPs; children aged 36–59 months receive MNPs only. The Ministry of Health provides MNPs: it aims to achieve national coverage by building on the 2008 MNP pilot project in Alta Verapaz. WFP will provide technical assistance and training.
- 38. WFP will contribute to mainstream nutrition as part of treatment in national HIV and AIDS responses, with a view to optimize the benefits of treatment and improve adherence. WFP will assist the Ministry of Health in developing a nutrition rehabilitation protocol for PLHIV.
- 41. An estimated US\$1 million is needed for component 4. Funds will be raised locally from donors.

PROGRAMME MANAGEMENT, MONITORING AND EVALUATION

42. During the planning phase consultations were held with the Planning Secretariat, SESAN, the ministries of health and of agriculture, FONAPAZ, INDECA, NGOs – particularly those that provide food aid – and donors. A workshop reviewed the priorities of all parties involved in the CP.

³⁰ The April 2000 WHO/UNESCO/UNICEF/WFP framework to enhance school health, hygiene and nutrition programmes, focusing on safe water, deworming, micronutrient supplementation, school sanitary facilities and school gardens and education in health, nutrition and hygiene.



43. In line with WFP's policy directive WFP/EB.1/2009/5-C, results-based M&E will be enhanced to help WFP and cooperating partners to measure the outcomes and outputs of the CP and improve performance management, advocacy and evaluation.

- 44. Data collection and reporting requirements will be defined in consultation with beneficiaries and partners. WFP will collect gender-disaggregated data during implementation of CP components.
- 45. The M&E system will enable WFP to show results, disseminate lessons learned and best practices and enhance accountability. It will be linked to SESAN analysis, VAM surveys and case studies by UNICEF, WHO, FAO and research institutions. Impact assessments will be carried out as appropriate. Partners will be responsible for monitoring their own results and sharing the information with WFP. The Government and IDB will evaluate the impacts of national programmes to which WFP is contributing.
- 46. WFP will continue to assist the Government in updating VAM and determining the timetable for interventions. This will enhance support by SESAN for the Food Security and Nutrition Information and Coordination Centre (CICSAN, Centro de Información y Coordinación en Seguridad Alimentaria y Nutricional). WFP field monitors will make joint field visits, using standard checklists. WFP will work with UNDAF thematic groups to analyse the impact of the CP.
- 47. Local food procurement is the preferred strategy: most food has been bought locally since 2007. WFP and INDECA handle logistics in Guatemala; the Government uses its own transport, personnel and warehouses and covers distribution costs. When food is imported, the Government is responsible for customs clearance, transport and storage at four INDECA warehouses. Food stocks and movements will be tracked through the Commodity Movement Processing and Analysis System.
- 48. WFP will work with government counterparts to increase the efficiency and effectiveness of the CP and to facilitate hand-over. The Government is expected to have taken over distribution of fortified blended food under ENRDC by the end of the CP. Farmers involved in components 2 and 3 will have improved their livelihoods and will no longer require food assistance. Lessons learned will be shared and incorporated into programmes for smallholders. The Government's capacity to assume responsibility for programme activities and their sustainability will be assessed towards the end of the CP for consideration in the hand-over.
- 49. This CP is proposed for US\$19.5 million, based on an estimate of regular contributions and additional resources to be raised by the country office.



ANNEX I-A

BENEFICIARY COVERAGE BY COMPONENT AND FOOD ALLOCATION								
Component	Food requirements (<i>mt</i>)	Distribution by component (%)	Number of beneficiaries	% of women beneficiaries				
Component 1: Reduce chronic undernutrition	8 200	39	45 500	60				
Component 2: Improve livelihoods for subsistence farmers	12 960	61	60 000	50				
Component 3: P4P: connect small farmers to markets			3 000	50				
Total	21 160		108 500					

ANNEX I-B

	FOOD TYPE AND RATION SIZE							
Days/year	Component	Type of food	Ration size/person/day (g)	Type of ration	Energy content	Protein (g/person/day)		
360	Component 1: Reduce chronic undernutrition	Total Fortified blended food	100 100	Individual	380 380	15 15		
80	Component 2: Improve livelihoods for subsistence farmers	Total Maize Pulses CSB* Vegetable Oil	540 400 80 30 30	Family (5 members)	2 157 1 456 285 121 295	41 19 17 5		

^{*} Corn-soya blend.



ANNEX II: LOGICAL FRAMEWORK					
Results		Performance indicators	Risks, assumptions	Resources required	
UNDAF outcomes	UNDA	F outcome indicators			
Outcome 1 By 2014, environmental and disaster risk management will have been improved for the most vulnerable populations	1.4.1	A management policy for disaster risk reduction has been developed			
	1.4.4	Vulnerable populations are applying good practices to adapt to climate change			
Outcome 2	2.2.2 % of people diagnosed HIV positive receiving				
By 2014, access to and quality of health services, education and economic opportunities will have improved in target municipalities		comprehensive attention			
Outcome 4	4.1.1	SESAN's coordination promotion and			
By 2014, UNDAF will have contributed to reduced chronic undernutrition among children and pregnant and lactating women in priority rural areas		evaluation capacities have been improved			
	4.3.2	Small farmers from targeted municipalities have improved capacities for production and commercialization of foods, and access to credit for income-generating activities			
	4.4.2	Government institutions have improved competences in behaviour change communication interventions, with emphasis on breast-feeding, supplementary feeding and adequate use of fortified blended food			
	4.5.2	Families from targeted communities have increased shared responsibility in the use of basic health services: growth monitoring, micronutrients and vaccines			



ANNEX II: LOGICAL FRAMEWORK					
Results		Performance indicators	Risks, assumptions	Resources required	
Component 1. Reduce Chronic Undernutrition					
Outcome 1.1 Improved nutritional status of targeted women and children ¹	1.1.1	% of stunting among targeted children under 2 (height for age) 1	ENRDC remains a priority	Fortified blended food required: 8 200 mt	
Outcome 1.2 Increased adoption of healthcare, nutrition and hygiene practices	1.2.1 Target:	Improved infant and young child feeding practices ¹ - introduction, diversity and frequency 25%.	Major disasters divert resources	WFP multilateral and directed multilateral funding: US\$7.5 million	
Outcome 1.3 Increased use of basic health services	1.3.1 Target:	% uptake of basic health services 25% increase	Health personnel respond to increased use of health services		
Output 1.1.1 Distribution system operational	1.1.1	Number of women, girls and boys receiving food and non-food items, by category and as % of planned figures Number of distribution points applying food youchers	Government and donors continue to fund this activity		
	1.1.3	Tonnage of fortified blended food distributed, as % of planned distribution	Government commitment to takeover is not met		
Output 1.2.1 BCC in operation	1.2.1	Number of pregnant and lactating women participating in BCC	Qualified staff in place		
	1.2.2	Number of community health and nutrition counsellors participating in BCC			
	1.2.3	Number of communities from targeted municipalities with at least one community health and nutrition counsellor			

¹ WFP-SRF 2008–2011 indicator.

ANNEX II: LOGICAL FRAMEWORK					
Results	Performance indicators	Risks, assumptions	Resources required		
Output 1.3.1 Children use nutrition services	Number of children aged 6 to 35 months receiving micronutrient supplements Target: 25% increase Number of children aged 6 to 35 months attending growth monitoring Target: 25% increase				
Component 2. Improve Livelihoods of Subsistence Farme	rs				
Outcome 2.1 Increased agricultural production	2.1. % increase in production Target: at least 5%	Required funding for FFW and inputs are not assured	FFW and FFT activities: 12 960 mt		
		Resources diverted for sudden emergencies	From directed multilateral contributions: US\$8 million		
Outcome 2.2	2.2.1 % of land recovered through management				
Subsistence farmers' household resilience to climate change adaptation enhanced	practices				
Outcome 2.3	2.3.1 Coping strategy index ¹				
Adequate food consumption over assistance period for targeted subsistence farmers ¹					
Output 2.1.1 Production of maize and beans available for own	2.1.1.1 % of participating farmers with increased production of grain for own consumption				
consumption	Target: 80%.				



	⋛	2	
	Ţ	1	
	٤	?	
Ţ	I	j	
`	,		
ľ		5	
(_	2	
ζ)	
Ċ	ì	õ	

ANNEX II: LOGICAL FRAMEWORK					
Results	Performance indicators	Risks, assumptions	Resources required		
Output 2.2.1	2.2.1.1 Ha reforested				
Households supported with rations through FFW and FFT					
	2.2.1.2 Number of soil and water conservation activities				
	2.2.1.3 Number of communal assets constructed or maintained				
	2.2.1.4 Number of participants trained in climate change adaptation				
	2.2.1.5 Number of participants receiving food through FFW and FFT, by category and gender as % of planned figures				
Output 2.3.1	2.3.1.1 Number of women and men trained in				
Livelihood assets developed, built or restored by target communities and individuals	livelihood-support thematic areas ¹				
Component 3. Purchase for Progress					
Outcome 3.1	3.1.1 % increase in yield	Members of farmers'	From directed		
Small farmers have improved productivity, access to productive inputs, storage capacity and marketing and commercialization skills for the production and sale of maize and beans	Target: 25% increase in first two years of project	organizations are willing to adopt new practices	multilateral contributions: US\$3 million		
Outcome 3.2	3.2.1 % increase of sales	Intermediaries do not react			
Farmers' organizations enhanced to increase sales and achieve fair prices for food from food-based programmes and the private sector		negatively to their reduced role in the value chain			



ANNEX II: LOGICAL FRAMEWORK					
Results		Performance indicators	Risks, assumptions	Resources required	
Outcome 3.3	3.3.1	Tonnage of products bought from small			
Small farmers' organizations improved and women's participation increased		farmers' organizations			
	3.3.2	Number of training sessions			
	3.3.3	% of women in leadership positions			
	Target:	At least 50%			
Outcome 3.4	3.4.1	Food purchased locally, as % of food distributed in-country ¹			
Increased marketing opportunities at the national level, with cost-effective WFP local purchases ¹		distributed in-country			
Output 3.1.1	3.1.1.1	Number of farmers' organizations with			
Small farmers trained in best technologies package		increased yields of maize or beans			
Output 3.2.1	3.2.1.1	Mt of food purchased locally, by type ¹			
Small farmers' organizations linked to local purchase programmes operated by government institutions and the private sector					
Output 3.3.1	3.3.1.1	Number of farmers' organizations			
Small farmers' organizations able to negotiate with buyers, representing the interests of their members		participating in P4P contracts with WFP and other buyers			
Women's participation and skills increased		% of leadership positions in small farmers' organizations held by women	Men members of farmers' organizations give places for women's participation in		
	Target:	50%	leadership		
Output 3.4.1	3.4.1.1	Food purchased locally, as % of total food purchased ¹			
Food purchased locally ¹		puloliaseu			



_
₹
끢
½
ä
. 1
/2
Ó
10
~

ANNEX II: LOGICAL FRAMEWORK					
Results		Performance indicators	Risks, assumptions	Resources required	
Component 4. Enhance the Capacites of Government Instit	tutions				
Outcome 4.1 Enhanced capacities of government institutions in the design, management and implementation of policies and programmes related to reducing chronic undernutrition		Reducing chronic undernutrition continues to be a priority in the national agenda	Government continues to implement ENRDC as tool for reducing chronic undernutrition	Financing for this component will be mobilized locally: US\$1 million	
Outcome 4.2 Provision of technical assistance for government institutions to integrate food-based safety net programmes		Number of food-based safety net programmes with incorporated nutritional objectives, interventions and indicators	Government commitment continues when government changes		
Outcome 4.3	4.3.1	Disaster preparedness index ¹			
Early-warning systems, contingency plans and food monitoring systems in place in targeted communities, with WFP capacity development support					
Outcome 4.4 Enhanced capacities of government institutions in managing and implementing the National Plan to Reduce Micronutrient Deficiencies		MNP supplementation for children under 5 is implemented in targeted municipalities			
Outcome 4.5 Provision of technical assistance for Ministry of Health to integrate nutrition into national response protocols		Protocol for the nutrition of PLHIV developed and implemented			
Output 4.1.1	4.1.1.1	Municipality-level inter-institutional plan			
SESAN's coordinating and regulating role increased at the national and local levels	4.1.1.2	developed in targeted municipalities Number of communities with contingency plans			
Output 4.2.1	4.2.1.1	National school meals programme has			
Provision of technical assistance to the Ministry of Education to enhance the quality of its school meals programme		incorporated at least 6 of the 12 interventions in the Essential Package			
Output 4.2.2	4.2.2.1	FFW policy created			
Government assisted in establishing a National Policy on food for work					



ANNEX II: LOGICAL FRAMEWORK					
Results		Performance indicators	Risks, assumptions	Resources required	
Output 4.3.1	4.3.1.1	Number of risk reduction and disaster			
Disaster mitigation measures in place in targeted areas, with WFP capacity development support		preparedness and mitigation systems in place, by type			
Output 4.4.1	4.4.1.1	Number of municipalities providing			
Provision of technical assistance to Ministry of Health, to enhance application of micronutrient supplementation using MNPs		micronutrient supplementation using MNPs			



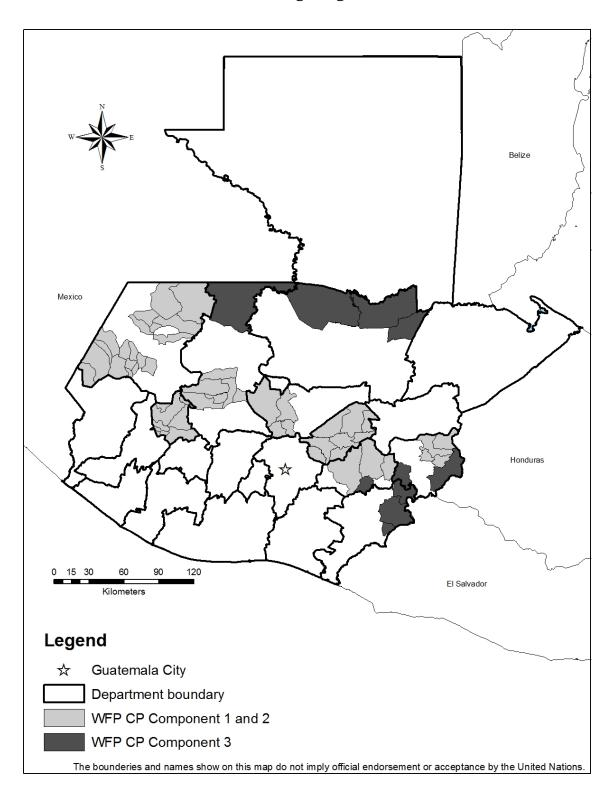
ANNEX III

BUDGET SUMMARY FOR GUATEMALA COUNTRY PROGRAMME 200031 (2010–2014) (*US\$*)

	Component 1	Component 2	Component 3	Component 4	Total	
Food requirements (mt)	8 200	12 960	0	0	21 160	
Food cost	6 560 000	6 896 400			13 456 400	
External transport	0	0	0	0	0	
Landside transport, storage and handling (total)	0	0	0	0	0	
Landside transport, storage and handing (per mt)	0	0	0	0	0	
Other direct operational costs	0	204 000	2 400 000	864 500	3 468 500	
Total direct operational costs	6 560 000	7 100 400	2 400 000	864 500	16 924 900	
Direct support costs	450 000	515 500	310 000	70 000	1 345 500	
Indirect support costs	490 700	533 113	189 700	65 415	1 278 928	
Total WFP costs	7 500 700	8 149 013	2 899 700	999 915	19 549 328	
Government contribution, over and above project budget	41 500 000	2 500 000	1 500 000	8 500 000	54 000 000	



Guatemala Country Programme 200031 (2010–2014) Targeting



The designations employed and the presentation of material in this publication do not imply the expression of any opinion whatsoever on the part of the World Food Programme (WFP) concerning the legal status of any country,



ACRONYMS USED IN THE DOCUMENT

BCC behaviour change communication

CP country programme
CSB corn-soya blend

DEV development project

ECLAC Economic Commission for Latin America and the Caribbean

ENRDC National Strategy to Reduce Chronic Undernutrition

ENSMI National Mother and Child Health Survey

FAO Food and Agriculture Organization of the United Nations

FFT food for training FFW food for work

FONAPAZ National Peace Fund GDP gross domestic product

IDB Inter-American Development Bank

IFPRI International Food Policy Research Institute
INDECA National Institute for Agricultural Marketing

INE National Statistics Institute
M&E monitoring and evaluation

MDG Millennium Development Goal

MNP micronutrient powder

NGO non-governmental organization

P4P Purchase for Progress
PLHIV people living with HIV

PRORURAL Rural Development Programme

PRRO protracted relief and recovery operation SESAN Food Security and Nutrition Secretariat

SF school feeding

UNDAF United Nations Development Assistance Framework

UNDP United Nations Development Programme

UNESCO United Nations Educational, Scientific and Cultural Organization

UNFPA United Nations Population Fund UNICEF United Nations Children's Fund

UNIFEM United Nations Development Fund for Women

USAID United States Agency for International Development

VAM vulnerability analysis and mapping

WHO World Health Organization

