UPDATE ON FOOD PROCUREMENT

2021 annual session of the Executive Board World Food Programme

21-25 June 2021

World Food Programme

**Supply Chain Operations Division** SCO

#### Introduction

- Until the early 2010s, WFP's approach to procurement was prominently reactive
- Over the last 10 years, WFP started to take an increasingly proactive approach to procurement
- The function moved from largely transactional to becoming a key enabler of efficiency benefits for the organization

#### 3.3 M mt Food procured

**43%** <sup>Pu</sup><sub>re</sub>

Purchased for L3 emergency responses

**60%** From countries with ongoing operations

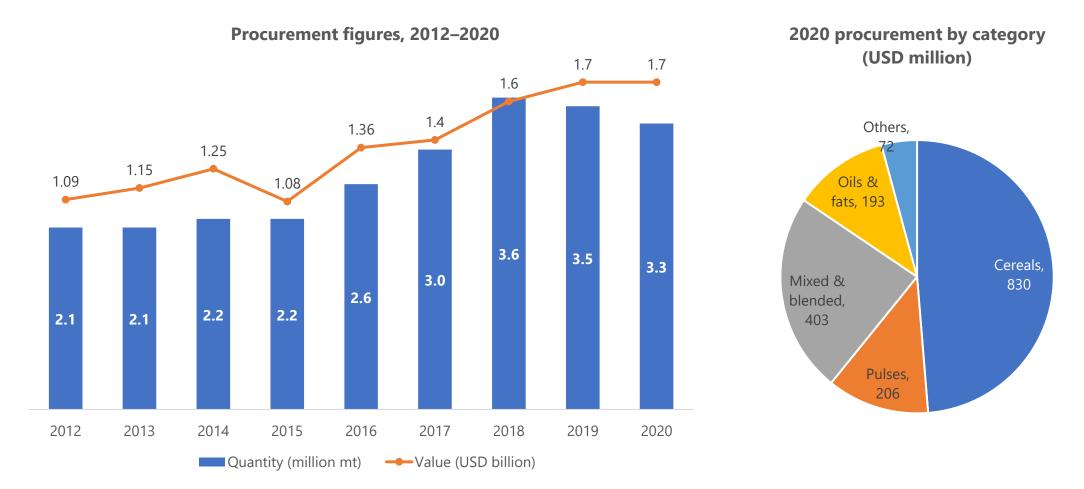
**USD 49 M** Procured from smallholder farmers

**77%** Reduction in lead-times

**533k mt** Sourced on behalf of national Governments



## **Overview on food procurement**





Despite a **minor decrease in tonnage procured**, the food value was **in line with 2019** due to increased requirements for specialized nutritious food

## Main sourcing countries

2020 procu	rement by	2020 procurement: WFP	Origin Country	Quantity (mt)	Value (USD M)
origin country income (mt)		presence in origin country	Тор 10	1,939,000	833
		(mt)	Ukraine	424,000	107
Low,	High, 470,000		Turkey	336,000	165
786,000			Romania	185,000	44
		No, 1,434,000 Yes, 1,886,000	Russia	181,000	67
			Sudan	153,000	64
			South Africa	127,000	63
			Belgium	106,000	98
			Tanzania	97,000	37
			Uganda	95,000	32
Lower-middle,	Upper-		Guatemala	89,000	82
1,071,000	middle, 994,000		Others	1,382,000	871
			TOTAL	3,321,000	1,704



**56 percent** sourced from low and lower-middle income countries; around **60 percent** from countries with ongoing WFP operations; **four sub-Saharan countries** among top 10 sourcing origins

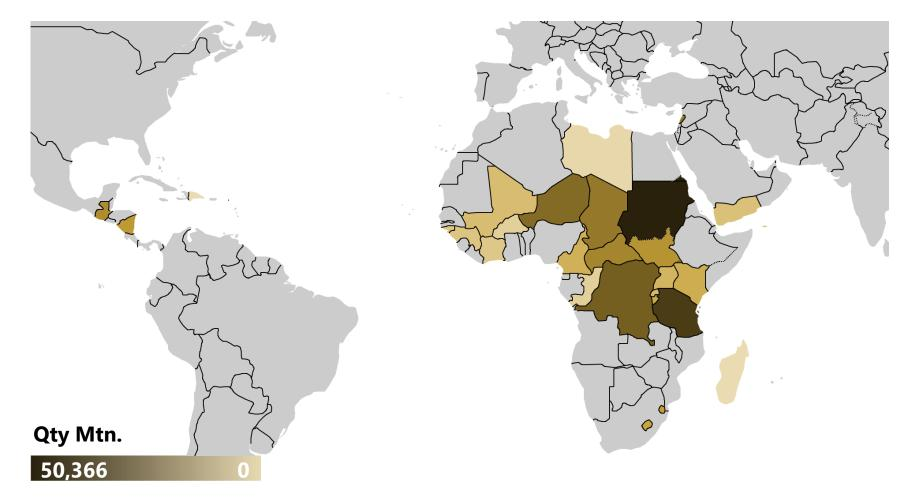
# Implementation of the local & regional food procurement policy

- Internal discussions and workshops carried to define priority countries, implementation strategies and budgets, aligned to local contexts
- Crop calendars for cereal and pulses in pilot countries developed
- **Pro-smallholder farmers procurement plan** for 2021 reviewed and approved for Kenya, Lesotho, Tanzania, Uganda, Zimbabwe and South Sudan
- New contract modality training conducted for country offices' staff and suppliers in Uganda
- Information and guidance provided to Kenya, Tanzania, Zimbabwe and Sudan





#### **Procurement from smallholder farmers**



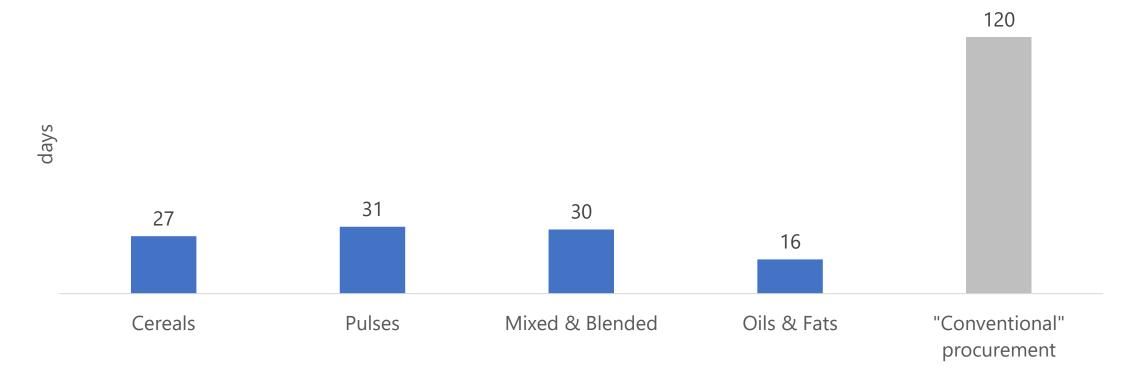


**Over USD 49 million** procured from Smallholder Farmers in **27 countries** in 2020 (**three percent** of the total value of food procured); largest purchases took place in

Sudan

#### **Pursuing reduced delivery lead-times**

Global Commodity Management Facility vs. "conventional" procurement lead-times, 2020



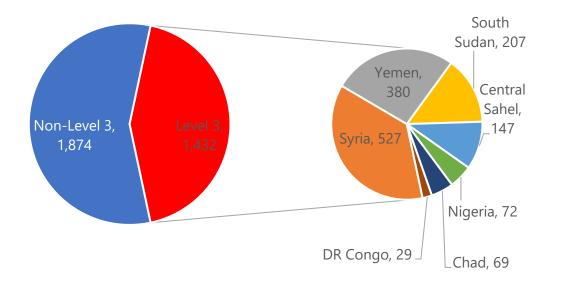


In 2020, **1.8 million mt** of food (USD 826 million) were delivered to WFP country offices through the Global Commodity Management Facility in an average of **28 days**, or **77 percent faster** than the 120 days needed under "conventional" procurement

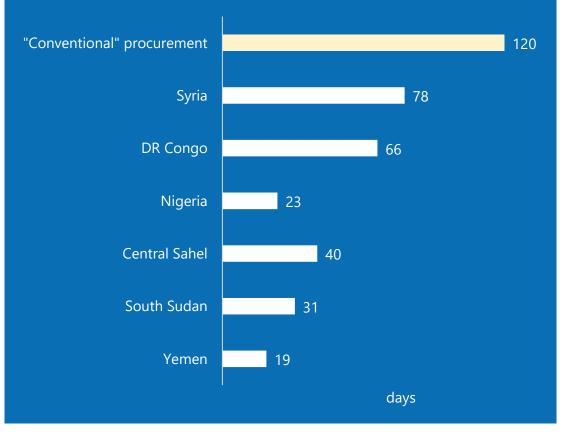
7

### **Support to L3 emergency responses**

#### Procurement for Level 3 emergencies, 2020 (thousand mt)



#### **GCMF lead-times in Level 3 emergencies, 2020**





**43 percent** of the total volume purchased by country offices was used for L3 emergency responses; significant **lead-time reductions** obtained in Yemen, Nigeria and South Sudan

### **Securing lower prices**

Commodity Cotomore	Commedite	Average price (USD/mt*)		
Commodity Category	Commodity	GCMF	Market price (non-GCMF)	
Cereals	Maize	324	305	
	Maize meal	547	450	
	Rice	481	544	
	Sorghum/millet	355	355	
	Wheat	276	270	
	Wheat flour	366	352	
Pulses	Beans	767	806	
	Peas	635	641	
	Split peas	438	486	
Mixed & Blended	HEBs	1 577	1 562	
	LNS (large quantity)	2 414	2 500	
	LNS (medium quantity)	2 418	2 256	
	Super Cereal (corn-based)	665	756	
	Super Cereal Plus (corn-based)	1 088	1 497	
	Super Cereal (wheat-based)	877	809	
	Super Cereal Plus (wheat-based)	1 088	1 099	
Oils & Fats	Vegetable oil	994	1 246	



Country offices buying from the GCMF benefitted from **lower prices** for stocks procured before the COVID-19 outbreak

\* Food + external transport (when present)

#### **Service provision to Governments**

- 2020 saw a **substantial scale-up** in service provision activities
- **533,000 mt** (value at around **USD 200 million**) sourced on behalf of national Governments, more than double the previous 2019 record
- Almost **70 percent** of this amount was sourced through the GCMF, enabling purchases at the right time and faster delivery
- Largest service provision agreements in **Sudan** and **Ethiopia**
- Further scale-up to one million mt envisaged for 2021



## The way forward

- The COVID-19 pandemic showcased the fragility of global food systems and their vulnerability to sudden shocks
- Global spotlight on **transforming food systems**, to withstand disruptions and shocks on the short-term and enable economic development on the long-term
- From a procurement perspective, WFP aims to support this transformation by (interalia):
  - Pursuing an **increasingly localized** approach to procurement
  - Increased number of **procurement experts** in the field
  - Addressing outstanding oversight recommendations
  - Reduce the **environmental and social impacts** of its procurement







Supply Chain Operations Division SCO

## THANK YOU



Supply Chain Operations Division