

## EB Briefing Revised Corporate Result Framework (CRF) 2022-25

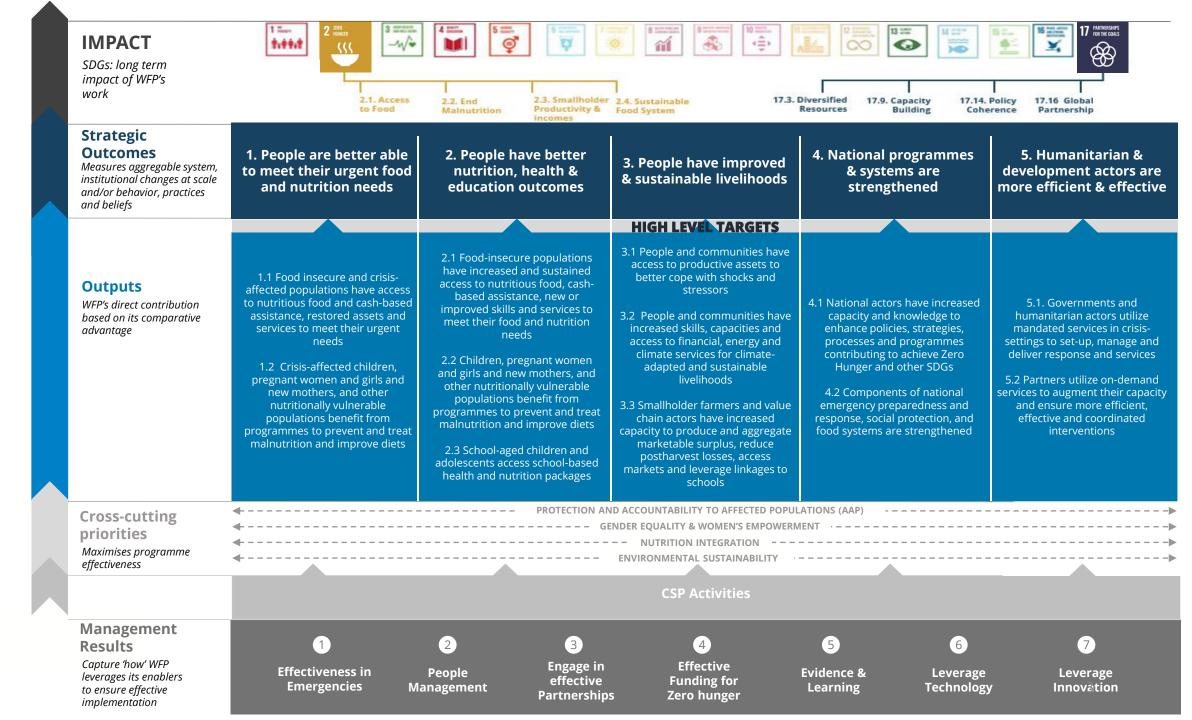
**Analysis, Planning and Performance (APP) Division Monitoring Frameworks, Methods & Standards Unit (APP-MM)** 

SAVING LIVES CHANGING LIVES



## Agenda

- Scope of CRF Revision
- Piloting approach & Indicators
- Open Discussion and Feedback
- Next Steps



## SCOPE OF (2022-2025) CRF REVISION

Q1 Q2 Q3 Q4

022

In Feb 2022, the CRF 2022-2025 was approved with two key commitments:

- 1. Piloting indicators
- 2. Conducting a mid-term review (MTR)

2023

Based on previous EB feedback, indicators were tested and refined, and relevant methodologies were updated. This included developing tools and systems for the adoption and reporting of indicators in 2024 ACRs.

In June 2024, the Mid-term Review (MTR) of the 2022-2025 CRF was initiated with the objective of informing the development of the 2026-2029 CRF, in conjunction with Board consultations.

16<sup>th</sup> July consultation

New indicators have been incorporated into the revised 2022-2025 CRF, which is now being presented to you and will be submitted to the EB in November 2024.

027

### **INDICATORS' PILOTING**

# 1. Indicators' testing & endorsement

Indicators tested and quality assured, methodologies revised.

#### Inclusion criteria:

- Piloted in at least 3 COs across 2 RBs
- Methodology feasible
- Sound analysis
- Inclusion in at least 2 CO Monitoring (MRE) Plans
- Use of data for action

40 out of 66 indicators selected for inclusion in CRF.

Endorsement of indicators by WFP Directors.



# 2. Establishment of business rules, tools & systems

Revised logframe guidance and business rules, update of corporate tools & systems (Survey Designer, COMET)



INTEGRATION & ADOPTION OF INDICATORS BY COUNTRY OFFICES

#### 3. Updated Indicator Compendium

WFP Indicator Compendium, updated to collect and/or report on indicators



# 4. Socialization of indicators

Socialization & training on pilot indicators (e.g. webinars) for RB and CO staff.



#### <u>5, Inclusion in CSP logframes</u> <u>and data collection plans</u>

Promotion of indicators' uptake in relevant and applicable contexts. Inclusion of indicators in CSP logframes for 2024 reporting (ACRs).



### What is Survey Designer?

Survey Designer is WFP's web-based tool allowing users in the field to build tailored monitoring and assessment surveys based on standardized content (in multiple languages)

# AUTOMATED DATA COLLECTION TOOLS IN SURVEY DESIGNER (SD) ALIGNED WITH STANDARD CRF METHODOLOGIES



**29 Survey-based CRF (2022-25) indicators** were included in Survey Designer:

- CRF Outcome (20)
- Cross-cutting (9)



**Revised and updated methodologies** and links to additional resources on the Resource Centre



**Professional translations** into French, Spanish and Arabic

## STANDARDIZED METHODOLOGICAL NOTES IN INDICATOR COMPENDIUM



SAVING LIVES	
CHANGING LIVES	

Section	Description
Indicator type & Area	Description of the indicator type: XX corporate indicator (CRF); XX corporate indicator (Not in CRF); XX Country specific indicator; High-Level Target (HLT) (not applicable for Management Key Performance Indicators (MKPIs)) *"Positioned for the CRF" references indicators that were piloted in 2023 and will be presented to the Executive Board in 2024
Included in CSP Logframes	Refers to whether COs can include this indicator in their respective CSO Logframes (not applicable for HLTs and MKPIs)
Applicability	Establishes rules for when to apply this indicator across WFP programmes and if it is mandatory (not applicable for HLTs or MKPIs)
Definition	A clear description of what the indicator aims to measure ('Description' for MKPIs)
Data source	Where to find the data to calculate the indicator at the first point of recording and type (e.g. primary)
Data collection tool	Desk review, Programme tracking, or household surveys if applicable
Data entry in corporate systems	Required corporate system to report values (not applicable for HLTs or MKPIs)
Baseline, Frequency of data Collection & Target Setting	Defines how to set the baseline, how and when to set the annual and/or end-of-CSP targets, and the mandatory/recommended frequency for data collection
Indicators collected at the same time	Outlines the indicators that are collected, analyzed and interpreted together to provide better insight on the situation (not applicable to HLTs or MKPIs)
Decisions data can inform	Provides insight on utilization of results (not applicable for HLTs and MKPIs)
Reporting examples	Examples for how to report on indicators within corporate/external reports (not applicable for MKPIs)
Visualization	Examples of charts that can be used when visualizing indicators (not applicable for HLTs or MKPIs)
Limitations	Provides a summary on an indicator's strengths and weaknesses



WFP Indicator Compendium (2022-2025)

Version 2.3

June 2024

WFP Indicator Compendium 2022-2025 (Version 2.3, June 2024) | World Food Programme

## **IN SUMMARY: 40 NEW INDICATORS (2022-25 CRF)**

#### **OUTPUTS**

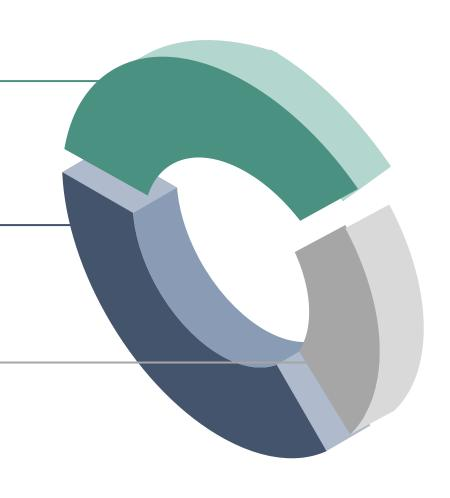
**14** New Output Indicators across Standard Outputs

#### **OUTCOMES**

**21** New Outcome Indicators across all Strategic Outcomes

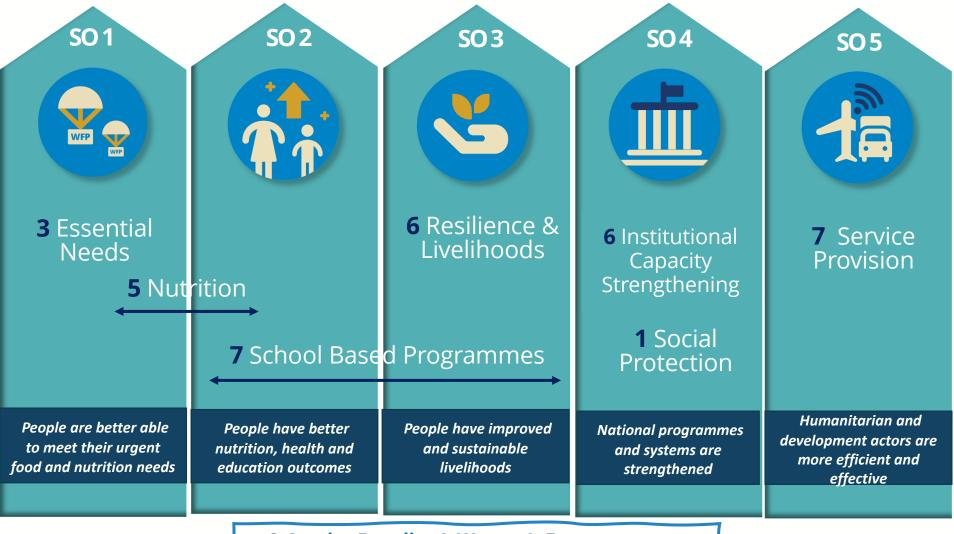
#### **CROSS-CUTTING**

**5** New Cross-cutting Indicators on Gender Equality & Women's Empowerment, Conflict Sensitivity, and Nutrition Integration Results



## IN DETAIL: 40 NEW INDICATORS BY SO & THEMATIC AREA













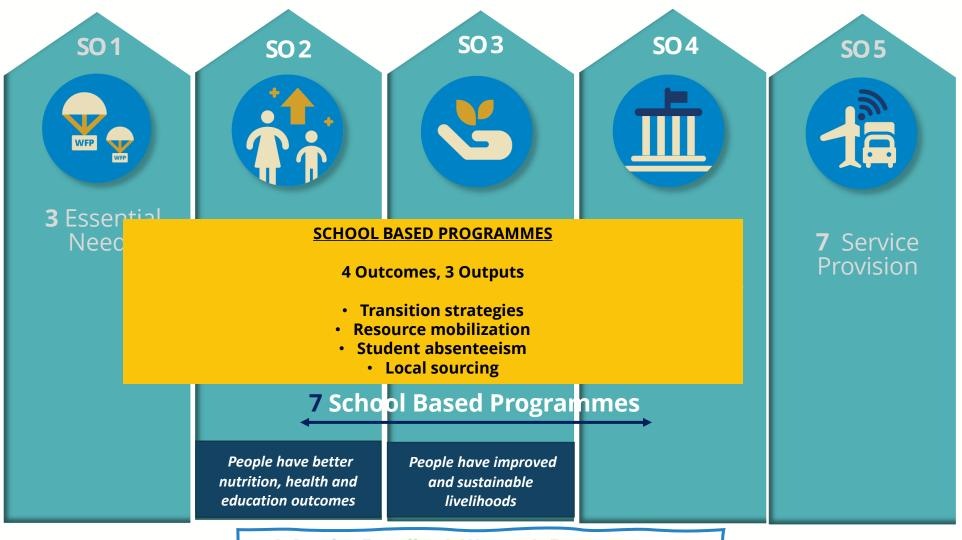
3 Gender Equality & Women's Empowerment
1 Conflict Sensitivity
1 Nutrition Integration

food and nutrition

needs

education outcomes







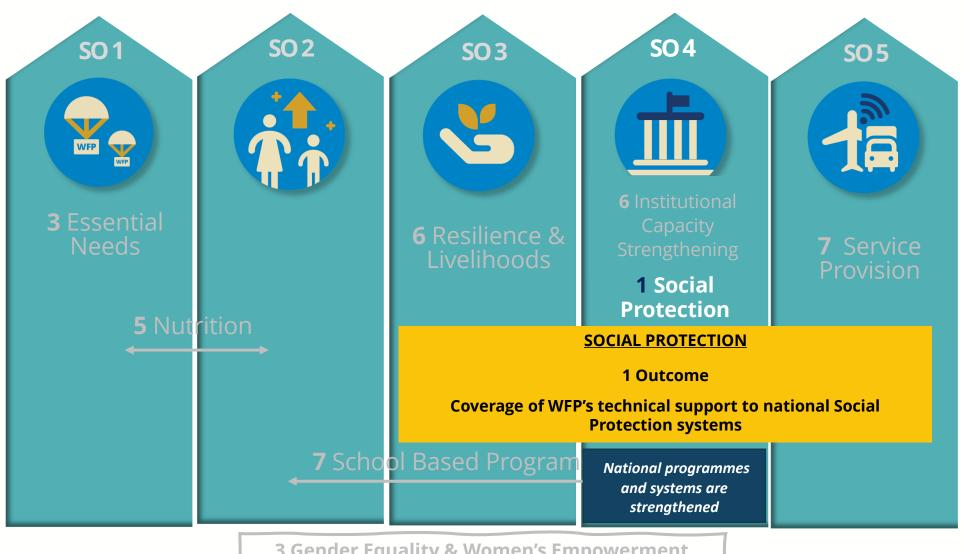






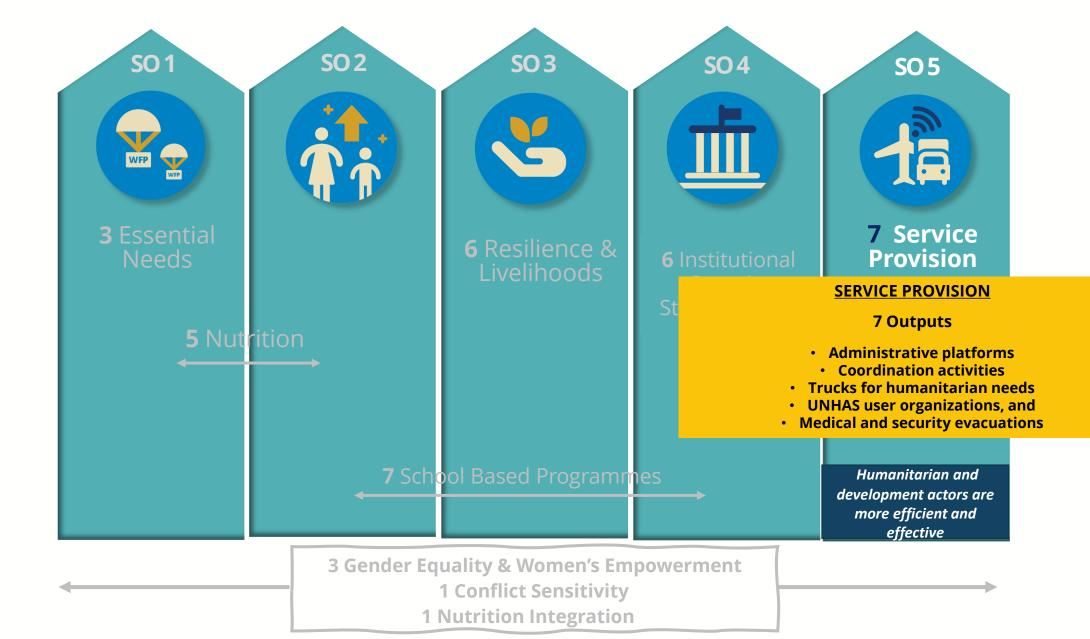
# 40 Additional Indicators: By thematic area and SO












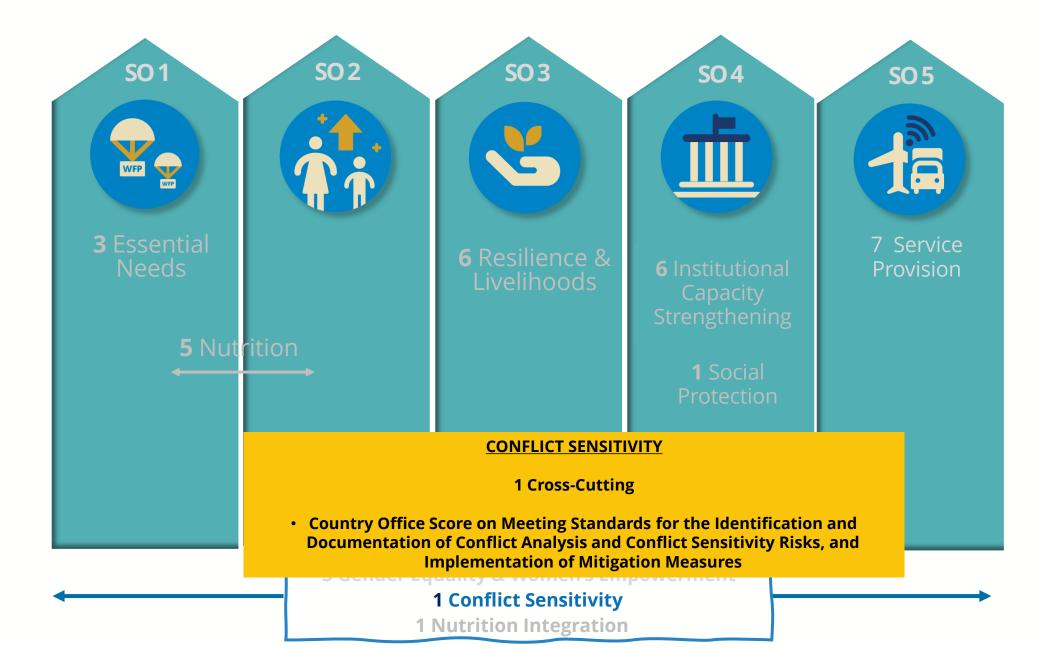




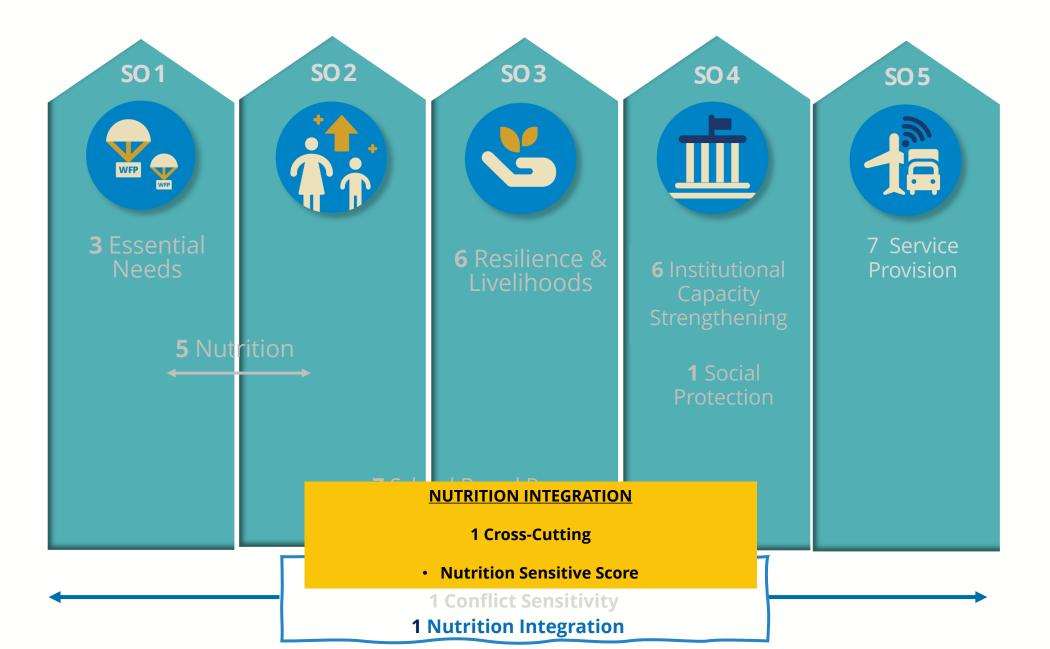
**3 Gender Equality & Women's Empowerment** 

1 Conflict Sensitivity
1 Nutrition Integration



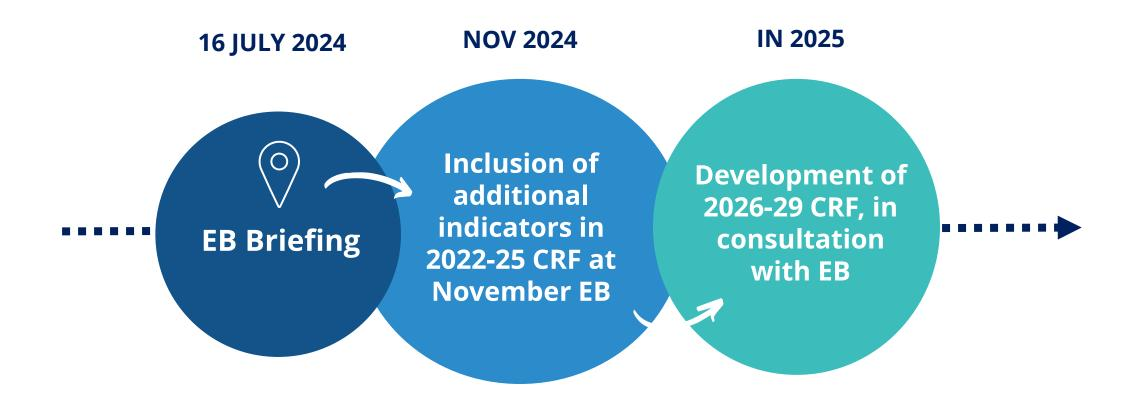






## **NEXT STEPS**





# OPEN DISCUSSION & FEEDBACK



LIST OF ADDITIONAL IN	DICATORS (please refer to the provided <i>Supplementary note</i> for a full list of indicators and their methodologies)
Programme area	Outcome indicator
Food security and essential needs	Percentage of Essential Need Items Available to Beneficiaries in the Targeted Markets where WFP Operates Percentage Increase in Purchasing Power of WFP Voucher Beneficiaries Percentage of school-aged children meeting minimum dietary diversity score
Nutrition	Number of new or adapted national social protection programme made HIV/TB-sensitive as result of WFP's support  Number of new or existing legislative instruments, standards or policies for fortified staple foods endorsed as result of WFP capacity strengthening support  Percentage of individuals practicing recommended healthy diet behaviour (Indicator repeated under SO.1, SO.2, SO.3 & SO.4)  Number of new or existing legislative instruments, standards or policies for fortified staple foods developed/adapted with WFP capacity strengthening support
School-based programmes	Resources mobilized (USD value) for national school Health and Nutrition/including School Feeding programmes with WFP capacity strengthening support and/or advocacy Percentage of children absent from school due to ill-health Percentage of Milestones in SABER-based implementation plan (related to full SABER exercise or Pre-Screening Tool) that have been fully met Transition strategy for School Health and Nutrition/including School feeding fully implemented by national stakeholder and WFP
Resilience & Livelihoods	Shock Exposure Index (SEI) Proportion of people engaged in Income generating activities (IGA) as a result of skills development trainings (FFT) Resilience Capacity Score (RCS)
	Number of people covered (WFP indirect beneficiaries) by national social protection systems or programmes to which WFP provided technical support Transition strategy for programmes or other system components contributing to Zero Hunger and other SDGs developed with WFP capacity strengthening support
Institutional Capacity Strengthening	Number of policies and legislative instruments contributing to Zero Hunger and other SDGs created or adapted by national stakeholders with WFP capacity strengthening support  Number of national policies, strategies, programmes and other system components contributing to Zero Hunger and other SDGs that have benefitted from WFP capacity strengthening support  Number of Enhanced Programme Designs, Processes, and Platforms Contributing to Zero Hunger and other SDGs Implemented at Scale by National Organizations Following WFP Capacity Strengthening Support
	Number of enhanced business processes contributing to Zero Hunger and other SDGs implemented at scale by national stakeholders following WFP capacity strengthening support  Transition strategy for programmes or other system components contributing to Zero Hunger and other SDGs fully implemented by national stakeholder and WFP
Output category	Output indicator
A. Resources transferred	Number of women, men, boys and girls receiving food/cash-based/commodity vouchers/individual capacity strengthening transfers through actions to protect against climate shocks Quantity of food provided to people and communities through actions to protect against climate shocks Total value of cash transferred to people through actions to protect against Climate Shocks
C. Capacity development and	Number of girls and boys receiving food/cash-based transfers/commodity vouchers/capacity strengthening transfers through school-based programmes* (complementary with UNICEF, UNHCR, WFP)  Percentage of Retailers with Overall Good Performance Score
technical support provided  N. School feeding provided	Value of school meal items sourced from smallholder farmers/other local actors Volume of school meal items sourced from smallholder farmers/other local actors
H. Shared services and platforms provided	Number of organizations engaged in cluster coordination activities/forums Number of destinations/service locations served Number of active UNHAS user organizations Number of timely medical and security evacuations performed Number of timely medical and security evacuations performed Number of partners using Admin Platform to deliver services to beneficiaries USD Value of Efficiency Gains generated using the UN Booking Hub for external partners Number of trucks deployed under Global Fleet service provision scheme in response to humanitarian needs
Cross-cutting Result	Cross-cutting indicator
Conflict Sensitivity	Country Office Score on Meeting Standards for the Identification and Documentation of Conflict Analysis and Conflict Sensitivity Risks, and Implementation of Mitigation Measures
Gender equality and women	Proportion of women and men in WFP food assistance decision-making entities who report meaningful participation Proportion of women and men reporting economic empowerment
empowerment	Proportion of Country Strategic Plan (CSP) activities contributing systematically to advance gender equality in the context of food security and nutrition