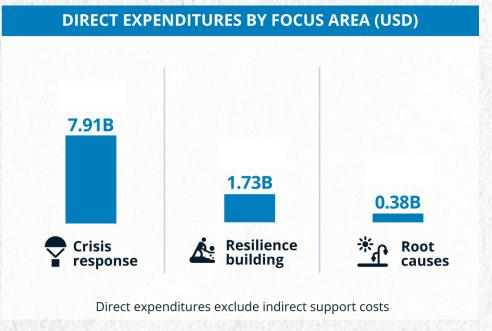


ANNUAL PERFORMANCE REPORT 2023

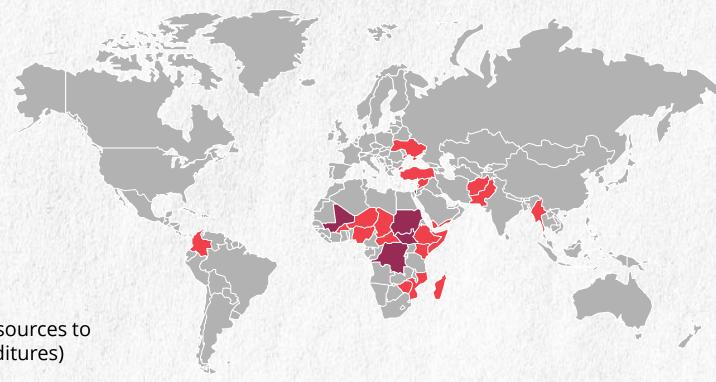
Executive Board - Annual Session

LIVES **CHANGING** LIVES

In an extremely resource-challenged year, expenditures were concentrated on humanitarian response while key resilience work continued



- Country offices **prioritized** the allocation of most resources to crisis-related programmes (79% of total 2023 expenditures)
- Responded to 47 sudden-onset emergencies in 32 countries with active corporate attention or corporate scale-up status in 2023
- Increases in resilience building expenditures reflected the increase in resilience funding from governments and donors.





Beneficiary reach and transfers



BY YEAR

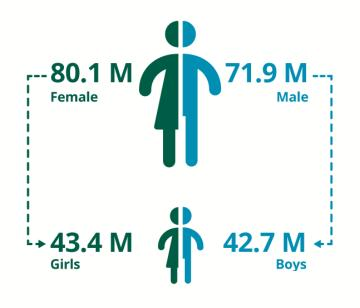
Total number of people reached in **2023**



Persons with disabilities: 13.6 million

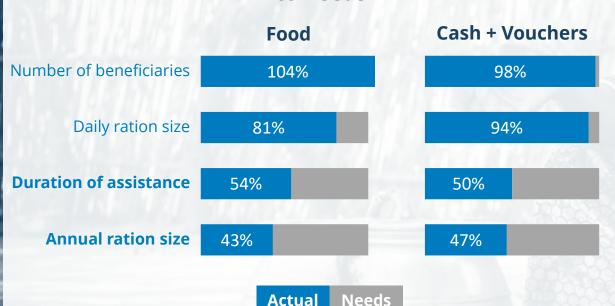


BY SEX AND AGE



Impact of reduced assistance on our beneficiaries

Comparison of actual unconditional resource transfers to needs



Access constraints and funding gaps were the main reasons for reduced duration and intensity of assistance compared to the plan.

Strengthened **targeting**, **prioritization**, **monitoring** and **risk assurance systems** and processes helped country offices in the difficult task of deciding on the reduction of assistance and ration cuts.

Meeting WFP's high-level targets was challenging, with opportunities to improve in 2024

SO1 - Saving lives in emergencies

HLT Indicator Performance

33%

17%

50%

Key Achievement



103M

people reached through emergency assistance

SO2 - Improved nutrition

HLT Indicator Performance

20%

80%

Key Achievement



women and children reached to prevent and treat malnutrition in the first 1,000 days of life

SO3 - Improved livelihoods

HLT Indicator Performance

100%

Key Achievement



19.9M

people assisted to develop more resilient livelihoods

SO4 - Strengthened national systems

HLT Indicator Performance

100%

Key Achievement



countries enabled to improve their national social systems toward zero hunger

SO5 - Strengthened humanitarian and development action

HLT Indicator Performance

100%

Key Achievement



partners supported through all supply chain services

Key Challenges

5 countries experienced famine in 2023



Just 1.4 percent of in-kind rations were fully nutritionally adequate



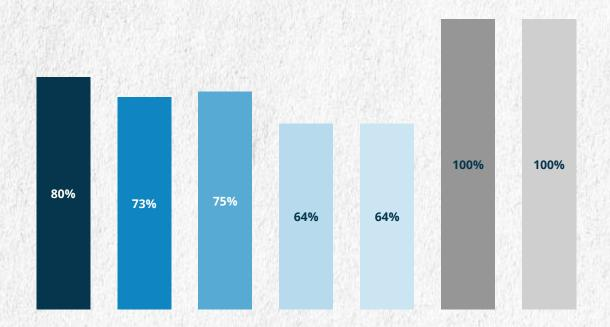
Comprehensive packages of school health and nutrition services were lacking

<25% ≥25-50% ≥50-75% ≥75%

*share of indicators by performance threshold

Operational achievements were facilitated by management results





- **PSA savings**
- WFP's re-organization
- **Re-assurance project**
- **Efficiency Gains**

1 - Effectiveness in emergencies 4 - Effective funding for zero hunger 6 - Leverage technology

- People management 5 - Evidence and learning

- Engage in effective partnerships

7 - Leverage innovation

