

2022 Edition

# THE STATE OF THE HUMANITARIAN SYSTEM


WFP Executive Board | 31 October 2022







#### 15 years of monitoring performance


The longest running evidence base on the performance of international humanitarian action











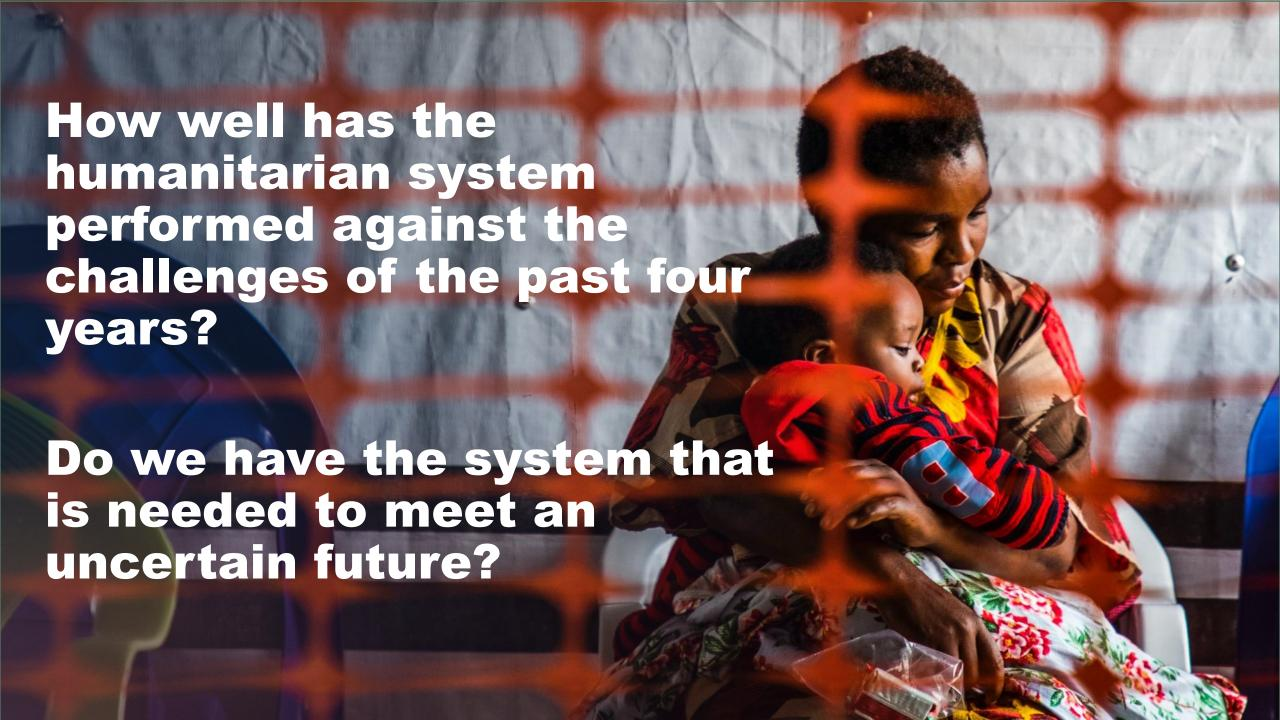
2007-2009

2010-2011

2012-2014

2015-2017

2018-2021



1

The demand for humanitarian action: crises, caseload & context

2

The size and capacity of the humanitarian system

3

Performance of the system

4

Change and contestation



# The demand for humanitarian action: Crises, caseload & context

# Four years of crises

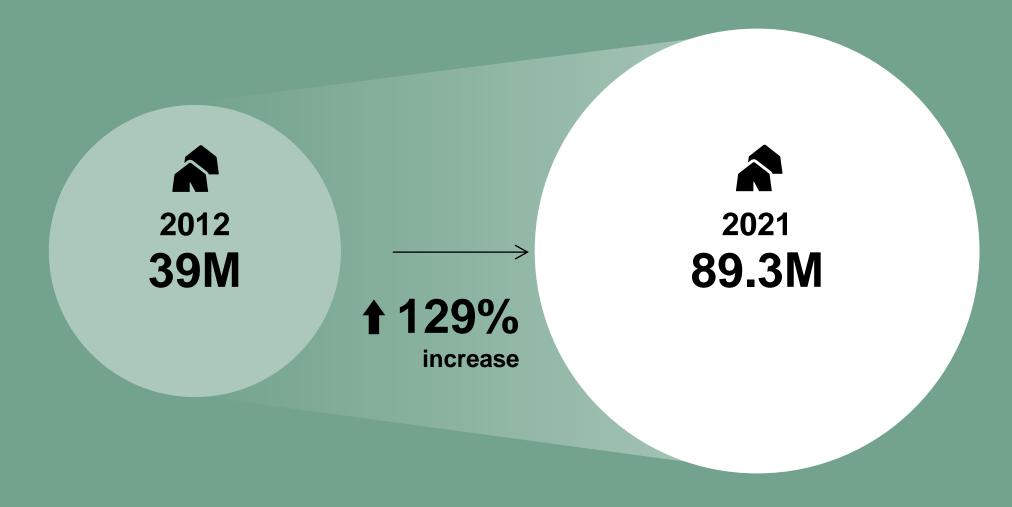
**Ongoing conflicts** 

**Climate crisis** 

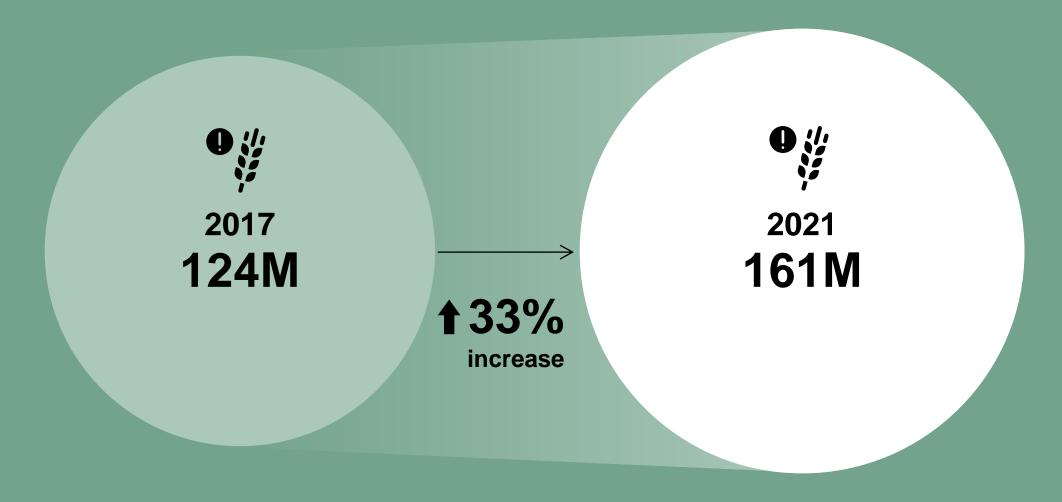


Source: © Masaru Goto / World Bank; IMF Photo/K M Asad; © European Union, 2021 (photographer: Olympia de Maismont). Covid: World Bank Photo Collection: Madagascar - Tests (9)

#### Displacement more than doubled



#### Acute food insecurity has risen

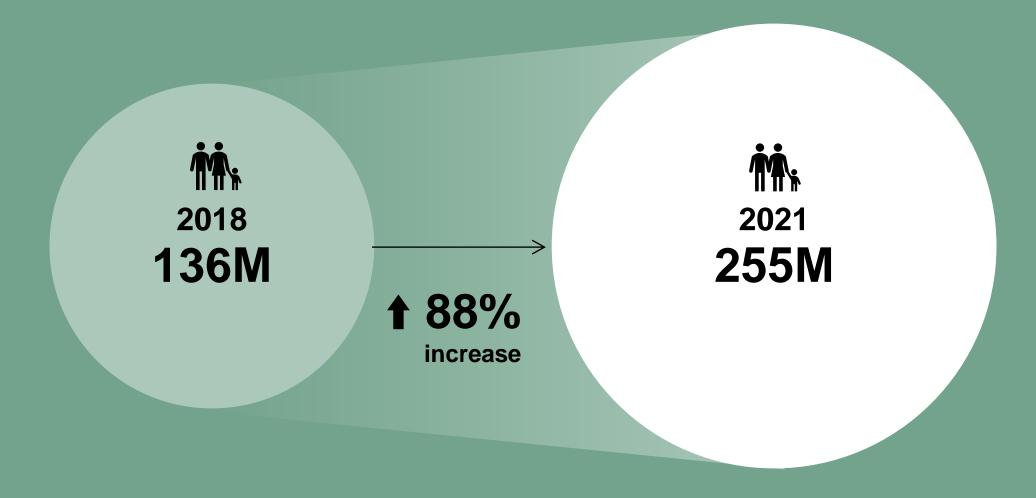


#### COVID-19

- Impacts of lockdowns/restrictions more severe than the virus
- Sharp increase in protection risks and education needs
- 97 million estimated to have been pushed below extreme poverty line

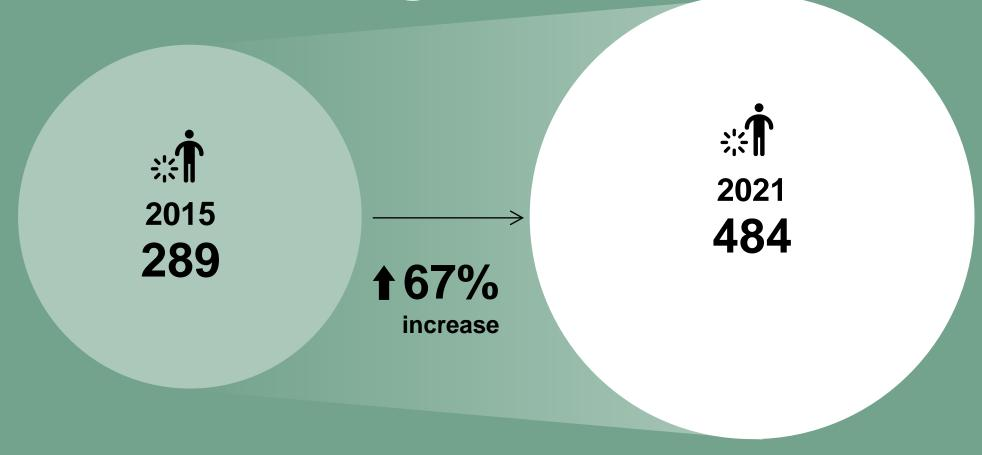


#### More people in need

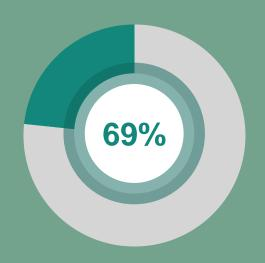




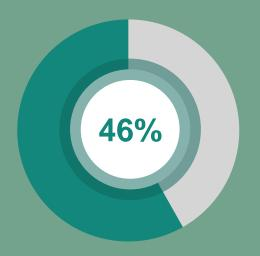
Number of aid workers being attacked is rising



## In 2021 the system reached an estimated 106 million people, equivalent to:



% of those targeted for assistance



% of those estimated to be in need of assistance





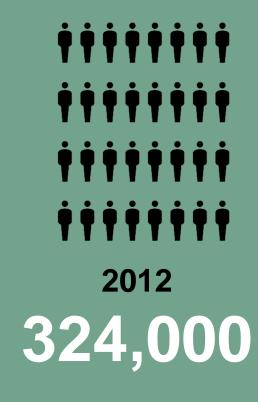


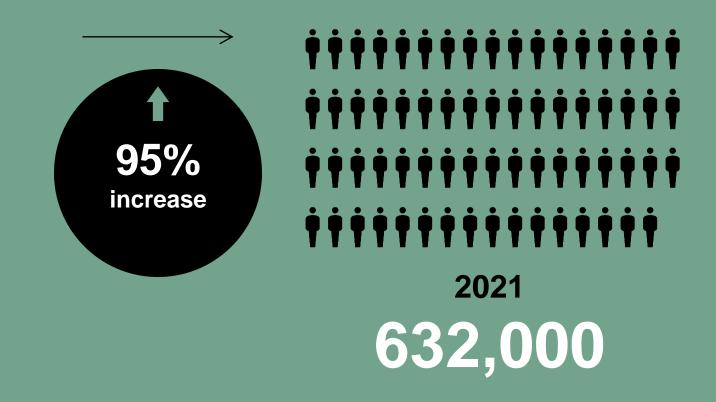
# The size and capacity of the humanitarian system

What is the system?

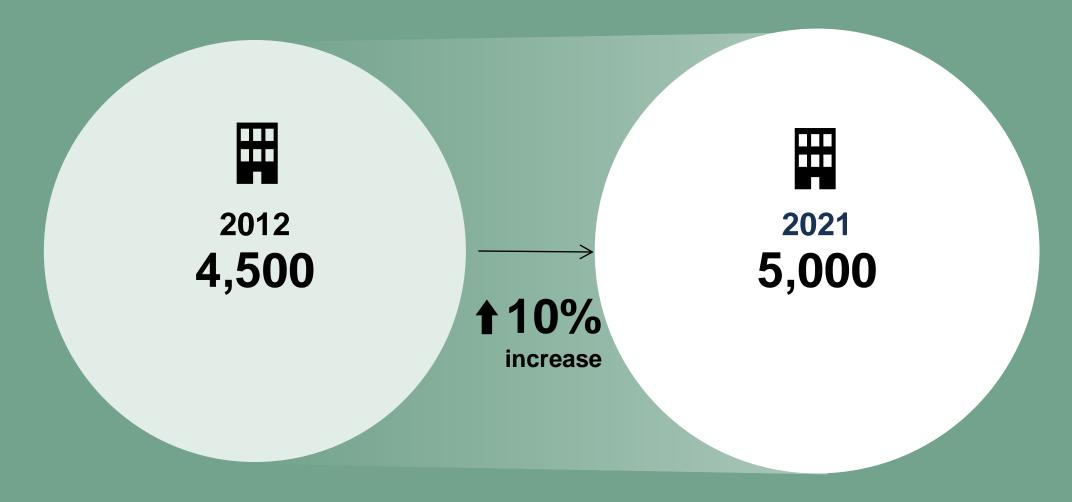


#### There are more staff....





#### ...working for more organisations



#### Funding doubled over a decade

International humanitarian assistance (in \$billion)



Source: Development Initiatives (DI) based on Organisation for Economic Co-operation and Development (OECD) Development Assistance Committee (DAC), UN Office for the Coordination of Humanitarian Affairs (OCHA) Financial Tracking Service, UN Central Emergency Response Fund (CERF) and DI's unique dataset for private contributions.

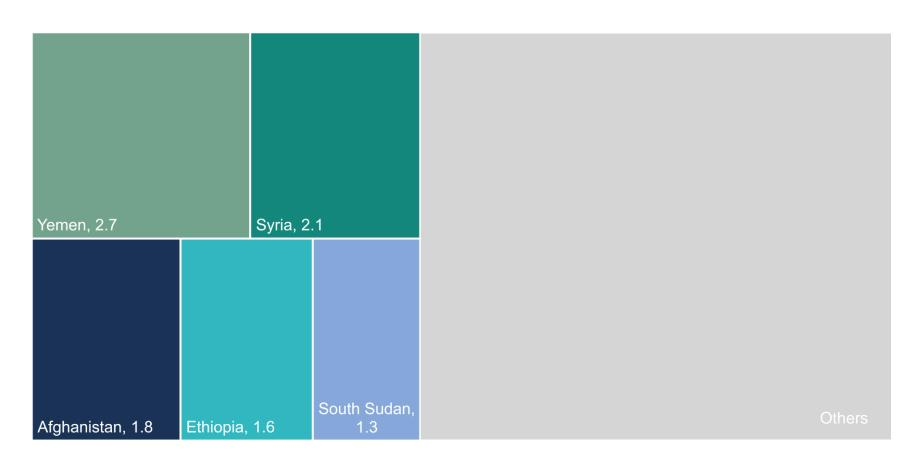
### ... but funding didn't keep pace with requirements

Funding and unmet requirements, UN-coordinated appeals, 2012–2021



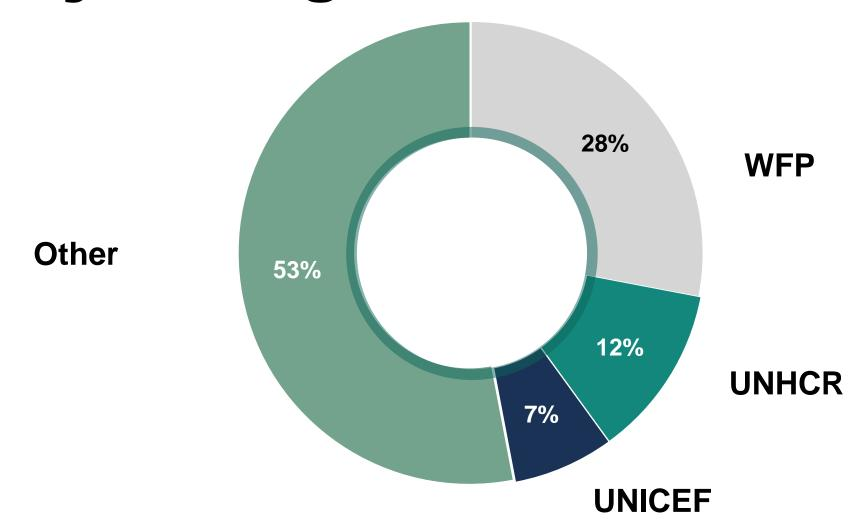
### Concentration to a handful of countries

Around 40% of aid went to just five countries

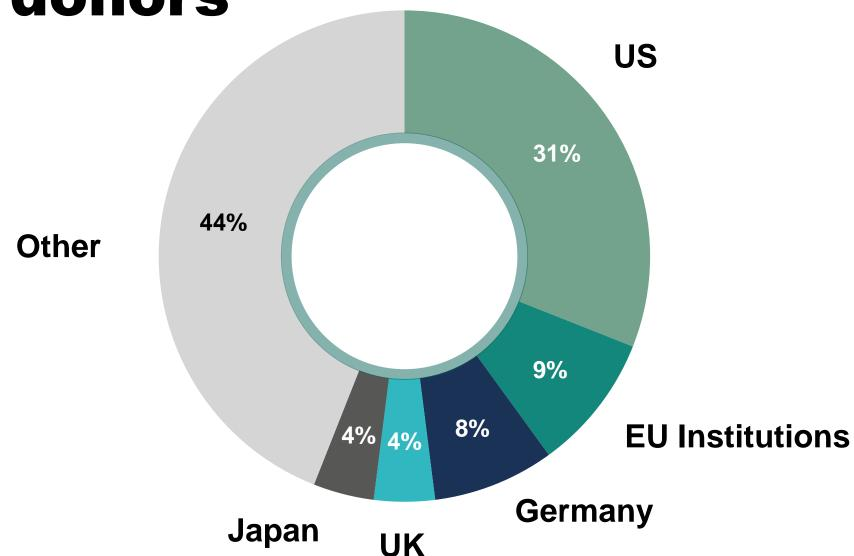


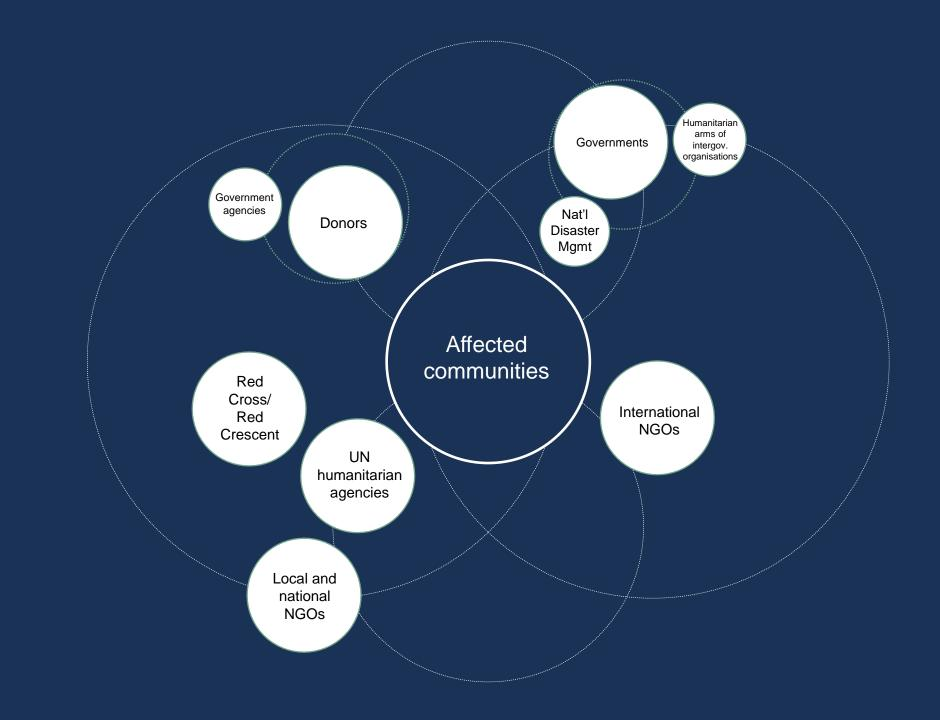
Amount in USD (bn)

## 47% of funding over 2018-2021 went directly to 3 agencies



In 2021, 57% of funding provided by top 5 donors





Growing awareness of other sources of support...



...but little complementarity

#### **Section 2: Summary**

- The system is bigger than ever before, but not at the capacity required to address rising caseload
- Different countries/crises fare very differently in terms of support they receive
- Funding base still in need of diversification
- Outreach is improving, but has not meaningfully shifted how the system connects with other sources of support to people in crisis

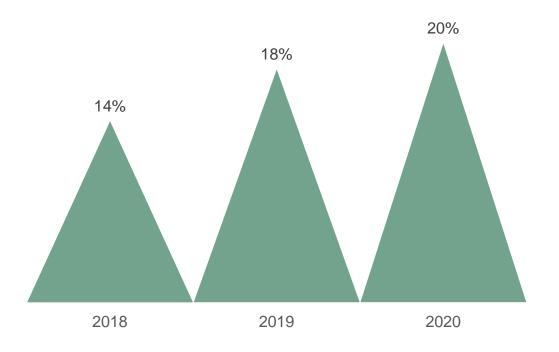




## The performance of the system

#### Cash: effective and growing

Proportion of funding for humanitarian cash and voucher assistance out of total IHA, 2018-2021



#### Positive outcomes





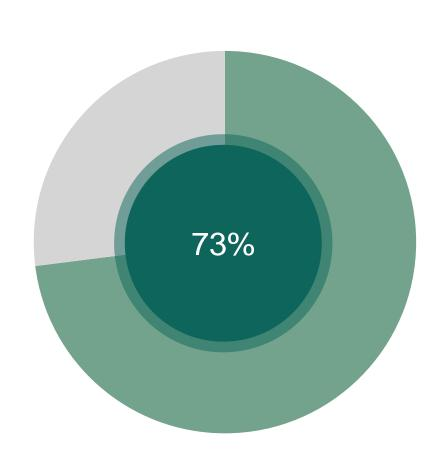
Increased feelings of dignity

Lower morbidity for children under five

Decline in child labour & early marriage

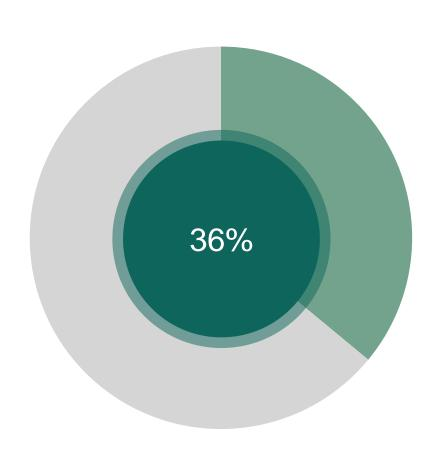


### How well did the system treat affected people?



73% of aid recipients said they were treated with respect and dignity

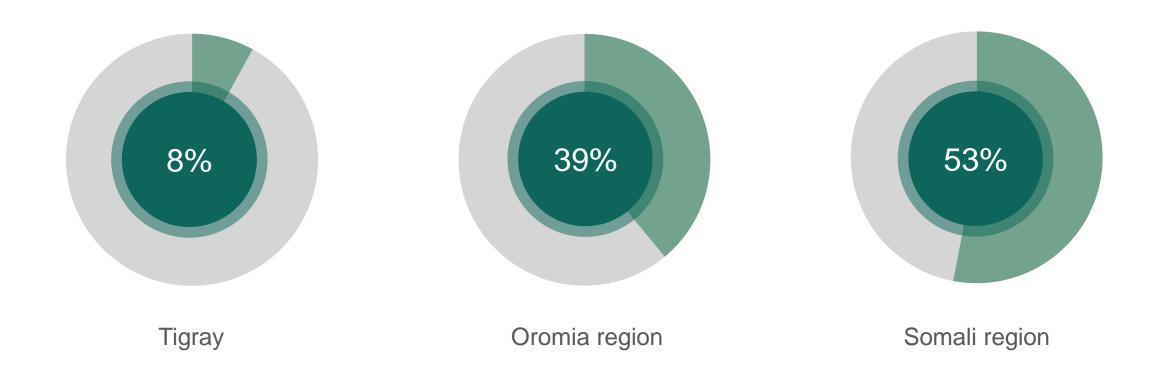
## What affected people want to know: does aid go to the right people?



Only 36% of recipients said aid went to those who needed it most.

## Shrinking space has real impact on people in crisis

Were you satisfied with the amount of aid you received?



## New and old targeting challenges

- Confusion about criteria
- Different ideas of fairness
- Interference and diversion
- Applying gender, age, disability guidelines



#### Engagement leads to better performance

Survey respondents consulted about the aid they were receiving were:

7474

times

more likely to say that aid addressed their priority needs

2.5

times

more likely to say that the amount of aid was sufficient

2-7

times

more likely to say that the aid they received was of good quality

## COVID slowed engagement progress

Only one in three aid recipients said they could provide feedback or complain...

... the same as in 2018



## & protracted nature of crises is impacting relevance

34% of aid recipients said aid addressed their priority needs...

... Slightly less than 2018 (39%)





## **Change and contestation**

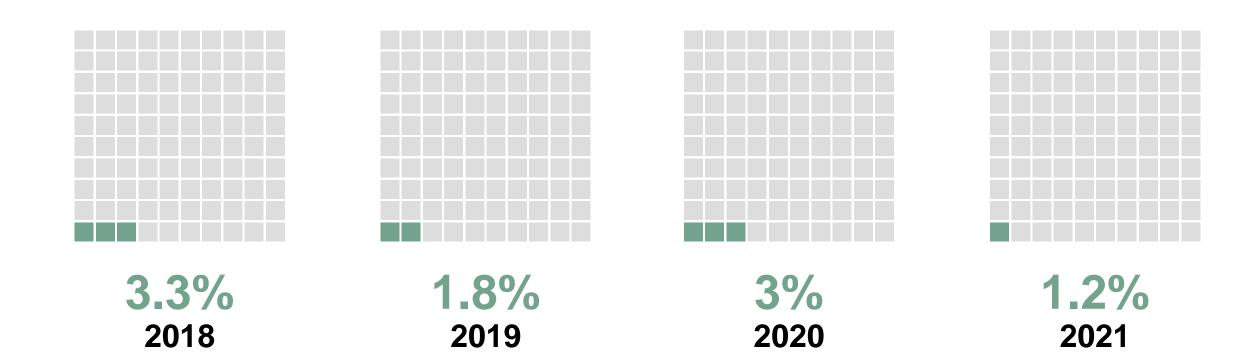
#### A step change in nexus thinking

People in protracted crises said aid didn't give long-term solutions

Multiple initiatives after 'triple nexus' recommendation

But three quarters of practitioners said nexus progress was only 'fair' or 'poor'.

## Direct international humanitarian funding to national and local actors, 2018–2021





#### Taking stock

#### What have we learned?

#### In sum, the system:

- Is larger but not in proportion to the size of the problem
- Is effective but narrowly so
- Affected people still not at the centre
- Is evolving, but slowly
- Is under direct threat





- assertive about the humanitarian imperative
- ambitious for affected people
- humble about the system's role