World Food Programme Fighting Hunger Worldwide

Update on Twinning

Resource Management and Financial Seminar, 9 May 2013



When do we twin?

General Rules on Full Cost Recovery



2004: ED Directive 2004/002



2004: "New Partnerships to Meet Rising Needs"



2007: Updated Directive FD2007/002

When
Governments
of developing
countries,
countries with
economies in
transition and
other nontraditional
donors cannot
meet FCR;

The Emerging Donor Trust Fund can support emerging donors with a maximum of \$1 million per annum;

The eligibility for twinning support (EDMF) is set for countries with GNI per capita of \$2,975 or less;

The eligibility is updated according to the updated OECD/DAC list for countries with GNI per capita of \$3,255 or less.



Why do we twin?







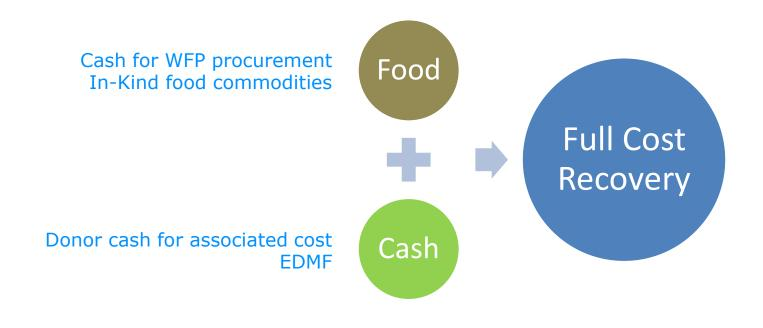
- 1 Increases availability of food and resources to WFP operations
- 2 Leverages more food with less capital cost
- 3 Sources food closer to beneficiaries, cutting costs and lead time
- 4 Effectively broadens WFP's donor base
- 5 Promotes South-South and triangular cooperation



How do we twin?

When a donor is unable to meet Full Cost Recovery:

- 1 Another donor can agree to cover the associated costs
- WFP accesses the EDMF to provide limited/initial funds for twinning





Twinning beneficiaries



Since 2004, **62 recipient countries** received **1.8 million tons** of in-kind food through **\$991 million** in twinning partnerships



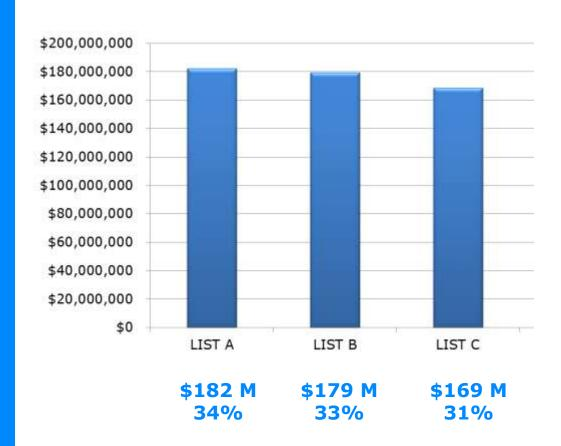
In-Kind twinning



Since 2004, **45 governments** provided WFP with **1.8 million tons** of in-kind food commodities valued at **\$540 million**



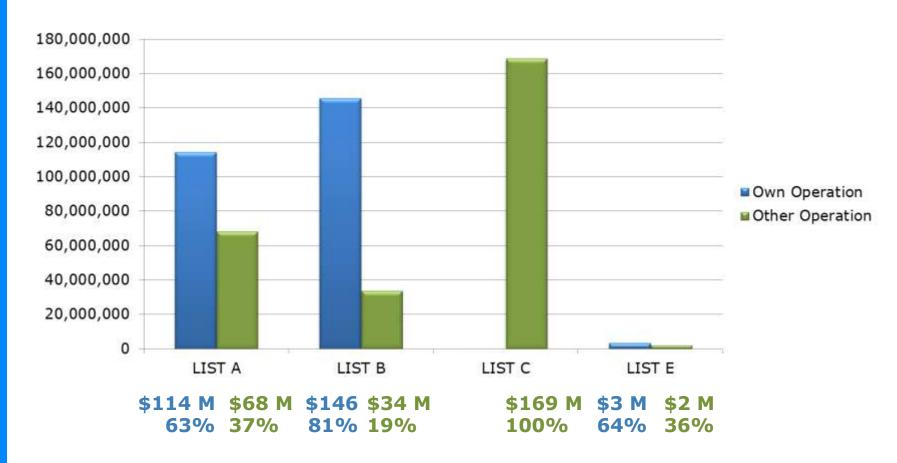
Distribution of Twinning In-Kind



More than 98% of in-kind food twinned was donated by member states in List A, B and C



Distribution of Twinning In-Kind



Approximately half of the in-kind food twinned were donated by recipient governments for its hosted operation



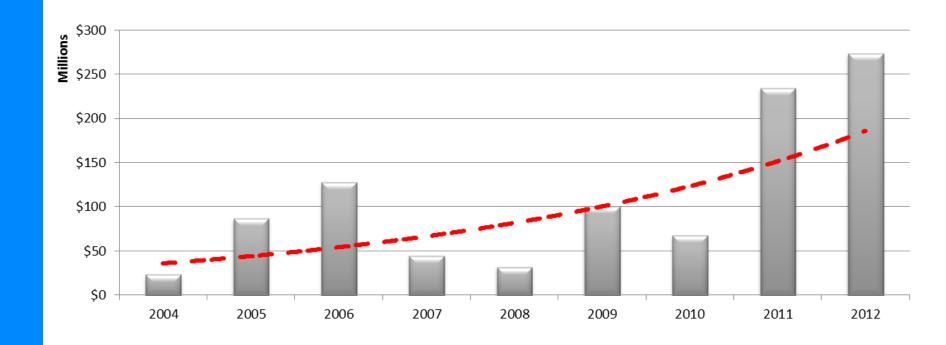
Cash twinning



Since 2004, **53 governments and funds** invested **\$450 million** in twinning arrangements through WFP



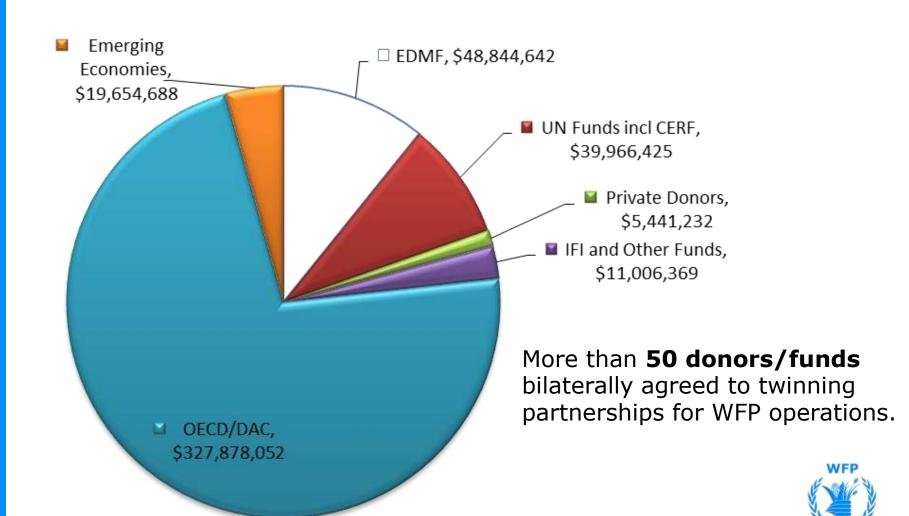
Total Twinning Value by Year



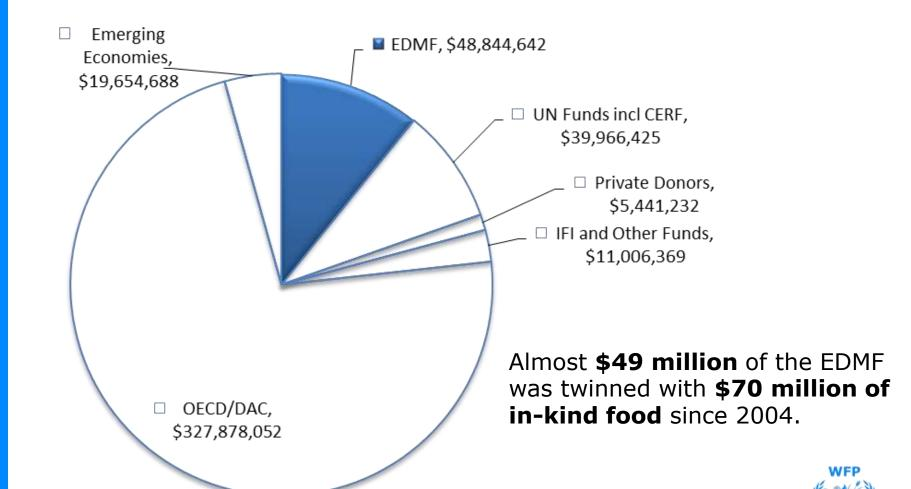
The frequency and volume of twinning partnerships has grown, reaching **historical levels in 2012**.



Bilateral Twinning Arrangements



EDMF Twinning Support



Thank you

