Syria2016 Second Quarterly Operational Briefing

Presentation to the WFP Executive Board

WFP Rome Auditorium | 26 April 2016



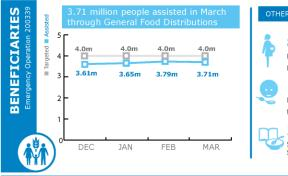
ashboard

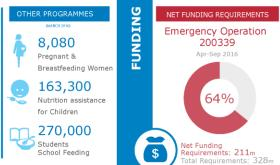
ency

Emerge

Syria

March 2016





4.8 8.7 million in need of Food & Livelihood Support

6.5 million IDPs

the part of WFP concerning the legal or constitutional status of any country, territory, city or sea, or concerning the delimitation of its frontiers or boundaries. eWorld Food

Programme 2016

OPERATIONAL CHALLENGES





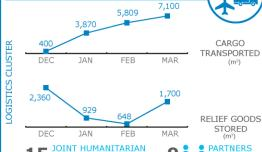


Insecurity

Humanitarian Access

Resources

COMMON SERVICES 5,809



15 JOINT HUMANITARIAN IN March 2016

2016 CLUSTERS & SECTORS







SERVED

IN March 2016



Received**: 95.4m

Requirements: 652.7m





Requirements: 12m

*These figures cover only WFP's share in the sector

**These figures exclude carry-over from 2015

Source: PGG, 07 April 2016

Requirements: 1.3m

WFP LEVEL 3 EMERGENCY

SINCE 14 DECEMBER 2012

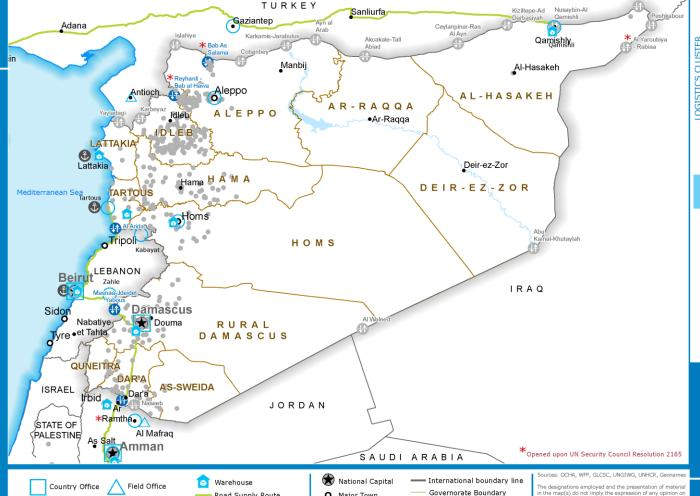
IASC LEVEL 3 EMERGENCY

Check the SITUATION REPORT

https://www.wfp.org/countries/syria

Produced by the WFP Operations Centre (OPSCEN)

This dashboard is based on best available information at the time of production. Future updates may vary as new information becomes available.



O Major Town

Road Supply Route

Open Border Crossing Point

Closed Border Crossing Point

Food Distributions Points

(December 2015)

Sub Office



0 בם 2 0 CoV O ᄀ Ú 0 S Februar 0 ۵ es cto 0 S ਰ 0 FO ... Crisis Syria

Map Reference:

SYR_AOI_WFPResponse_A4L_20160412

Intermediate Town

Warehouse

Sub Office

- Sub-District Boundary

0 9

0 -

Cizre-Kiziltepe-Ad Sanliurfa Darbasiyah Peshkabour Gaziantep Ayn al Qamishli Ceylanpinar-Ras Arab Al Ayn Karkamis-Jarabulus Akcakale-Tall Abiad Al-Hasakeh Mosul Antioch Karbeyaz Yayladagi IDLEB Deir-ez-Zor MEDITERRANEAN SEA HA MA TARTOUS A 0 R Kamal-Khutaylah H O M S LEBANON Beirut Sector Response - February Cycle eople in Need Percentage RURAL DAMAS UNDOF (HNO - 2016) Sidon area of food assistance operation Aleppo 2,076,714 1,453,636 790,755 333,652 1,124,407 77% 447,865 67,280 355,652 422,932 94% Al-Hasakeh 571,027 Nabatiye et Tahta Ar-Raqqa 504,528 504,528 0% Tyre As-Sweida 188,494 117,478 50.265 10,486 60,751 52% 137% 696,258 414,403 388,955 178,934 567,889 Damascus Dar'a 393,487 227,673 293,855 51,497 345,352 152% Deir-ez-Zor 555,179 555,179 0% QUNEITRA SWEIDA Hama 864,677 628,593 272,880 192,573 465,453 74% 429,090 475,230 106,052 581,282 135% Homs 553,901 ISRAE Idleb 587,982 277,455 469,735 227,365 697,100 251% Ar Rotha Lattakia 180,876 123,220 155,000 106,029 261,029 212% Quneitra 46,856 35,954 72,775 22,500 95,275 265% Rural Damascus 1,111,516 821,600 113% 633,550 294,063 927,613 STATE OF 74% Tartous 403,445 314,344 178,755 55,000 233,755 8,734,940 PALESTINE Az Zarqa' *Others include ICRC, UNRWA and 28 NGOs Area of Influence (OCHA, 28-03-2016)* National Capital Active Border Crossing Date Created: 13 Apr 2016 Data sources: Whole of Syria Food Security Sector, Country Office Contested Areas Contact: fawad.raza@wfp.org@wfp.org WFP, UNGIWG, GeoNames, GAUL Inactive Border Crossing Government (SAA) Website: www.wfp.org O Major Town ISIS-affiliated groups Prepared by: Amman Support Office-GIS The designations employed and the presentation of material in the

Kurdish Forces

Non-state armed groups and ANF

*Darker shade refer to the sub-district reached

map(s) do not imply the expression of any opinion on the part of WFP concerning the legal or constitutional status of any country, territory, city or sea, or concerning the delimitation of its frontiers or boundaries.

© World Food Programme 2016

25



EMOP 200339

Emergency Food Assistance to People Affected by Unrest in Syria October 2011 - December 2016



4 million.5

People Targeted per month



General Food Distribution



3.87 million

People reached in March



USD 2.8 billion

Overall budget to cover needs



Commodity-based Vouchers



USD 1.4 billion

received



Nutritional Support Education Support



USD 205 million

6-month net funding requirements (April - September 2016)



SO 200788

Logistics and Telecommunications Augmentation and Coordination to Support Humanitarian Operations in Syria

January 2015 - December 2016



USD 11.3 million

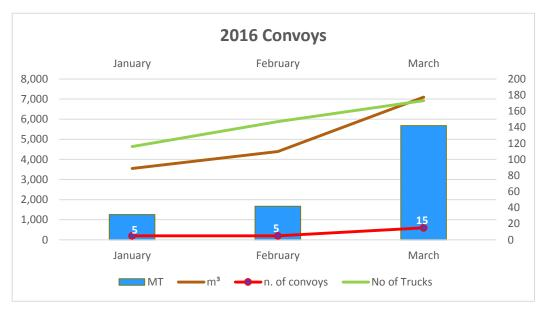
budget to cover needs



USD 24.4 million

received

Logistics Cluster



Emergency Telecommunications Cluster

*


SO 200950

WFP Air Deliveries to Provide Humanitarian Support to Besieged and Hard to Reach Areas in Syria February 2016 - May 2016

\$\text{USD 18.2 million}\$ budget to cover needs



Deir Ezzor Airdrops Operation





256 in-country and corridors

32 International 224 National



Country Office in Damascus

Sub-Office in Qamishly

Sub-Office in Aleppo

Sub-Office in Homs

Sub-Office in Tartous

Sub-Office in Damascus

Sub-Office in Gaziantep

Sub-Office in Amman

Sub-Office in Beirut

Sub-Office in Mersin



7 warehouses in the country



Cooperating Partners

34

- Syrian Arab Red Crescent
- Aga Khan Foundation
- Action Contre la Faim
- 21 national charities
- 2 INGOs facilitating cross border deliveries from Jordan
- 8 INGOs facilitating cross border deliveries from Turkey