

Executive Board First Regular Session

Rome, 14-16 February 2011

DRAFT COUNTRY PROGRAMMES

Agenda item 7

For consideration



Distribution: GENERAL WFP/EB.1/2011/7/3
14 January 2011
ORIGINAL: ENGLISH

DRAFT COUNTRY PROGRAMME CAMBODIA 200202 (2011–2016)

This document is printed in a limited number of copies. Executive Board documents are available on WFP's Website (http://www.wfp.org/eb).

NOTE TO THE EXECUTIVE BOARD

This document is submitted to the Executive Board for consideration

The Secretariat invites members of the Board who may have questions of a technical nature with regard to this document to contact the WFP staff focal points indicated below, preferably well in advance of the Board's meeting.

Regional Director, ODB*: Mr K. Oshidari tel.: 066513-3063

Liaison Officer, ODB: Ms S. Izzi tel.: 066513-2207

Should you have any questions regarding matters of dispatch of documentation for the Executive Board, please contact Ms I. Carpitella, Administrative Assistant, Conference Servicing Unit (tel.: 066513-2645).



^{*} Regional Bureau Bangkok (Asia)

EXECUTIVE SUMMARY



Cambodia has achieved impressive economic growth since the mid 1990s and made solid progress in reducing national poverty. Nonetheless, the prevalence of food insecurity and undernutrition remains high, with 18 percent of the population living below the food poverty line and a chronic malnutrition rate of 40 percent among children under 5. Access to sufficient and diverse types of food remains a major concern for the most vulnerable. Yet Cambodia also faces opportunities to address these challenges: economic growth projections are optimistic, agricultural productivity is increasing and the food security policy platform is dynamic, with social protection a high national priority.

In support of government efforts to tackle food security challenges, the country programme focuses on food-based social safety nets in the sectors of education, nutrition, and productive assets/livelihoods support. These interventions will use WFP's experience and comparative advantage to attain more sustainable food-security outcomes through high-impact activities using traditional and innovative instruments based on more durable models. In this context, WFP will make three major transitions during the course of the country programme: from recovery to development; from food aid to food assistance; and from implementing to becoming an enabler of longer-term, nationally owned food-security solutions.

The objectives of the country programme are to: i) improve the food and nutrition security of the most vulnerable households and communities in ways that build longer-term social capital and physical assets; and ii) develop models and capacities that promote sustainable food security systems. They are consistent with the United Nations Development Assistance Framework outcomes.

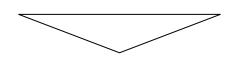
The country programme addresses WFP Strategic Objectives 2, 4 and 5. It contributes to the Cambodia Millennium Development Goals 1, 2, 3, 4, 5, 6 and 7.

² Cambodia Millennium Development Goals 1 – Eradicate extreme poverty and hunger; 2 – Achieve universal nine-year primary education; 3 – Promote gender equality and empower women; 4 – Reduce child mortality; 5 – Improve maternal health; 6 – Combat HIV/AIDS, malaria and other diseases; and 7 – Ensure environmental sustainability.



¹ Strategic Objective 2 – Prevent acute hunger and invest in disaster preparedness and mitigation; Strategic Objective 4 – Reduce chronic hunger and undernutrition; Strategic Objective 5 – Strengthen the capacities of countries to reduce hunger, including through hand-over strategies and local purchase.

DRAFT DECISION*



The Board takes note of draft country programme Cambodia 200202 (2011–2016) (WFP/EB.1/2011/7/3), for which the food requirement is 137,586 mt, at a total cost to WFP of US\$131.9 million and authorizes the Secretariat to formulate a country programme, taking into account the observations of the Board.

* This is a draft decision. For the final decision adopted by the Board, please refer to the Decisions and Recommendations document issued at the end of the session.

WFP

SITUATION ANALYSIS

1. After decades of conflict and instability, Cambodia has progressed since the mid-1990s from a fragile state to a dynamic emerging economy of the Association of Southeast Asian Nations (ASEAN). The country has achieved impressive annual economic growth of 8 percent on average since 1993, with a significant reduction in the national poverty rate from 47 percent in 1993 to 30 percent in 2007. However, during the same period inequalities increased,³ with socio-economic disparities widening, notably between rural and urban areas. Cambodia is ranked 124th out of 169 on the United Nations Development Programme 2010 human development index.

- 2. Cambodia has made considerable progress towards achieving its Millennium Development Goals (MDGs) 4, 6 and 9.⁴ Goals 2 and 3 still require much attention, and Goals 1, 5 and 7 are facing significant challenges and require major investments.⁵
- 3. Since the late 1990s, Cambodia has produced a rice surplus,⁶ but food insecurity and undernutrition remain prevalent. The Government estimates that 18 percent of the population live below the food poverty line, while the Food and Agriculture Organization of the United Nations (FAO) estimates that 22 percent are undernourished.⁷ A 2008 national household survey found stunting prevalence close to 40 percent and underweight prevalence near 30 percent.⁸

Food Security and Livelihoods

- 4. Insufficient access to food is a major cause of food insecurity in Cambodia. Malnutrition is further related to inadequate access to sufficient and diverse types of food, inadequate health services, poor sanitation, and maternal care and child feeding practices. The 2009 United Nations Cambodia Common Country Assessment (CCA) found that despite a national rice surplus and functioning markets, household access to food remains challenging mainly due to low purchasing power. Rural households spend roughly 70 percent of their income on food. Insufficient purchasing power leads households to adopt negative coping strategies to meet food requirements, such as modifying consumption patterns to consume less expensive and less nutritious food, reducing food intake, increasing seasonal migration and child labour, withdrawing students from school, increasing indebtedness and contributing to deforestation.
- 5. WFP's 2008 comprehensive food security and vulnerability analysis (CFSVA) estimated that 11 percent of the population is food-insecure, rising to 18 percent in the lean season. The survey confirmed the correlation between food security, wealth, livelihood, assets ownership and household size. Food-insecure households are more likely to be landless or land poor (45 percent of rural households), tend to rely on agriculture alone (80 percent of

⁹ WFP. 2008. Comprehensive Food Security and Vulnerability Analysis (CFSVA) in Cambodia.



³ The Gini coefficient of income distribution rose from 0.35 to 0.43 between 2004 and 2007.

⁴ In 2003, Cambodia tailored its own MDGs and targets to better reflect the country's situation. Goal 9 – De-mining, unexploded ordnance (UXO) and victim assistance.

⁵ Royal Government of Cambodia. Royal Government of Cambodia 2010 MDG Progress Update (draft). Phnom Penh.

⁶ The Ministry of Agriculture, Forestry and Fisheries reported 3.1 million mt surplus of paddy rice production in 2009/10.

⁷ FAO. 2010 Cambodia Country Profile (based on 2005–2007 data).

⁸ Ministry of Planning. 2008. Cambodia Anthropometric Survey. Phnom Penh.

agricultural production is rice and only 8 percent of crops are irrigated), and have few cash-earning employment opportunities, typically seasonal casual wage labour.

- 6. Hunger in Cambodia is predominantly rural; 92 percent of food-insecure households are in the countryside. The geographic distribution of food and nutrition insecurity varies among provinces and ecological zones. The 2007 WFP/FAO Integrated Food Security and Humanitarian Phase Classification (IPC) categorized 10 of Cambodia's 24 provinces as chronically food-insecure. The 2008 CFSVA identified the Tonle Sap and Plateau ecological zones as those most food-insecure. Of the 14 provinces in these two zones, 9 have a stunting prevalence of more than 40 percent. 8
- 7. Cambodia is highly vulnerable to climate shocks and experiences regular flooding and droughts with negative economic and human development impacts. With more erratic and severe weather patterns predicted for the future, the frequency and intensity of natural disasters are likely to increase, with a potentially serious impact on food security.

Health and Nutrition

- 8. Cambodia has a high child mortality rate with 83 deaths/1,000 live births, or 30,000 under-5 deaths per year. Undernutrition accounts for an estimated 35 percent of deaths in this age group.¹¹
- 9. Undernutrition remains a major public health problem. Among children under 5, 39.5 percent are chronically malnourished (stunted), 28.8 percent underweight and 8.9 percent acutely malnourished (wasted). Diets poor in vitamin A, iron, zinc and other essential micronutrients are common, with more than 65 percent of caloric intake provided by cereals, mainly polished white rice. The prevalence of anaemia is at severe levels in all population groups. Maternal mortality is high at 472 deaths/100,000 live births.
- 10. Sentinel surveillance data show a steady decrease in HIV prevalence in the population aged 15 to 49 years, from 2 percent in 1998 to the 2009 level of 0.7 percent. In 2010, there were an estimated 58,000 people living with HIV (PLHIV), with 40,000 undergoing anti-retroviral treatment.

Education

11. The Government has made significant progress towards achieving universal access to primary education, reaching an official national primary school net enrolment rate of 95 percent. Progress has also been achieved to reduce the gender gap, with the girl—boy ratio increasing from 0.87 in 2001 to 0.91 in 2010.

12. However, on average, only 6 out of 10 children entering primary school continue until grade 6; in rural remote areas the figure drops to 3 out of 10. 14 Cambodia has one of the

WFP Wfp.org

-

 $^{^{10}}$ Note: In 2008 the terminology "chronically food-insecure" was removed from the IPC and replaced by "moderately/borderline food insecure".

¹¹ Black, R.E., Allen, L.H., Bhutta, Z.A., Caulfield, L.E., de Onis, M., Ezzati, M., Mathers, C., Rivera, J., *et al.* for the Maternal and Child Undernutrition Study Group. 2008. Maternal and child undernutrition: global and regional exposures and health consequences. *The Lancet* 371 (9608): 243–260.

¹² Ministry of Planning, 2008. Cambodia Anthropometric Survey. According to the WHO classification, both stunting and underweight levels are therefore "serious" very close to "critical", with wasting levels "serious".

¹³ 62 percent among children under 5, 47 percent of women of reproductive age, and 57 percent of pregnant women. Ministry of Planning. 2005. Cambodia Demographic and Health Survey (CDHS). Phnom Penh.

¹⁴ Ministry of Education, Youth and Sport. 2010. Education Management Information System (EMIS), 2009-2010.

highest drop-out rates in East Asia 15 and the region's largest proportion of economically active children between 10 and 14 years old. 16

The Cambodian primary school gross enrolment rate of 125 percent indicates a serious problem of over-aged children in the education system. ¹⁴ Almost 90 percent of all primary schoolchildren are over-aged with a main contributing factor being late school entry. 17 Over-aged schoolchildren are more likely to engage in labour activities, leading to a cycle of low attendance, high repetition and high drop-out.

Royal Government of Cambodia Policies

- 14. Government policy has undergone comprehensive reform and prioritizes good governance and socio-economic development. The 2009-2013 National Strategic Development Plan (NSDP) articulates the Government's vision to achieve the Cambodia MDGs and reduce poverty. The NSDP proposes to address food security challenges with cross-sectoral investments to improve food access while prioritizing the creation of social safety nets, including some based on food. Food security and nutrition are also addressed in the 2008–2012 Strategic Framework for Food Security and Nutrition (SFFSN) and the 2009–2015 National Nutrition Strategy (NNS). The National Social Protection Strategy (NSPS)¹⁸ sets out the Government's new approach to harmonize and expand social safety net coverage, and to mainstream food insecurity and nutrition in many interventions.
- 15. Highly dependent on official development assistance (ODA) funding, the Government's annual budget for development-oriented social sectors remains stable, but below regional averages. ¹⁹ Few core resources are allocated to non-agricultural food security programmes or nutrition interventions. However, the Government welcomes international assistance to support the development of national capacities, models and systems that can lead to comprehensive and sustainable solutions to food insecurity and undernutrition.

PAST COOPERATION AND LESSONS LEARNED

- 16. WFP has been in Cambodia since 1979, and has acquired significant knowledge of household food security, accumulated extensive field experience and developed strong relationships with the Government and a range of other cooperating partners. These comparative advantages are complemented with reliable resource supply chains and solid knowledge of food markets.
- 17. Since the late 1990s WFP has provided assistance to an annual average of 1 million food-insecure Cambodians in highly food-insecure areas through school feeding; food for work (FFW); and support to vulnerable groups, including pregnant and lactating women, children under 2, households affected by HIV, and tuberculosis (TB) patients. It has always worked closely with national and local authorities, cooperating partners and the private sector.

¹⁹ Ministry of Economy and Finance; World Development Indicators.



¹⁵ United Nations Educational, Scientific and Cultural Organization (UNESCO). 2010. Education for All–Global Monitoring Report 2009. Paris

¹⁶ Inter-agency Study on the Impact of Rising Food Prices on Child Labour in Cambodia May 2009.

¹⁷ UNESCO. 2010. Education for All–Global Monitoring Report 2009. Paris, p. 68.

¹⁸ Not yet approved.

18. School feeding has benefited 500,000 students per year since 2008. A 2010 impact evaluation found that school feeding was an incentive for parents to send their children to school, reduced negative coping mechanisms through value transfer, and helped improve schoolchildren's nutritional status. Its recommendations included expanding the take-home ration (THR) programme aligned with the NSPS, continuing food fortification pilots that increased the nutritional value of the food basket, strengthening partnerships to ensure delivery of comprehensive support packages, and furthering efforts to develop national capacity and sustainable models.²⁰

- 19. A 2010 mid-term evaluation of the mother-and-child health and nutrition (MCHN) programme found qualitative evidence of improved nutritional status of targeted children, increased attendance at antenatal clinics, higher number of deliveries in health centres, and faster post-delivery recovery of mothers where the programme operated. The intervention also catalysed community-based nutrition programmes, helping to link complementary inputs from non-governmental organization (NGO) cooperating partners with local health services. The evaluation recommended that opportunities for improved sustainability be sought through increased partnership, greater alignment with the national nutrition strategies, better linkages to social safety nets and the development of an affordable, locally produced fortified complementary food.
- 20. The food-for-work (FFW) activities beginning in the mid-1990s have built and rehabilitated rural community infrastructure, including over 10,000 km of feeder roads, more than a third of the national tertiary road network. WFP has also developed standards, work norms and management tools now used by the Government and other agencies for labour-intensive community works programmes. A 2010 FFW appraisal mission confirmed that WFP interventions functioned as a safety net and strengthened communities' resilience to shocks through asset creation. The mission noted the need to improve targeting and operational modalities to increase participation of the ultra-poor. It also recommended that the FFW portfolio be expanded to include more projects that addressed climate change.
- 21. Markets and the private sector have an important role in delivering services. By purchasing food in Cambodia through competitive tender, WFP supports local markets and directly benefits producers and traders. WFP's recent market assessments have shown that food markets are functional and well-integrated in most parts of the country. This means that cash or voucher modalities are increasingly relevant in Cambodia and should be tested.

STRATEGIC FOCUS OF THE COUNTRY PROGRAMME

Goal and Purpose

22. The long-term vision of WFP is for all Cambodians to have access to sufficient and diverse food at all times to meet their nutritional needs. This requires integrated and cross-sectoral investments in robust food security systems that can be fully nationally owned by the Government, civil society, private sector and communities. With a particular emphasis on social protection for the most vulnerable, WFP's goal is to support the development of long-term food security systems while addressing immediate food security needs with sustainable models.

²⁰ "Summary Report of the Impact Evaluation of School Feeding in Cambodia" (WFP/EB.1/2011/6-B)



- 23. The country programme (CP) has two objectives:
 - ➤ **Beneficiary level**: To support and strengthen the food and nutrition security of the most vulnerable households and communities in ways that build long-term social capital and physical assets.
 - > Systems level: To build and strengthen models and capacities that promote the development of sustainable food security systems.
- 24. The CP supports outcomes 1, 2 and 5 of the United Nations Development Assistance Framework (UNDAF) 2011–2015²¹ and WFP's Strategic Objectives 2, 4 and 5.
- 25. Building on WFP's strengths and experience, and adapting to the dynamic Cambodia context, the CP will progressively reposition WFP through three transitions:
 - i) **From recovery to development.** This first five-year CP follows years of relief and recovery programmes reflecting the level of stability and security achieved in the country.
 - ii) **From food aid to food assistance.** WFP will expand the modalities it uses to include cash and vouchers in addition to conventional in-kind food transfers.
 - iii) From an implementer to an enabler of national ownership and capacity. WFP will move toward enabling the development of long-term, more sustainable and nationally owned food-security solutions.

Programme Components

- 26. The CP components are areas of recognized WFP strength: food-based social safety nets in the sectors of education, nutrition and productive assets/livelihoods support. They build on experience, incorporate lessons learned from evaluations and reflect consultations with the Government and partners. They seek to achieve both positive food security outcomes and broader development objectives.²² The scale and scope of each component are guided by partners' availability, supply chain efficiencies, opportunities for internal and external integration, WFP's comparative value-added within each sector, and alignment with government and partner priorities and strategies.
- 27. Drawing on the 2008 CFSVA and IPC food security updates, WFP will concentrate its interventions in provinces with high prevalences of food insecurity and malnutrition and with the largest number of food-insecure households. WFP will further target at district and commune levels using statistical modelling cross-referenced with the Cambodia Commune Database. At household level, vulnerability analysis and mapping (VAM) tools will be used in consultation with local authorities, community representatives and cooperating partners who will help identify the most vulnerable people. In support of national efforts to consolidate targeting mechanisms for social protection activities, WFP will seek to align its targeting tools with the Government's Identification of Poor Households ("IDPoor") system.

²³ WFP will initially focus on 12 provinces and could eventually work in other food-insecure provinces.



-

²¹ UNDAF Outcome 1 – More people benefit from, and participate in, economic growth; Outcome 2 – More men, women, children and young people enjoy equitable access to health and education; Outcome 5 – More people, especially the poor and vulnerable, benefit from improved social safety net and social security programmes [...].

²² For example, food scholarships reduce negative coping mechanisms of food-insecure households while promoting government priorities in education and social protection.

28. WFP will continue to engage with line ministries, noting that social protection is a cross-cutting area where WFP adds value by modelling and improving service delivery to food-insecure people. Sharing lessons from field work and programme monitoring and evaluation (M&E), and building an evidence base, WFP will work with counterparts to enhance national food security policies and programmes, and to strengthen national and sub-national institutions and systems needed for nationally owned hunger solutions.

TABLE 1: BENEFICIARIES BY COMPONENT					
Component	Men/boys	Women/girls	Total		
1 – Education	966 717	953 027	*1 919 744		
2 – Nutrition	98 638	150 042	248 680		
3 – Productive assets and livelihood support	333 974	333 982	667 956		
TOTAL	1 399 329	1 437 051	*2 836 380		

^{*} Including 119,712 beneficiaries who will benefit from cash transfers

\Rightarrow Component 1 – Education

- 29. Education leads to improved food security and nutrition and is one of the most successful long-term food security investments.²⁴ With WFP's impact evaluation confirming the positive outcomes of the school feeding programme in Cambodia, WFP will maintain education as the largest component in its portfolio.
- 30. The education component will promote food security and attendance through the provision of nutritious breakfasts and targeted food scholarships. ²⁵ It will also support education priorities of the Government to promote early childhood development and right-age enrolment, reduce drop-out rates and encourage completion of primary education.
- 31. A food scholarship programme will provide high-impact safety nets to children of vulnerable households in food-insecure areas. The CP will use education as an entry point for achieving food security objectives, under the NSPS.
- 32. WFP will continue to improve effectiveness, efficiency and alignment with national systems. It will work with domestic food suppliers and explore introducing locally produced fortified food products to improve children's access to micronutrients.
- 33. Following the Government's scholarship model, the CP will pilot the use of cash in lieu of food scholarships. Findings from evaluations of food- and cash-based modalities will inform government decisions concerning expansion of appropriate types of transfer schemes within the NSPS.
- 34. The education component will be implemented primarily by school authorities. It will complement the Government's Child-Friendly School Policy²⁷ to improve school environments. Where possible, WFP will encourage cooperation with communities and



²⁴ Bundy, D., Burbano, C., Grosh, M., Gelli, A., Jukes, M. and Drake, L. 2009. *Rethinking School Feeding: Social Safety Nets, Child Development and the Education Sector*, Chapter 3. Washington DC, WFP and World Bank.

²⁵ "Food scholarships" are take-home rations.

²⁶ Ministry of Education, Youth and Sport. Education Strategic Plan and Education Sector Support Plan. Phnom Penh.

²⁷ To be implemented with the technical support of UNICEF and NGOs.

NGOs to provide additional inputs such as learning material, teacher training, water and sanitation facilities, school gardens, and education in health, nutrition and hygiene.

- \Rightarrow Component 2 Nutrition
- 35. The National Nutrition Programme is developing intervention models to address undernutrition among mothers and young children with a view to establishing comprehensive nutrition services to be delivered through the health system and at the community level. Rather than implementing a large-scale direct food assistance programme, this CP positions WFP in partnerships to develop sustainable food assistance models for promoting nutrition outcomes and to strengthen the evidence base needed for informing national policy.
- 36. Based on discussions with government counterparts, the United Nations Children's Fund (UNICEF) and the World Health Organization (WHO), WFP will focus on MCHN to help prevent chronic undernutrition during the "1,000 days window of opportunity" from conception to 23 months. Community-based nutrition interventions, including preventive supplementary feeding, will be designed with partners to increase access to micronutrient-rich and energy-dense foods for pregnant and lactating women and children under 2. The nutrition component will also aim to promote positive behavioural change in infant and child feeding and care practices, and to encourage use of health care services, including antenatal and postnatal care.
- 37. WFP will work with partners to develop and evaluate approaches such as vouchers for locally fortified blended foods and locally produced nutritious food. WFP will continue with its food fortification projects, including an ongoing rice fortification pilot.
- 38. For PLHIV, WFP will transition during the CP from providing direct transfers through a food-based impact mitigation programme to increasing government and NGO capacity to provide comprehensive nutritional assessment, education, and counselling support within national care and treatment programmes.
- ⇒ Component 3 Productive assets and livelihood support
- 39. Investments in agricultural productivity are of high priority for both government and development partners. Working at an operational intersection point of many of these investment strategies, WFP is well positioned to link food-insecure households with agricultural production schemes and food supply chain initiatives under a comprehensive asset and livelihood promotion approach. Through the Productive Assets and Livelihood Support (PALS) programme, WFP will connect local agricultural production with food consumption needs through a comprehensive asset and livelihood promotion approach.
- 40. Through PALS, WFP will develop a transfer system using a combination of food-for-assets (FFA) activities for food-insecure households and targeted vulnerable group feeding (VGF) for those people unable to participate in the FFA activities because of physical or social incapacity. Links to other partners' productive schemes (such as life-skills training, micro-credit and savings programmes and homestead food production) will offer opportunities for self-reliance.



²⁸ With the Government and five other United Nations Agencies, WFP will continue its engagement in the three-year MDG Fund "Joint Programme (JP) for Children, Food Security and Nutrition in Cambodia", targeting children under 2 with moderate acute undernutrition through a pilot curative, supplementary feeding programme in two provinces.

41. The FFA interventions will provide off-season labour opportunities for food-insecure households to participate in creating community assets. Through a participatory process, communities will select assets that help generate higher agricultural productivity, increased access to markets and social infrastructure, and improved resilience to climate shocks. Community assets may include tertiary feeder roads, irrigation canals, small dams and dykes, fish ponds and trees.

42. Food for assets and VGF will be managed in collaboration with commune councils and integrated with the Government's Sub-National Democratic Development Programme.²⁹ The lessons learned through PALS will be fed to the NSPS process and are expected to contribute to the development of a sustainable national public works programme.³⁰

Vulnerability Analysis, Rations and Partnerships

43. In addition to providing critical information for WFP's decision-making, VAM will provide information relevant to food security to the Government, United Nations agencies and development partners. VAM will also support the Government's efforts to establish a national food security monitoring system and develop capacity to track changes in food security. VAM will help ensure shared understanding of food security issues and common priorities for action.

³⁰ WFP will retain stand-by capacity for emergency response during shocks in case of a government appeal for such assistance.



²⁹ Through the Commune Development Plans and Commune Investment Plans.

	US\$	CSB++	Sugar	Fortified noodles	Rice	Fish	Oil	Salt	Beans	Total	Total kcal/ day	% kcal from protein	% kcal from fat
Component 1 – Educ	ation										1		
School meals (g/person/day)					115	15	5	3	15	153	555	10.4	15.2
School meals (g/person/day)				90						90	560		
Pre-schools (g/person/day)				65						65	405		
Take-home rations (kg/person/month)					10					10			
Cash scholarships (US\$/person/month)	5									5			
Volunteers (cooks/storekeepers) (kg/person/month)					15					15			
Component 2 – Nutri	ition					•	•		•				
PLHIV/OVC* (kg/ household/month)					25					25			
MCHN (children 6-24 months and pregnant and lactating women) (g/person/day)		200	25				10			235	1 077	13.4	26.7
Component 3 – Prod	uctive	assets	and live	lihood su	port	I		 			<u> </u>		
Excavation/fill/compaction (kg/m³)					3.5					3.5			
Grassing (kg/m²)					0.5					0.5			
Ponds (kg/m³)					4.5					4.5			
Tree planting (kg/tree)					1					1			
FFA Project Committee (for management)					3% of total FFA project								
VGF(kg/household/month)					25					25			

^{*} orphans and other vulnerable children

44. The food items were selected in line with cultural food habits and WFP's guidelines and policies. The value of the cash scholarship reflects the local market value of the take-home ration.



TABLE 3: TOTAL FOOD/CASH AND VOUCHER REQUIREMENTS BY COMPONENT (mt)					
	Component 1 – Education	Component 2 – Nutrition	Component 3 – Productive assets and livelihood support	Total	
CSB++		8 460		8 460	
Sugar		1 058		1 058	
Fortified noodles	1 126			1 126	
Rice	90 476	4 770	20 039	115 285	
Fish	4 435			4 435	
Oil	1 477	423		1 900	
Salt	887			887	
Beans	4 435			4 435	
Cash transfer (US\$)	2 940 000			2 940 000	
TOTAL	102 836	14 711	20 039	137 586	
% of total requirements ³¹	75 (excl. cash transfer)	11	15	100 (excl. cash transfers)	

- 45. WFP will partner with the ministries of education, health, and rural development. WFP will continue co-facilitating the Technical Working Group on Food Security and Nutrition chaired by the Council for Rural and Agricultural Development. WFP will also expand its support to the Government for food security and social protection and in more technical areas such as food fortification.
- 46. As outlined in the UNDAF, WFP will collaborate with other United Nations agencies, developing new areas for operational and technical partnerships. WFP will seek collaboration with UNICEF to provide among other things comprehensive packages for education, health and nutrition, and will work with FAO to provide joint technical and financial support to the Government's Food Security and Nutrition Information System and to seek collaborative opportunities under PALS.
- 47. WFP will work with the Government to jointly formulate hand-over strategies for each intervention. National capacity will remain a crucial factor determining the development of nationally owned food-security solutions. WFP will dedicate more resources to promoting capacity and system development at the national and sub-national levels.

PROGRAMME MANAGEMENT, MONITORING AND EVALUATION

- 48. The Government will be the main counterpart of the CP, at both national and sub-national levels. WFP will support programme management and the resource supply chain, provide technical guidance, determine benchmarks and outcomes for each component, and ensure rigorous M&E.
- 49. Over the course of the CP, WFP will assess and report on the impact of food assistance in line with the corporate results-based management approach. Baseline and end-of-programme surveys for each programme component will be conducted by external



³¹ Food allocated to each component as percentage of total food.

consultants in consultation with the country office and regional bureau. There will be a mid-term evaluation.

- 50. The country office has developed an extensive output monitoring system. Over 8,000 monitoring visits are conducted annually to food distribution sites and beneficiary households for post-distribution spot-checks. It will continue to increase the ability of its staff and partners to demonstrate the effectiveness and efficiency of its assistance.
- 51. To help partners maximize the efficiency of deliveries, WFP will provide technical support and training in programme implementation, resource management and reporting, along with appropriate equipment.
- 52. Three sub-offices will share responsibility for programme implementation and monitoring. In line with the WFP Strategic Results Framework and outcome measurement strategy, a standardized M&E toolkit, with checklists for site visits and monthly reporting forms, has been developed for all programme components.
- 53. Over 75 percent of food requirements will be purchased locally and, whenever possible, from small farmers groups or cooperatives.
- 54. WFP's resource mobilization strategy will focus on building credibility through well-managed, accurately targeted joint monitoring activities with cooperating partners to demonstrate results. WFP will continue to rely on a variety of donors through directed and multilateral funding, and private-sector contributions. Strategies are in place to raise complementary resources from vertical funding sources or special thematic single/pooled donor accounts. On the basis of the UNDAF, WFP will continue to seek opportunities for joint funding.
- 55. As a supporter of WFP, the Government has provided annual contributions of rice with accompanying cash since 2007. WFP will seek renewed and increased financial support from the Government in line with its focus on strong partnership that works towards nationally owned solutions to fight food insecurity.



ANNEX I-A

WFP PROJECT COST BREAKDOWN (US\$)					
	Component 1	Component 2	Component 3	Total	
Food (mt) ¹	102 836	14 711	20 039	137 586	
Food cost	58 045 762	7 429 320	10 075 978	75 551 060	
Cash transfers	2 940 000			2 940 000	
Total food/cash, by component	60 985 762	7 429 320	10 075 978	78 491 060	
External transport				5 981 390	
Landside transport storage and handling (total)	11 761 018				
Landside transport storage and handling (per mt)				85.48	
Other direct operational costs				7 256 920	
Total direct operational costs				103 490 388	
Direct support costs ² 19 789			19 789 195		
Indirect support costs ³ (7.0 percent)				8 629 571	
TOTAL WFP COSTS 131 909 15				131 909 154	

³ The indirect support cost rate may be amended by the Board during the project.



¹ This is a notional food basket for budgeting and approval. The contents may vary.

² Indicative figure for information purposes. The direct support costs allotment is reviewed annually.

ANNEX I-B

DIRECT SUPPORT REQUIREMENTS (US\$)					
Staff and staff-related costs					
International professional staff	6 516 577				
National officers	2 296 723				
General service	3 034 313				
Temporary assistance	1 613 103				
International consultants	865 006				
United Nations volunteers	224 875				
Staff duty travel	2 076 278				
Subtotal	16 626 875				
Recurring expenses					
Rental of facility	413 400				
Utilities	252 500				
Office supplies and other consumables	150 000				
Communications services	347 500				
Equipment repair and maintenance	54 500				
Vehicle running cost and maintenance	1 108 020				
Office set-up and repairs	99 400				
Subtotal	2 425 320				
Equipment and capital costs					
Vehicle leasing	357 000				
Communications equipment	101 000				
Local security costs	279 000				
Subtotal	737 000				
TOTAL DIRECT SUPPORT COSTS	19 789 195				



ſ		AN	NEX II: LOGICAL FRAMEWORK	
ĺ	Results		Performance indicators	Risks, assumptions
	UNDAF Outcome 1			Risks:
	By 2015, more people living in Cambodia benefit from, and participate in, increasingly equitable, green, diversified economic growth	1.5 1.16	Household food consumption score Percentage of breastfed children 6–23 months old receiving appropriate complementary feeding	Unpredictable economic fluctuations Uncertainty of the impact of external shocks such as macroeconomic natural disasters or health shocks on people's income
	UNDAF Outcome 2			Assumptions:
	By 2015, more men, women, children and young people enjoy equitable access to health and education	2.2	Prevalence of underweight (weight for age<-2 SD) children <5 years of age	Early recovery from the economic crisis; economic stability
		2.19	Percentage of adults and children with advanced HIV infection receiving anti-retroviral therapy	Significant progress achieved in developing social protection systems
		2.35	Net enrolment in early childhood education (state and community-based preschools)	Sufficient government and donor resources committed for social protection reform measures
WED	UNDAF Outcome 5 By 2015, more people, especially the poor and vulnerable, benefit from improved social safety net and social security programmes as an integral part of a sustainable national social protection system	5.16 5.7 5.9	Percentage of poor/vulnerable people who benefit from social safety nets, disaggregated by: sex, age, rural/urban and socio-economic characteristics Percentage of government budget allocated to social protection Harmonized inter-agency targeting mechanisms	
Ī	COMPONENT 1: Education			
Ī	Strategic Objective 4: Reduce chronic hunger and under	rnutriti	ion	
	Outcome 1: Increased access to education and human capital development in assisted schools		Attendance rate: number of schooldays in which girls and boys attend classes in assisted schools as % of total number of schooldays et: Attendance rate of 90% met or exceeded for 80% of ted schools	Economic stability Strong government commitment Government and partners able to provide complementary resources Quality of education at community level adequate



	ANNEX II: LOGICAL FRAMEWORK						
Results	Performance indicators	Risks, assumptions					
Outcome 2: Decrease in school drop-out in assisted schools	 Drop-out rate Target: Drop-out rate is decreased by 5% in 80% of assisted schools 						
Outcome 3: Increased right-age enrolment in assisted schools	Net admission rate: number of new grade 1 intakes at age 6 as % of total age-6 population Target: Net admission rate is increased by 5% in 80% of assisted schools						
Outputs 1.1/2.1/3.1: Food and non-food items distributed in sufficient quantity and quality to target women, men, girls and boys under secure conditions	 Number of women, men, girls and boys receiving food and non-food items by category and as % of planned figures Tonnage of food distributed by type as % of planned amount 	Performance and accountability at local level sufficient Adequate capacity to implement at school and community levels					
Outputs 1.2/2.2/3.2: Cash distributed in sufficient quantity to targeted women, men, girls and boys under secure conditions	 Number of women, men, girls and boys receiving cash by category and as % of planned figures Amount of cash distributed as % of planned figures 						
Outputs 1.3/2.3/3.3: School feeding coverage aligned with programme of work	Number of schools assisted by WFP as % of planned number						
Strategic Objective 5: Strengthen the capacities of count	tries to reduce hunger including through hand-over strateg	ies and local purchase					
Outcome 4: Broader national policy frameworks incorporated hunger solutions	 Percentage increase in government's funding for hunger solution tools in national plans of action 	Strong government commitment					
Outcome 5: Delivery models nationally owned with WFP capacity development support	Number of delivery models nationally ownedTarget: 1	Capacity of government to adapt models					
Output 4.1: Capacity and awareness developed through WFP-organized actions/training	 Number of hunger solution tools being funded under national plans of action 	Government budget sufficient					
Output 5.1: Sustainable delivery models developed, tested and evaluated and lessons learned shared at national forums	 Number of sustainable delivery models in place by type Target: 1 	Alternative model is cost effective and sustainable					



_
\leq
<
П
T
~
Ш
\Box
•
_
\sim
0
ュ
_
_
7
$\widetilde{\omega}$

		ANNEX II: LOGICAL FRAMEWORK					
	Results	Performance indicators	Risks, assumptions				
	COMPONENT 2: Nutrition						
	Strategic Objective 4: Reduce chronic hunger and undernutrition						
	Outcome 6: Improved nutritional status of targeted women, girls and boys	 Prevalence of stunting (% height-for-age below -2 Z-scores) among targeted children 6–23 months Target: 10% reduction per year Prevalence of underweight (% weight-for-age below -2 Z-scores) among targeted children 6–23 months Target: 10% reduction per year 	Cooperating partners and technical expertise available to support implementation Availability of complementary assistance (non-food inputs) Pipeline stability Adequate linkages to health care and social				
WFP	Outcome 7: Adequate food consumption over assistance period for targeted households ¹	 Household food consumption score Target: score exceeds threshold of 38.5 for 80% of targeted households Coping strategy index Target: Reliance on negative coping mechanisms decreased for 80% of targeted communities 	services				
	Outputs 6.1/7.1: Food and non-food items distributed in sufficient quantity and quality to target women, men, girls and boys	Number of women, men, girls and boys receiving food and non-food items by category and as % of planned figures	Performance and accountability at local level sufficient Adequate capacity at community level to				
	Outputs 6.2/7.2: Food and non-food items distributed in sufficient quantity and quality to target women, men, girls and boys under secure conditions	Tonnage of food distributed by type as % of planned distribution	implement activities				
	Strategic Objective 5: Strengthen the capacities of countries to reduce hunger including through hand-over strategies and local purchase						
	Outcome 8: Broader national policy frameworks incorporated hunger solutions	 Percentage increase in Government's funding for hunger solution tools in national plans of action 	Strong government commitment				
	Output 8.1: Capacity and awareness developed through WFP-organized actions/training	Number of hunger solution tools being funded under national plans of action	Government budget sufficient				

¹ Corporate outcome indicator for food-based safety net programmes for PLHIV/OVCs; project-specific outcome indicator for MCHN programme.

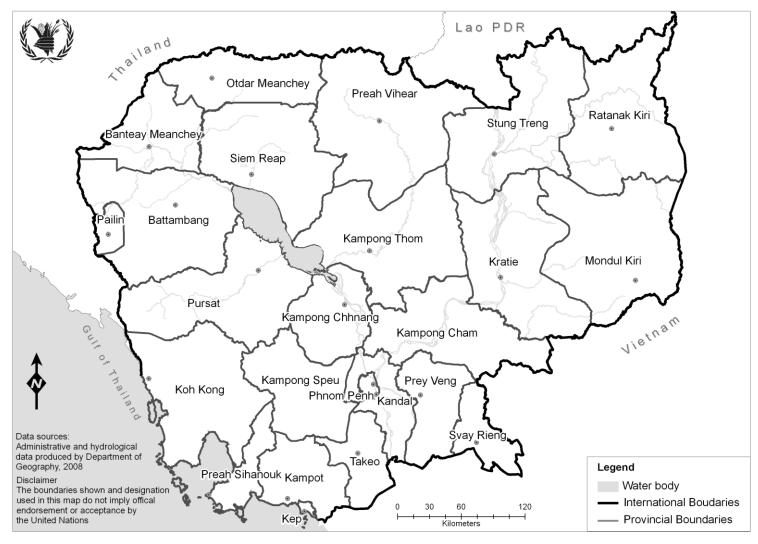
		ANNEX II: LOGICAL FRAMEWORK						
	Results	Performance indicators	Risks, assumptions					
	Outcome 9: Delivery models nationally owned with WFP capacity development support	 Number of delivery models nationally owned Target: 1. 	Capacity of Government to adapt models.					
	Output 9.1: Sustainable delivery models developed, tested and evaluated and lessons learned shared at national forums	 Number of sustainable delivery models in place by type Target: 1 	Alternative model is cost effective and sustainable					
	COMPONENT 3: Productive Assets and Livelihood Supp	port						
	Strategic Objective 2: Prevent acute hunger and invest i	n disaster preparedness and mitigation measures						
WFP	Outcome 10: Hazard risk reduced at community level in targeted communities Outcome 11: Adequate food consumption over assistance period for targeted households at risk of falling into acute hunger	 ➢ Household assets score Target: Risk reduction and disaster mitigation assets increased for 80% of targeted households ➢ Community assets score Target: Risk reduction and disaster mitigation assets increased for 80% of targeted communities ➢ Household food consumption score Target: score exceeds threshold of 38.5 for 80% of targeted households 	Number and severity of disasters Cooperating partners and expertise available to support implementation					
		 Coping strategy index Target: Reliance on negative coping mechanisms decreased for 80% of targeted communities 						
	Outputs 10.1/11.1: Built or restored disaster mitigation assets by targeted communities	 Risk reduction and disaster mitigation assets created or restored by type and unit of measure 	Commitment and ownership by community					
	Outcome 12: Early warning systems, contingency plans, food security monitoring systems in place and enhanced with WFP capacity development support	 Disaster preparedness index Target: Index equal to or greater than 7 	Government commitment to and ownership of hunger information tools					
	Output 12.1: Disaster mitigation measures in place with WFP capacity development support	 Risk reduction and disaster preparedness and mitigation systems in place by type Number of government and counterpart staff members trained in food security monitoring systems 	Human capacity sufficient Adequate support by government agencies					

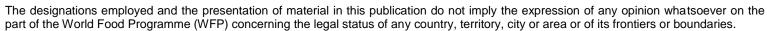


ANNEX II: LOGICAL FRAMEWORK							
Results	Performance indicators	Risks, assumptions					
Strategic Objective 5: Strengthen the capacities of countries to reduce hunger including through hand-over strategies and local purchase							
Outcome 13: Broader national policy frameworks incorporated hunger solutions	 Percentage increase in Government's funding for hunger solution tools in national plans of action 	Strong government commitment					
Output 13.1 : Capacity and awareness developed through WFP-organized actions/training	 Number of hunger solution tools being funded under national plans of action 	Government budget sufficient					
Outcome 14: Delivery models nationally owned with WFP capacity development support	 Number of delivery models nationally owned Target: 1 	Capacity of Government to adapt models					
Output 14.1: Sustainable delivery models developed, tested and evaluated and lessons learned shared at national forums	 Number of sustainable delivery models in place by type Target: 1 	Alternative model is cost effective and sustainable					



MAP OF CAMBODIA







ACRONYMS USED IN THE DOCUMENT

ASEAN Association of Southeast Asian Nations

CCA (United Nations) common country assessment
CDHS Cambodia Demographic and Health Survey

CDRI Cambodia Development Resource Institute

CFSVA comprehensive food security and vulnerability analysis

CP country programme

FAO Food and Agriculture Organization of the United Nations

FFA food for assets
FFW food for work

IPC Integrated Food Security and Humanitarian Phase Classification

JP joint programme

MCHN mother-and-child health and nutrition

MDG Millennium Development Goal

NAPA National Adaptation Programme of Action to Climate Change

NGO non-governmental organization
NNP National Nutrition Programme
NNS National Nutrition Strategy

NSDP National Strategic Development Plan

NSPS National Social Protection Strategy for the Poor and Vulnerable

ODA Official Development Assistance

OVC orphans and other vulnerable children

PALS Productive Assets and Livelihood Support

PLHIV people living with HIV

TB tuberculosis

THR take-home ration

UNDAF United Nations Development Assistance Framework

UNDP United Nations Development Programme

UNICEF United Nations Children's Fund VAM vulnerability analysis and mapping

VGF vulnerable group feeding
WHO World Health Organization

