Cash-Based Transfers

Latest Developments and Emerging Opportunities

20 July 2015



WFP Cash-Based Transfers



Presentation Outline

- I. The Journey
- II. Cash-Based Transfers: WFP's Strategic Approach
- III.Key Priorities and Emerging Opportunities

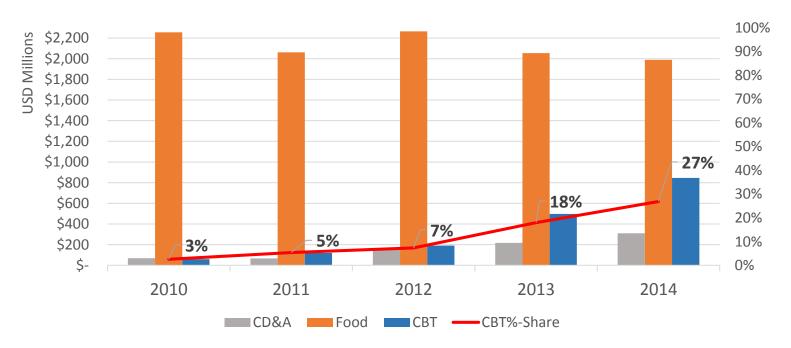


The Journey

WFP's Global Food Assistance Portfolio 2010 - 2014

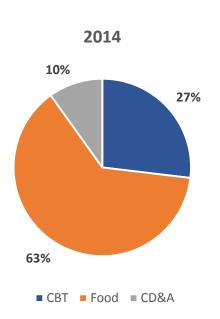


Continuous growth of Cash-Based Transfers



Cash-Based Transfers - 2014





10 Largest Cash-Based Transfer Operations 2014 – Actuals				
	Countries	Project Type	Project Number	Actual Expenditure (million USD)
1	Egypt, Iraq, Jordan, Lebanon, Turkey	EMOP	200433	\$607,195,672
2	Sudan	EMOP	200597	\$32,610,979
3	Kenya	PRRO	200294	\$20,458,651
4	Palestine	EMOP	200298	\$16,786,827
5	Niger	PRRO	200583	\$13,246,056
6	DRC	PRRO	200540	\$10,793,078
7	Palestine	PRRO	200037	\$10,389,540
8	Ethiopia	PRRO	200290	\$10,361,898
9	Iraq	EMOP	200677	\$9,767,488
10	Philippines	EMOP	200631	\$7,231,569



In 2014, has reached 8.9 million people with Cash-Based Transfers

Global Coverage



Scale

- ✓ WFP is the first mover at scale and the single largest humanitarian agent of cash-based transfers.
- ✓ WFP accounts for an estimated 60% of all cash transactions in the entire humanitarian sector.
- In 2015, WFP is planning to use Cash-Based Transfer modalities in 88 projects across 59 countries (as of 14 July 2015)



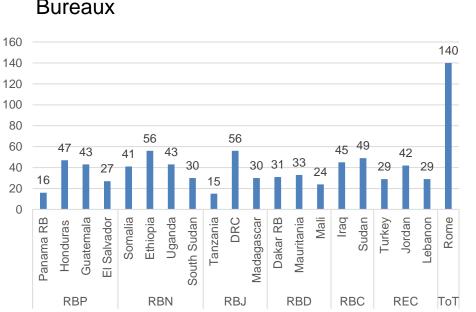


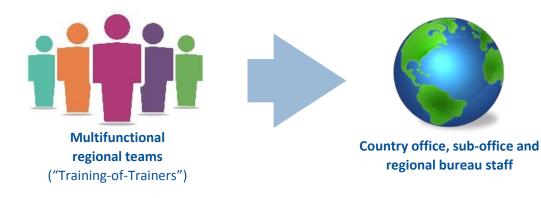
WFP Cash-Based Transfers Field Capacity Building/Partner support



Field Training/Capacity Building:*

- ✓ Team of Trainers in place for all regions (pool of 140 staff)
- √ 19 country offices & regional bureaux already reached
- √ 826 staff already trained globally
- ✓ CBT-Advisors in all WFP Regional Bureaux





Way forward:

- ✓ 2,580 people to be trained by December 2015, including 250 partners
- ✓ Cash-Based Transfers workshops for government partners
- ✓ Knowledge sharing with humanitarian community and donor partners

* Data as of 17 July 2015

WFP Cash-Based Transfers Field Capacity Building/Partner support

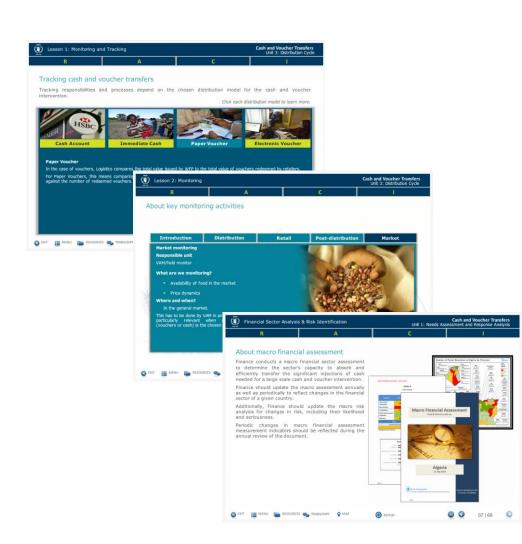


Multifunctional E-learning Course

- ✓ Integral part of the Corporate Multifunctional Training
- ✓ Six Modules (one foundation module + one per function)

As of early July 2015:

- √ 1269 courses completed
- √ 836 staff members from all six regions reached





Cash-Based Transfers: WFP's Strategic Approach

Cash-Based Transfers Opportunities for Food Security and Nutrition





- ✓ Food Security and Nutrition outcomes remain WFP's key objectives.
- ✓ Sometimes, Cash-Based Transfers address beneficiaries' food security needs better than in-kind transfers
- ✓ WFP values beneficiary empowerment with dignity and security
- ✓ WFP uses three transfer modalities to assist food insecure populations: in-kind food, cash, vouchers
- ✓ They can be used individually or in combination and there are no default transfer modality







Cash-Based Transfers Effectiveness



Cash, Food or Vouchers?

Evidence from a Four-Country Experimental Study



Ecuador, Niger, Uganda, Yemen



Impact on dietary diversity?

- Uganda, Yemen: <u>Cash</u> had a relatively larger impact on improving dietary diversity
- > Ecuador: Vouchers had the highest relative impact on improving dietary diversity
- > Niger: <u>In-kind food</u> transfers had the largest relative impact on dietary diversity

Impact on caloric intake?

Ecuador, Yemen: <u>Food</u> had a relatively larger impact in terms of increasing quantity of calories available for consumption at the household level

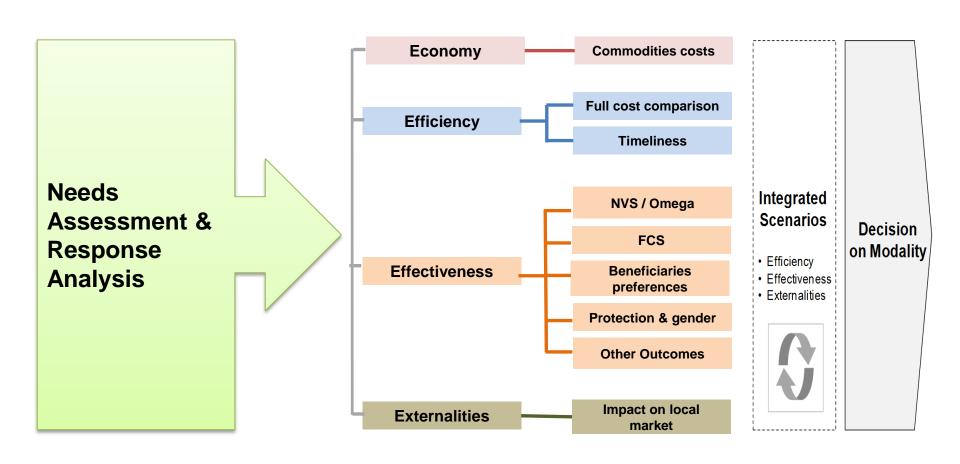
Conclusion?

- There is no one "right" transfer modality
- Relative effectiveness depends heavily on contextual factors such as the severity of food insecurity and the functioning of food markets

Transfer Modality - Decision Tree

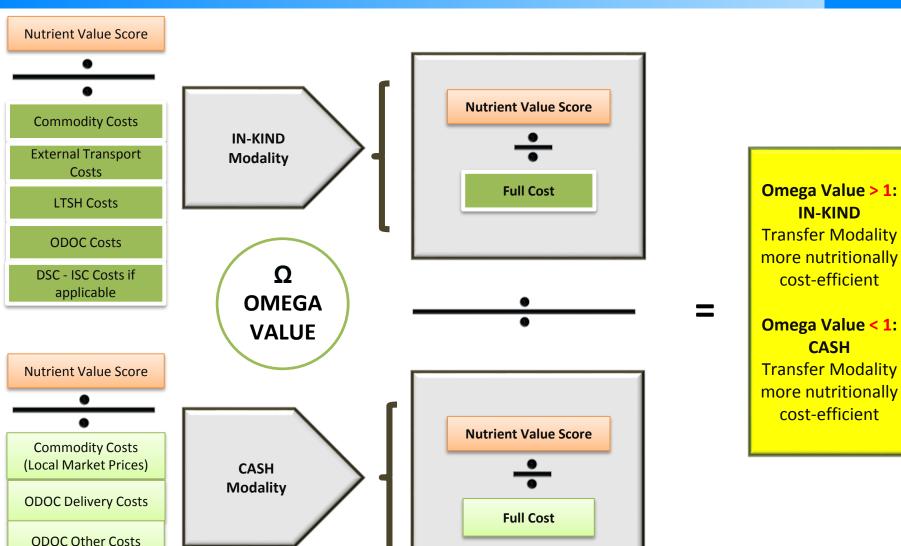


Integrated 4E Scenarios



Comparative Decision-Making Process The Omega Tool





DSC – ISC Costs if applicable

Utility Maximization



Agility

- Evolving contexts require WFP transfer modalities to be flexible
- ✓ WFP has enormous and diverse delivery capabilities
- ✓ WFP can maximize assistance utility to affected populations by switching between transfer modalities or adopting the best combination



Example:

Switching from cash-based to in-kind transfer modalities when local food price increased during the agricultural lean season.

- Niger (Birnin Gaoure) Cash-Transfers
- Sudan (North Darfur) Voucher-Transfers



Key Priorities and Emerging Opportunities



Beyond improving Food Security and Nutrition, Cash-Based Transfers can:

✓ Strengthen local markets → "Multiplier Effects"



E.g.: **US\$1** spent, generates additional benefits worth **US\$1.50** to the Lebanese economy

- ✓ Build, support and leverage national social safety nets
- ✓ Foster small farmer productivity
- ✓ Improve the **financial inclusion** for the world's poorest

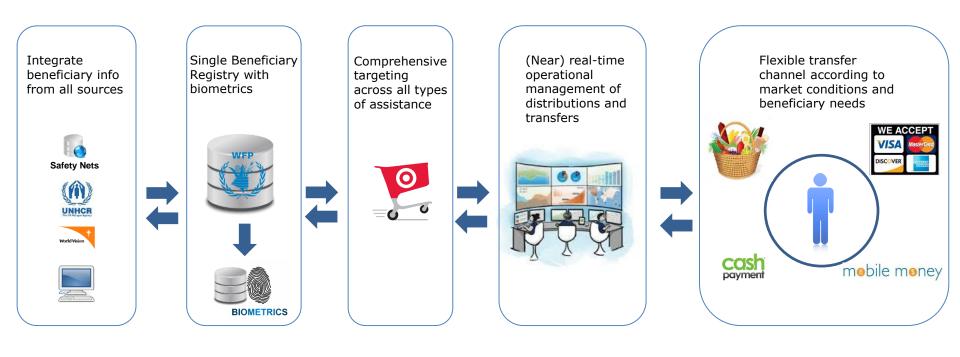
WFP leverages value beyond 'just' the delivery of Cash-Based Transfers:

- ✓ Establishment of partnerships, capabilities, and systems
- ✓ Common Delivery Platform
- √ Value Optimization





Digital Support for Cash Based Transfers





Build, Support and Leverage National Social Safety Nets

Case Study: Emergency Response to Typhoon Haiyan

- ✓ Integration of cash and in-kind response
- ✓ Close collaboration with the Government of the Philippines and the Department of Social Welfare and Development (DSWD)
- ✓ **Leveraging** DSWD's '4Ps' social safety net platform infrastructure minimal set up costs and rapid deployment
- ✓ Partnerships with NGOs to reach vulnerable non-4Ps households





In 2014, WFP transferred cash to more than 500,000 people by leveraging DSWD's '4Ps' social safety net platform



Cash-Based Transfers Opportunities for Common Delivery



Operational Common Delivery Platform

- Multi-sectorial assistance via a common delivery transfer mechanism
- ✓ Traceability
- ✓ Reduced transaction costs
- ✓ Accommodation of **different transfer modalities** and different levels of conditionalities:
 - Cash withdrawal function (in ATM/bank branches)
 - Vouchers through points of sales (POS)
 - Vouchers tied to merchant categories (groceries, pharmacies...)
- ✓ Currently operational in Palestine, Jordan, and Lebanon.
- ✓ Partners: UNRWA, HelpAge Oxfam GB, UNICEF, NGO
 Consortium (Save the Children, ACTED, CARE, IRC, Solidarité
 international, World Vision) and the Government of Lebanon







WFP and partners add value beyond providing a 'simple cash-delivery platform'!

Q&A Session

World Food Programme

Learn more:

http://www.wfp.org/cash-and-vouchers

http://go.wfp.org/web/cash-and-vouchers/home



ANNEX

World Food Programme

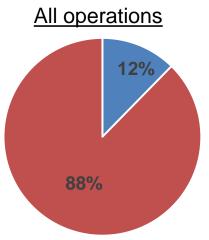


Cash-Based Transfers Analysis by Modality

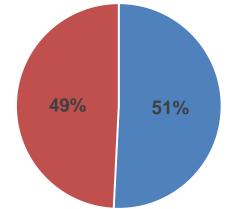


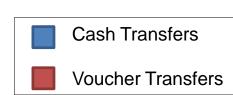
2014 - Actuals

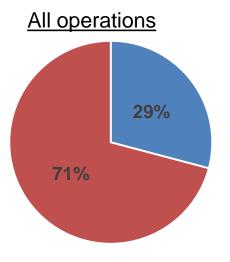
2015 – Planned (as of 17 July)

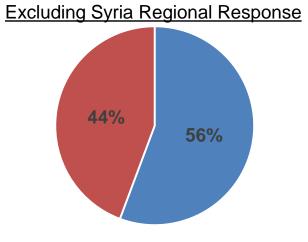






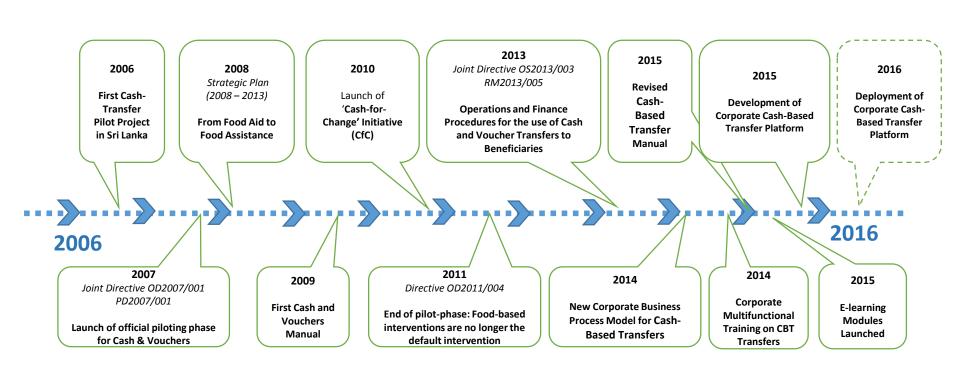






Cash-Based Transfers: Milestones (2006 - 2016)





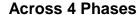
Cash-Based Transfers are a Critical Corporate Initiative

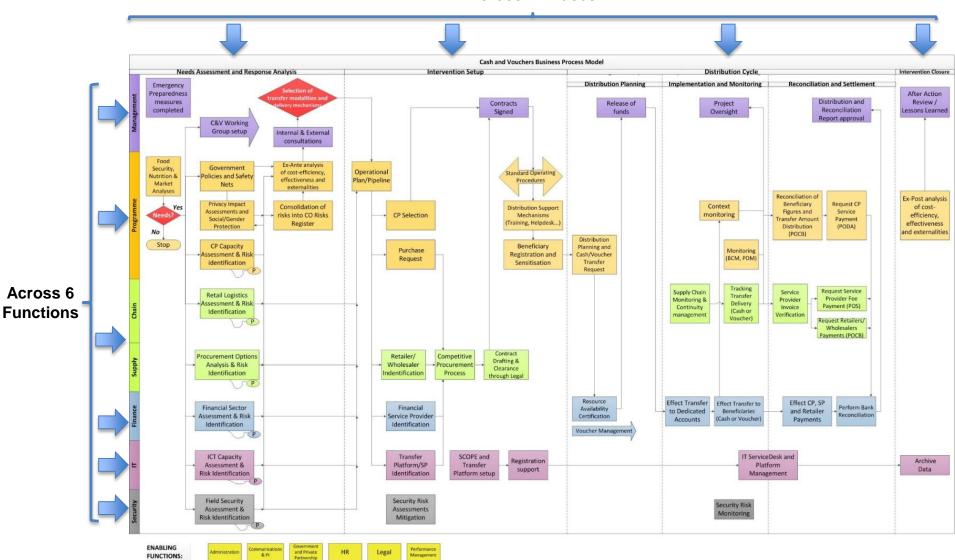
USD 8.9 million from PSA Equalization Account for 2015/2016

WFP Business Process Model Defining roles and responsibilities

Preparedness





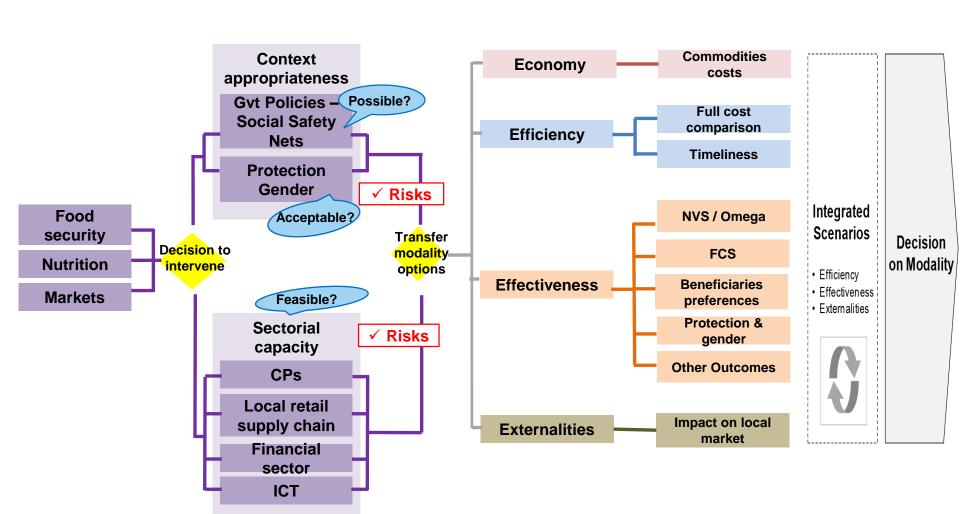


Transfer Modality - Decision Tree



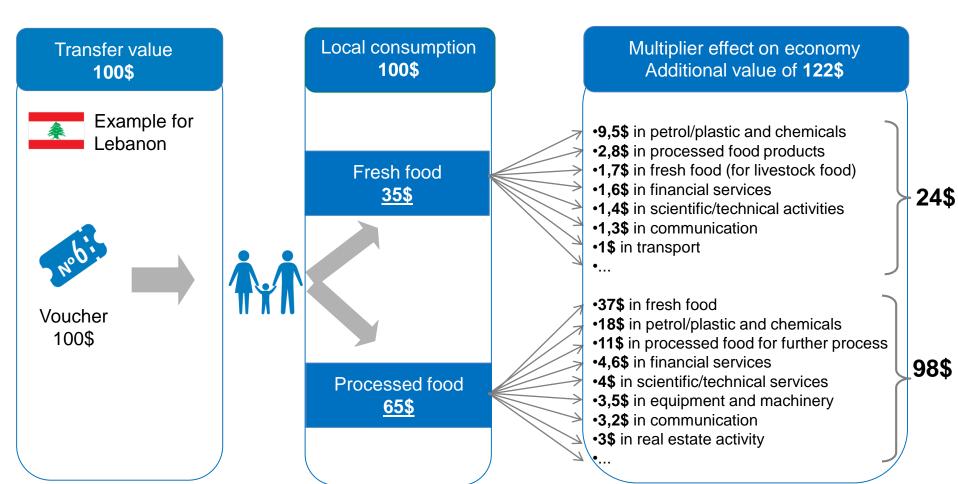
From Needs Assessment to ...

... Integrated 4E Scenarios





Strengthening Local Markets: Multiplier Effects



Source:

WFP Lebanon economic impact study (2014)

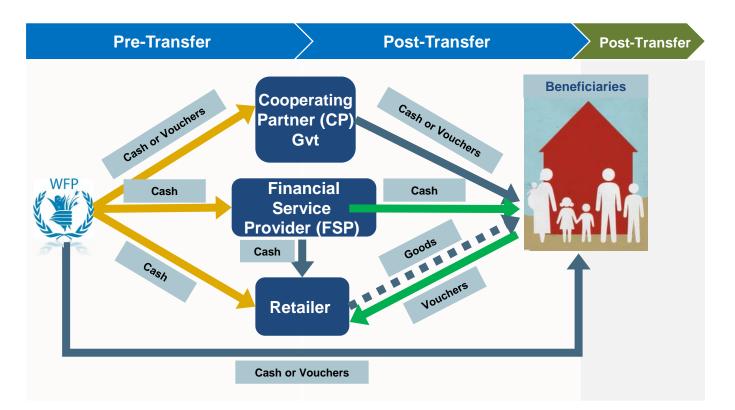
100\$ given by WFP means **100+122** = **222\$** for the economy

Internal Challenges More Actors/Choices



More actors:

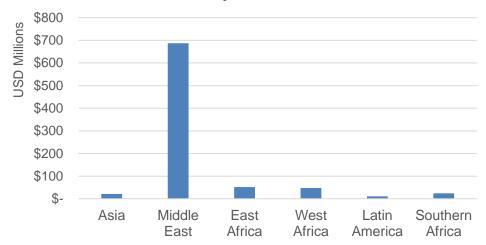
- ✓ partnerships goes far beyond in-kind food project (Service providers)
 and modality choices needs to be done
- ✓ in the supply chain requiring hybrid profiles/re-profiling from WFP and Partners



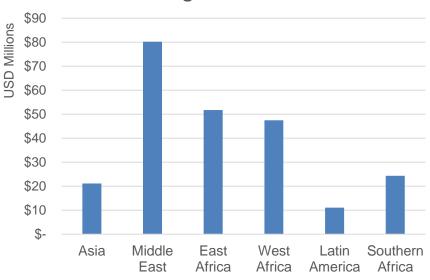
Regional Comparison - Cash Based Transfers with/without Syria Reg.EMOP







2014 Actual Expenditure (USD) Excluding EMOP 200433



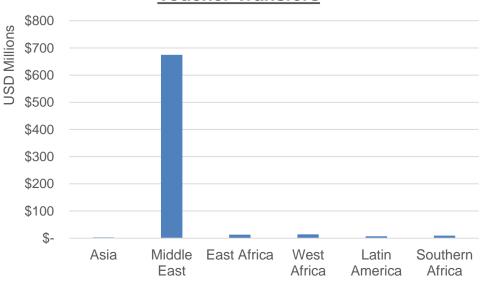
Regional Comparison Cash / Vouchers Transfers







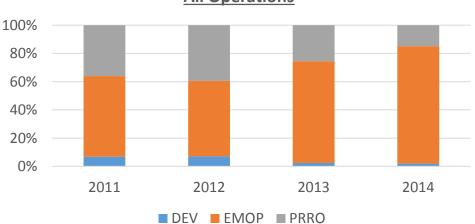
Actual Expenditure (USD) <u>Voucher Transfers</u>



Cash-Based Transfers by Programme Category with and without Syria Reg. EMOP







Actual C&V Expenditure (USD) by Programme Category Excluding EMOP 200433

