
World Food Programme Emergency Preparedness and Support Response Division (OSE)

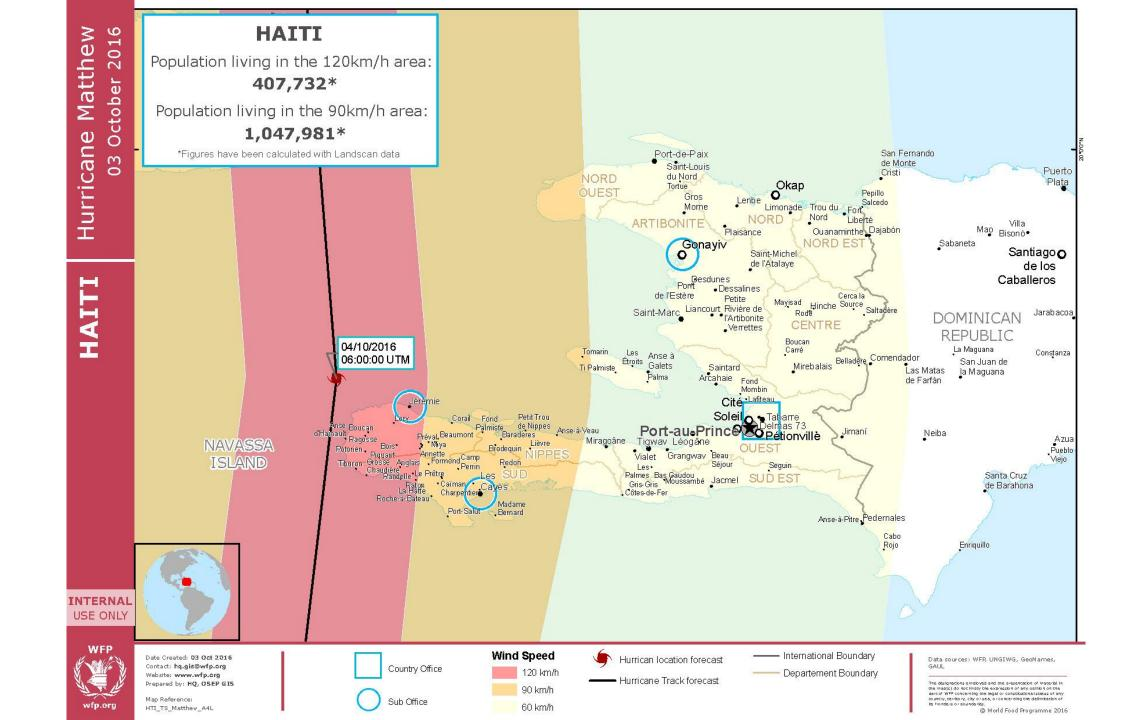
16 January 2017



Hurricane Matthew









Right People Right Place Right Time



Practice

Deployment

FASTER simulation

Emergency Response Roster





Country Name Options Matrix

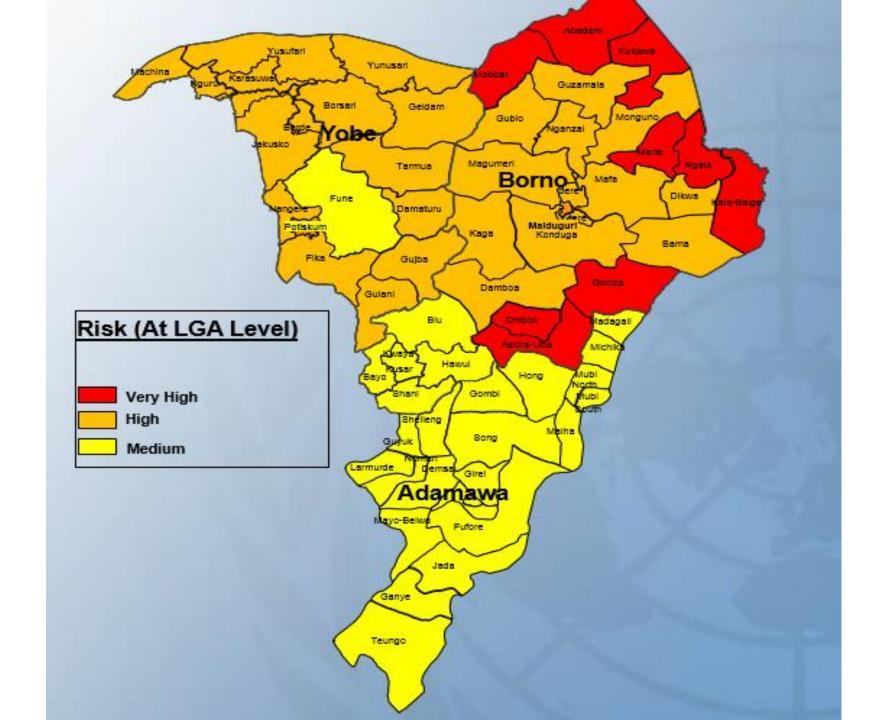
INTERNAL USE ONLY

DD/Month/Year

Emergency Response levels are based on analysis of the following criteria: Scale, Complexity, Urgency, Capacity, and Reputational Risk.

	SCALE	COMPLEXITY	URGENCY	CAPACITY	REPUTATIONAL RISK
PROS (Maintain L-3)					
CONS (Deactivation)					
Recommendation					





CONTEXTUAL RISKS:

Insecurity affecting beneficiaries, staff and operations

Insufficient funding sustained over time affects WFP's ability to meet needs

PROGRAMMATIC RISKS:

Food distributions interrupted /incomplete for an already extremely vulnerable population

Hand-to-mouth supply chain

Unhampered access to vulnerable groups

Drawbacks in expanding CBT response in urban settings

INSTITUTIONAL RISKS:

Potential gaps as internal control systems are being established leading to possible loss of control of food or assets Preparedness policy

Corporate alert system

Decentralization of FASTER

Cross-functional Cash Based Transfer preparedness